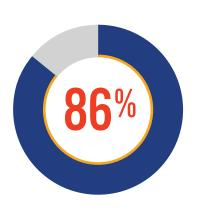
CAMBRIDGE BENCHMARKING REPORT





REACH IN CAMBRIDGE

Compliance rate based on number of buildings reporting in **2017**





MEDIAN SITE ENERGY USE INTENSITY

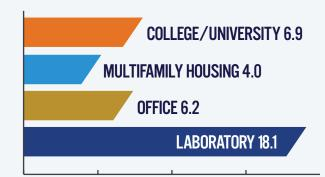
Energy use intensity is the ratio of annual energy use to square feet within a property. It reflects the overall efficiency performance of each property type.





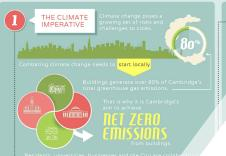
GHG INTENSITY (KGCO₂E/FT²)

GHG intensity demonstrates the per square foot impact of a property type on emissions of CO_2 equivalent greenhouse gases.











CAMBRIDGE NET ZERO ACTION PLAN

Cambridge is working to achieve **carbon neutrality by 2050** through energy efficiency improvements, renewable energy production, and carbon offsets or credits