



# Working Group # 11

Thursday, May 6 2021

#### Welcome and Overview

# Today's Agenda

- Welcome and Overview
- Project Status and Schedule
- Corridor Design Feedback Recap | Key Themes
- Tubman Square Design
- Carl Barron Plaza Design
- Working Group Discussion
- Public Comment
- Next Steps

5 minutes

5 minutes

10 minutes

15 minutes

30 minutes

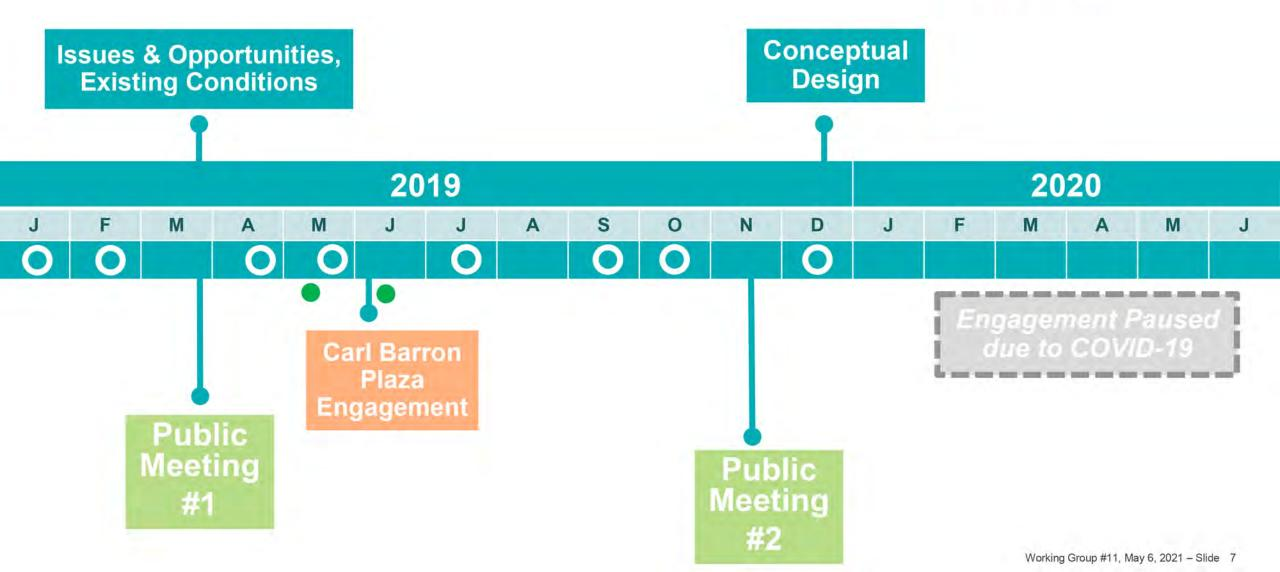
15 minutes

10 minutes

5 minutes

# **Updated Expected Timeline**





#### **Working Group Expected Timeline Public Walks Today** 25% Construction 100% Design Design Bids 2020 2021 S 0 N N M A M S 0 D F A D Construction Gas main construction (Eversource) to end August 2021 (City) 2021-2023 **Public Public Public** Meeting Meeting Meeting #3 #4 (tent) #5

# **Upcoming Meetings**

- Public Meeting #4: June (tentative)
  - Conceptual Design Plans for Carl Barron Plaza
  - Conceptual Tubman Square Design Update
- Public Meeting #5: September
  - Review of Final Corridor and Carl Barron Plaza Design

# Goals for Today's Meeting

- 1. Review key themes from virtual open house
- 2. Provide update on corridor design refinements
- 3. Review Tubman Square final design
- 4. Present and discuss proposed design concepts for Carl Barron Plaza

# Corridor Design Recap

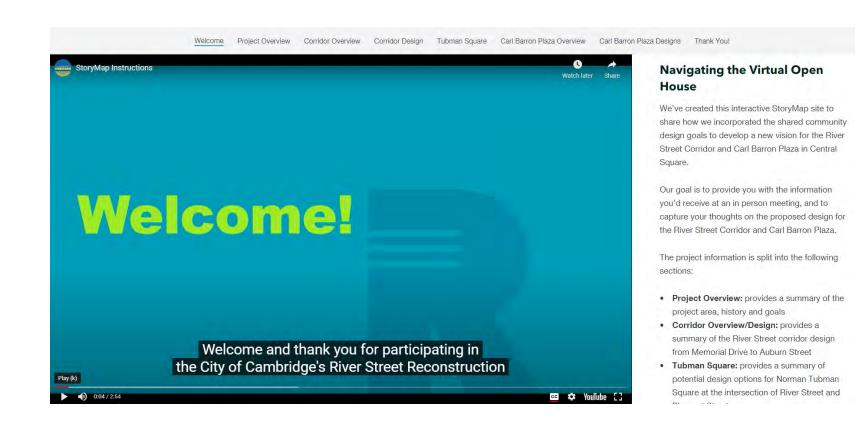
### Virtual Open House

1,000+

**Total Page views** 

~100

**Total Comments** 



#### Virtual Open House

Support for...

Separated Bike Lane

**Improved Bus Stops** 

**Creative Design** 

New Traffic Signals

New Crosswalks and Raised Crossings

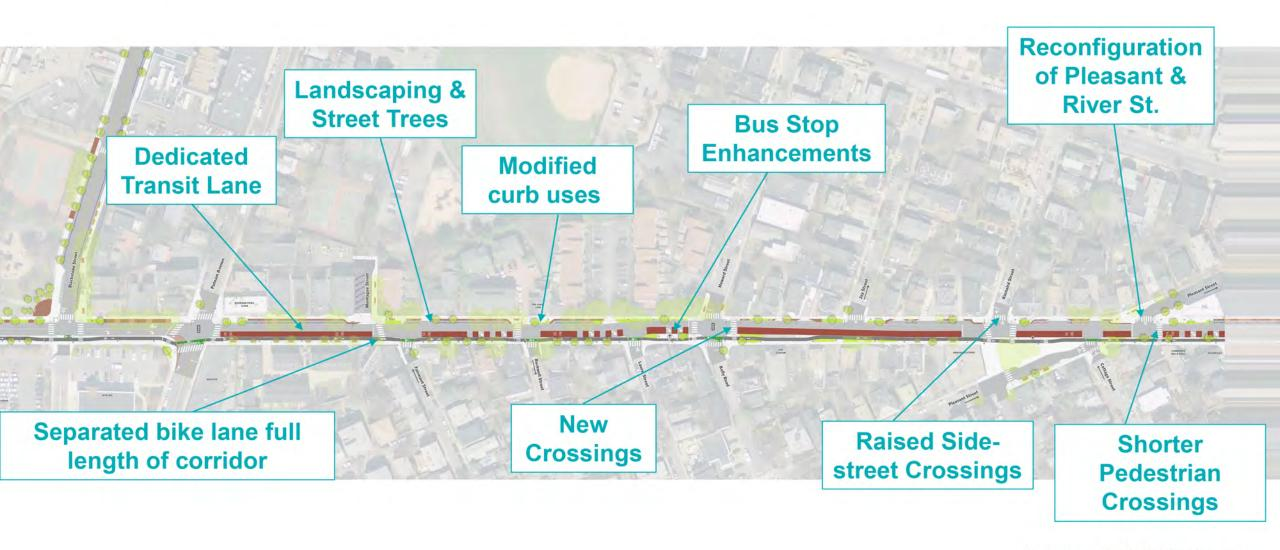
Dedicated Bus Lane

Walkway through Tubman Square

**Shorter Crossings** 

Landscaping

#### **Key Themes & Locations**

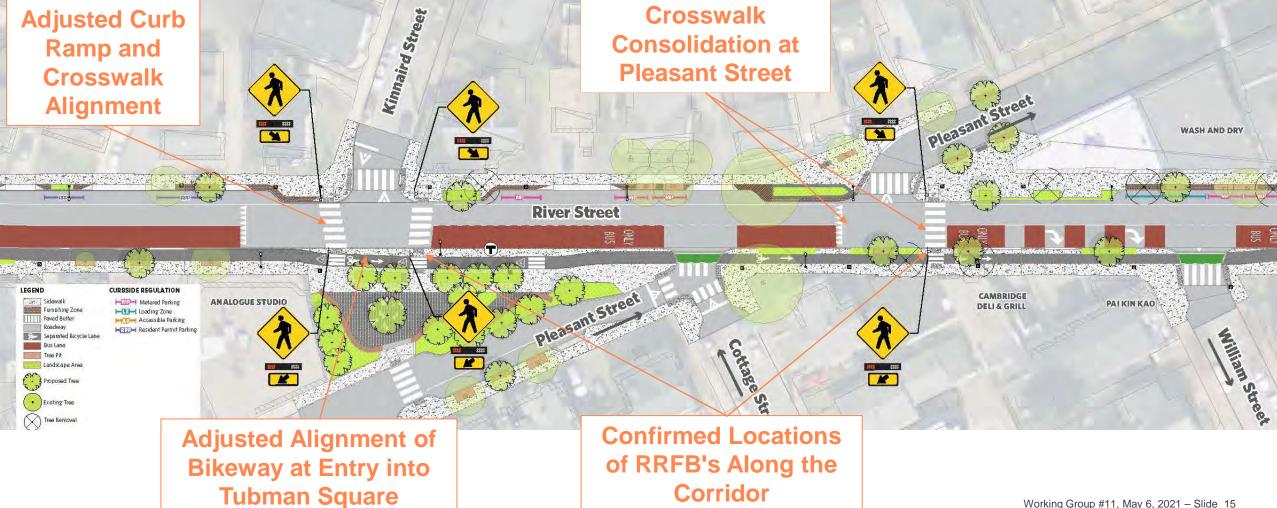


# **Corridor Refinements** Near Tubman Square

Rectangular Rapid-**Flashing** Beacon (RRFB)

Working Group #11, May 6, 2021 - Slide 15





# Tubman Square Design

### **Tubman Square Design Guidance**

#### **Design Guidance**

- Safe, separated bike lane
- Incorporate feature to unify elongated plaza
- Maximize planted area for enclosure/comfort
- Locate Ritsuko
   Taho art element
   and incorporate
   cherry trees
- Incorporate sculptural/playful elements



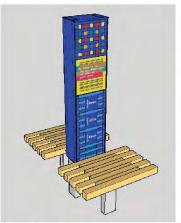
A sculptural bench with under lighting can serve to unify the elongated space while adding visual interest



A sculptural bench with under lighting can serve to unify the elongated space while adding visual interest



Sculptural/playful objects can captivate childen while also serving as additional seating elements



Ritsuko Taho art element



Lieut, Norman M Tubman monument

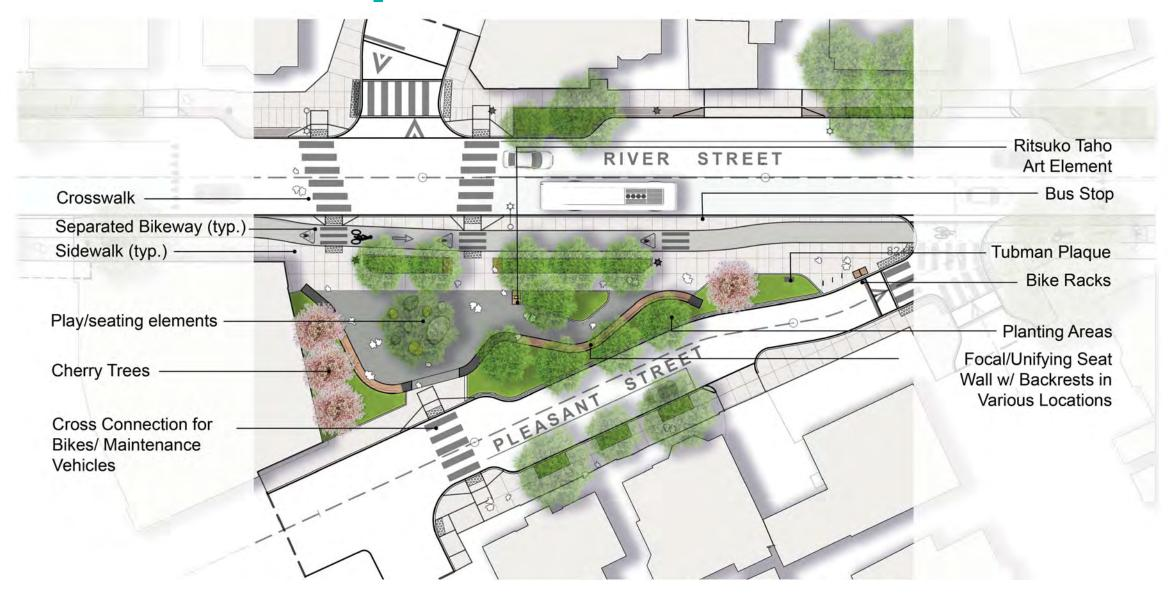


A sculptural bench with under lighting can serve to unify the elongated space while adding visual interest



Sculptural/playful objects can captivate childen while also serving as additional seating elements

# **Tubman Square Elements**















# Questions?

# Carl Barron Plaza Design

### **Shared Design Goals Review**

**Inclusive** Attract a wide range of users while preserving usability for the existing regulars

**Activated** Create a vibrant space through everyday activities and special programming

Safe Create a feeling of safety for everyone

**Flexible** Allow for a wide range of uses and activities that can evolve over time

**Attractive** Improve the perception of the space

Comfortable Provide seating, lighting and amenities that promote short- and long-term lingering

Multimodal Ensure pedestrian and bicyclist flow, and coordinate with transit users' needs

Functional Provide materials and amenities that are functional and easily maintained

All-Season Provide comfortable year-round use and reduce microclimate influence

# Design Givens for all Options

- **Direct pedestrian routes** through and around plaza (8'-0" min.)
- Maximize tree plantings and green space
- Provide flexible plaza areas for a variety of activities
- Transit Shelters at all (3) transit stop areas
- MBTA Operators' Booth with visibility to all three bus stops and layover area
- Bus boarding areas (8'-0" min. clear zone)
- Separated bicycle facility (6'-6" min.)
- Relocated Carl Barron Memorial within the plaza



### **Urban Design Guidance**

Developed Through Meetings with City's Internal Urban Design Team, Central Sq. BID & Stakeholders Over the Past Six Months:

- Establish Carl Barron as a Focal Point
- Be Bold, Creative, Playful and Whimsical
- Provide enough height to be visible from a distance, but also a pedestrian scale
- Use repetition to strengthen the visual unity of the plaza
- Build in capacity for placemaking, functionality and programming where possible
- Apply lighting effects and color to enhance vibrancy



#### Site Analysis & Constraints

#### Underground Utilities/Subway

- Major public and private utilities
- Shallow utilities (electric, comms)
- Sewer lines
- Red Line Subway Mass Ave.
- Sanitary and drainage Lines
- Eight (8) Existing Trees
- Relocate/Re-envision Art
- Solar Orientation
  - Green St. edge: Sunny
  - Mass Ave: Shady



#### **Precedents**





Repetitive, sculptural lighting and under lighting can serve as a ribbon of continuity throughout the space. Platform seating offers placemaking/performance opportunities.



Incorporating wood on metal or stone adds warmth and is a durable solution to longevity





Sculptural structure/installation could serve as a focal feature, unifying the Plaza. Ideally the forms are visually connected to the MBTA bus shelters.





Sculptural seating, in addition to flexible seating, will activate the space and make it more inviting.









Provide spatial definition and shaded gathering opportuties with a pergola structure.

#### Circulation



# **Two Refined Options**



**Option A: Sculptural Ribbon** 



**Option A: Sculptural Ribbon** 



**Option B: Complementary Structures** 



**Option B: Complementary Structures** 







Simple bus shelters frame the gateway.







#### Option A: Sculptural Ribbon





#### Option A: Sculptural Ribbon
























#### **Two Refined Options**

#### **Design Opportunities**

- Introduce a robust tree canopy
- Incorporate repetitive lighting and/or sculptural elements to unify the design
- A richly textured ground plain will enhance plaza unification
- A combination of fixed and flexible furnishings for seating options and event programming
- Simple, elegantly designed bus shelters will complement the overall plaza design



**Option A: Sculptural Ribbon** 



**Option B: Complementary Structures** 

# Working Group Discussion

#### **Check in Questions**

- How do these design options reflect the character of Central Square?
- What do you think of when you see these designs?
- Do these designs unify and connect both ends of plaza?
- Do these designs build in capacity for placemaking and programming?
- Do these designs meet the needs of plaza users?



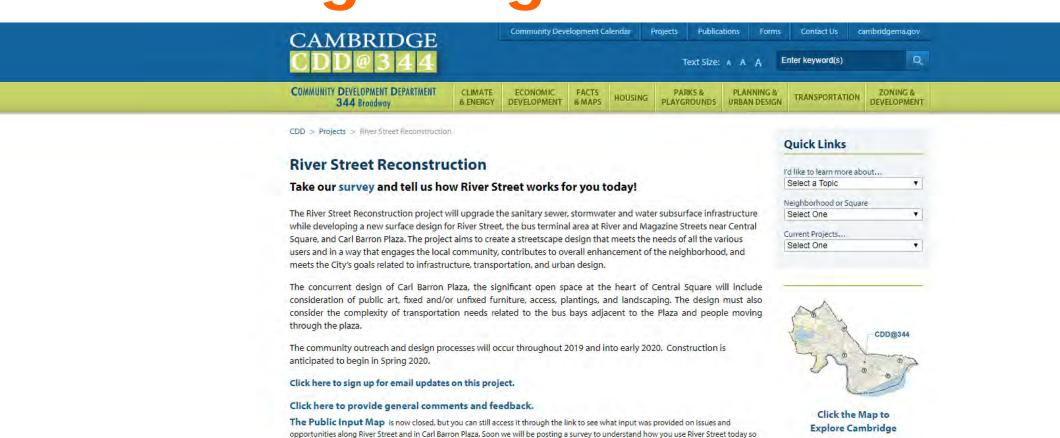
#### **Public Comment**

# **Next Steps**

#### **Upcoming Meetings**

- Public Meeting #4: June (tentative)
  - Conceptual Design Plans for Carl Barron Plaza
  - Conceptual Tubman Square Design Update
- Public Meeting #5: September
  - Review of Final Corridor and Carl Barron Plaza Design

# Cambridgema.gov/RiverStreet



The Latest Schedule Description Community Process Documents Carl Barron Plaza

Contact

that we can use that input in the design and also compare to a similar survey after the construction is complete.



A 5-STAR Community and National Leader in Sustainability

#### THANK YOU!

riverstreet@cambridgema.gov