	Architectural Draw	ing List	
Sheet Number	Sheet Name	Sheet Issue Date	Current Revision Date
AV-100	Site Plan	03/15/18	
0-Cover S	Sheet		
A-000	Cover Sheet	01/23/18	
2-Archited	cture		
A-021	Architectural Site Plan & FAR Calculations	01/23/18	
A-100	Floor Plans	01/23/18	
A-300	Elevations	01/23/18	
A-301	Perspectives	01/23/18	
AD-101	Demolition Plans	01/23/18	
AEX-101	Existing Plans	01/23/18	
AEX-102	Existing Elevations & Section	01/23/18	





PROJECT: 2 CHETWYND RD. (REAR UNIT)

PROJECT ADDRESS: 2 CHETWYND ROAD CAMBRIDGE, MASSACHUSETTS

ARCHITECT KHALSA DESIGN INC. ADDRESS: 17 IVALOO STREET, SUITE 400 SOMERVILLE, MA 02143

<u>CLIENT</u> MAHMOOD FIROUZBAKHT ADDRESS:

<u>CIVIL</u> DESIGN CONSULTANTS, INC. ADDRESS: 265 MEDFORD ST. SOMERVILLE, MA 02143 TELEPHONE: (617) 776-3350

STRUCTURAL LEON A. BOMBARDIER, PE ADDRESS: 131 LINCOLN ST. ABINGTON, MA 02351

SD SET 9-29-2018 PROJECT ADDRESS 2 Chetwynd Rd. Cambridge, MA

2 CHETWYND

RD.

CLIENT

PROJECT NAME

Mahmood Firouzbakht

ARCHITECT



17 IVALOO STREET SUITE 400 SOMERVILLE, MA 02143 TELEPHONE: 617-591-8682 FAX: 617-591-2086

CONSULTANTS:

COPYRIGHT KDI © 2015 THESE DRAWINGS ARE NOW AND DO REMAIN THE SOLE PROPERTY OF KHALSA

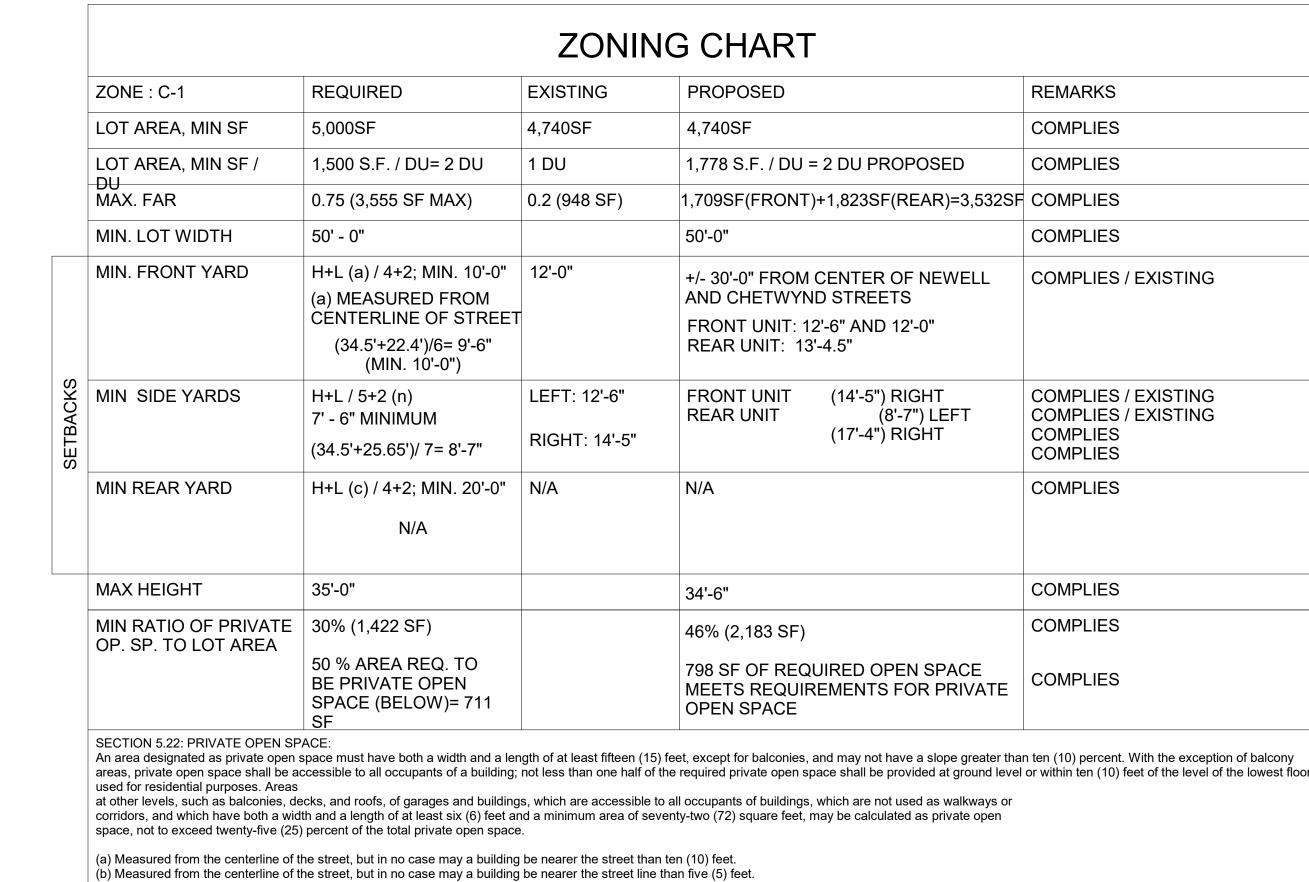


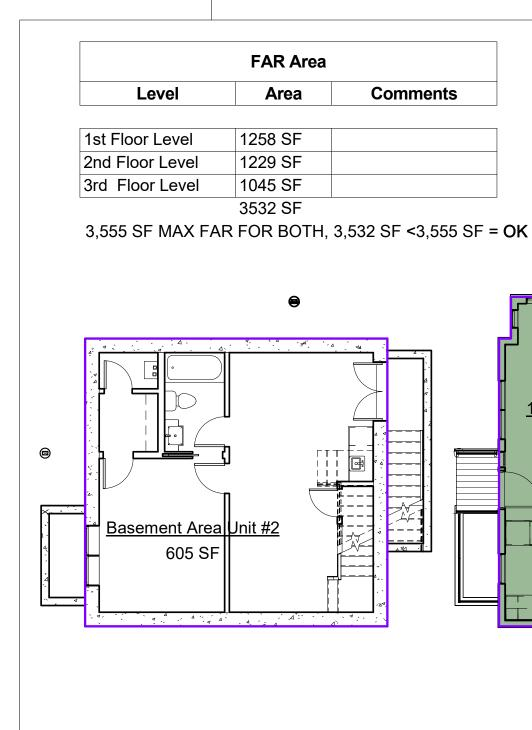
Project n	umber	17142
Date		9-29-2018
Drawn by	/	NB
Checked	by	JSK
Scale		1" = 80'-0"
REVISI	ONS	
No.	Description	Date
II.		

Cover Sheet

A-000 2 CHETWYND RD.







3 0 Basement Level 1/8" = 1'-0"

OPEN SPACE

OPEN SPACE W/O MIN. 15'X15'

8' - 7" (H+L)/7=(34:5;+25:65;)/7=8'-

5' - 0"

89.8

8' - 6"

17' - 4"

14' - 4 1/2"

TOTAL OPEN SPACE

25.18'

PRIVATE OPEN SPACE W/ MIN. 15'X15'

798 SF

1,385 SF

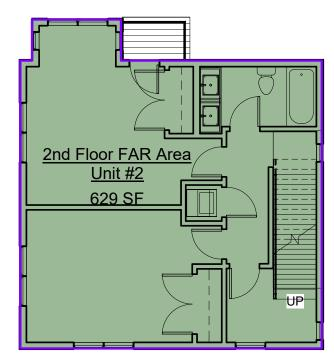
2,183 SF

MIN. DISTANCE BETWEEN BUILDINGS 5.13 SUM OF HEIGHTS/ 6' OR 10'-0" MIN.

WHICHEVER IS GREATER. (H1+H2)/6=(34.5'+34.5')/6=11'-6" 11.6' MÍN. REQUIRED BETWEEN

LOT (20A) AREA: +/- 4,740 SF

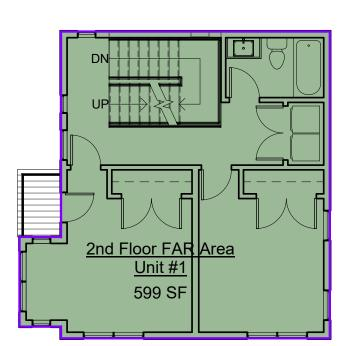




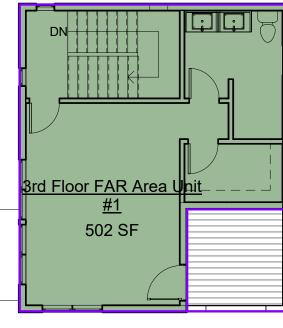


UP TO THE RESERVE TO	DN UP
sement Area Unit #1	
573 SF	1st Floor FAR Area Unit #1 608 SF
9,- ", " 3	

4 1st Floor Level 1/8" = 1'-0"



5 2nd Floor Level 1/8" = 1'-0"




6 3rd Floor Level 1/8" = 1'-0"

REVISIONS

Architectural Site Plan & FAR Calculations

A-021 2 CHETWYND RD



PROPOSED

3 STORY

BUILDING

CONCRETE

PROPOSED 3 STORY

BUILDING

LIGHTWELL

OPEN SPACE W/O MIN. 15'X15'

LEGEND

PROPOSED BUILDING AREA

OPEN SPACE W/O MIN. 15'X15'

REQUIRED YARD SETBACK

PRIVATE OPEN SPACE

W/ MIN. 15'X15'

 $\mathbf{\Pi}$

WIDE)

PROPOSED

NEW CURB-CUT

798 SF

EDGE OF

EXISTING

HOUSE

EXISTING BUILDING TO BE DEMOLISHED

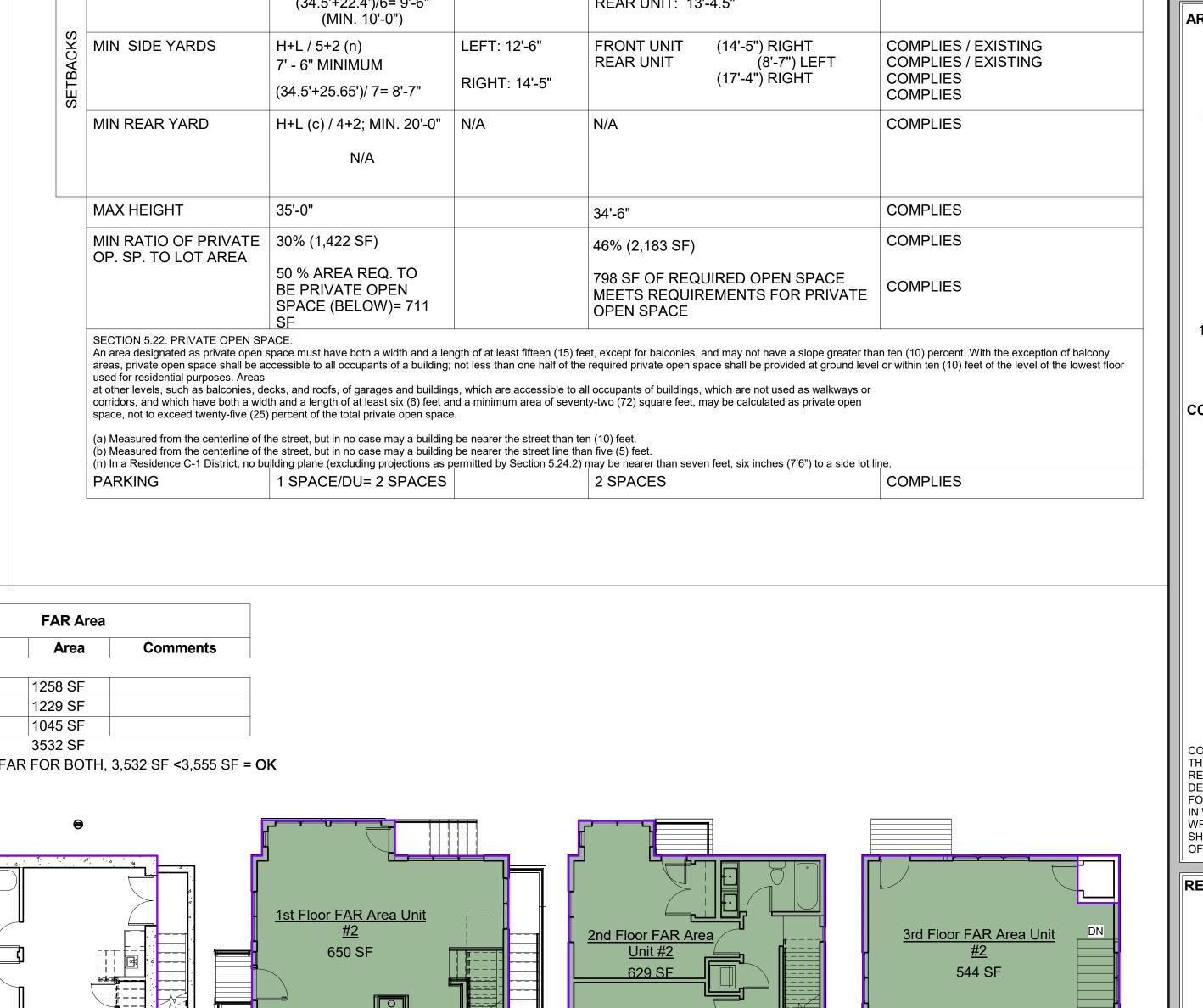
PRIVATE OPEN SPACE W/ MIN. 15'X15'

5.24.2 Projecting eaves, chimneys, bay windows, balconies, open fire escapes and like projections which do not project more than three and one half (3 1/2) feet and which

are part of a building not more than thirty-five (35) feet in height, and unenclosed steps, unroofed porches and the like which do not project more than ten (10) feet beyond the

line of the foundation wall and which are not over four (4) feet above the average level

of the adjoining ground, may extend beyond the minimum yard regulations otherwise 37.00 poyided for the district in which the structure is built.



Cambridge, MA

ARCHITECT

CLIENT

PROJECT NAME

PROJECT ADDRESS

2 CHETWYND

2 Chetwynd Rd.



17 IVALOO STREET SUITE 400 SOMERVILLE, MA 02143 TELEPHONE: 617-591-8682 FAX:

CONSULTANTS:

COPYRIGHT KDI © 2015 THESE DRAWINGS ARE NOW AND DO REMAIN THE SOLE PROPERTY OF KHALSA DESIGN INC. USE OF THESE PLANS OR ANY SHALL RESULT IN THE FULLEST EXTENT

REGISTRATION

Project number

Drawn by

Checked by



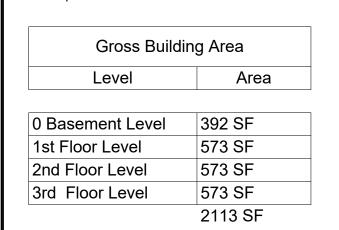
GENERAL FLOOR PLAN NOTES

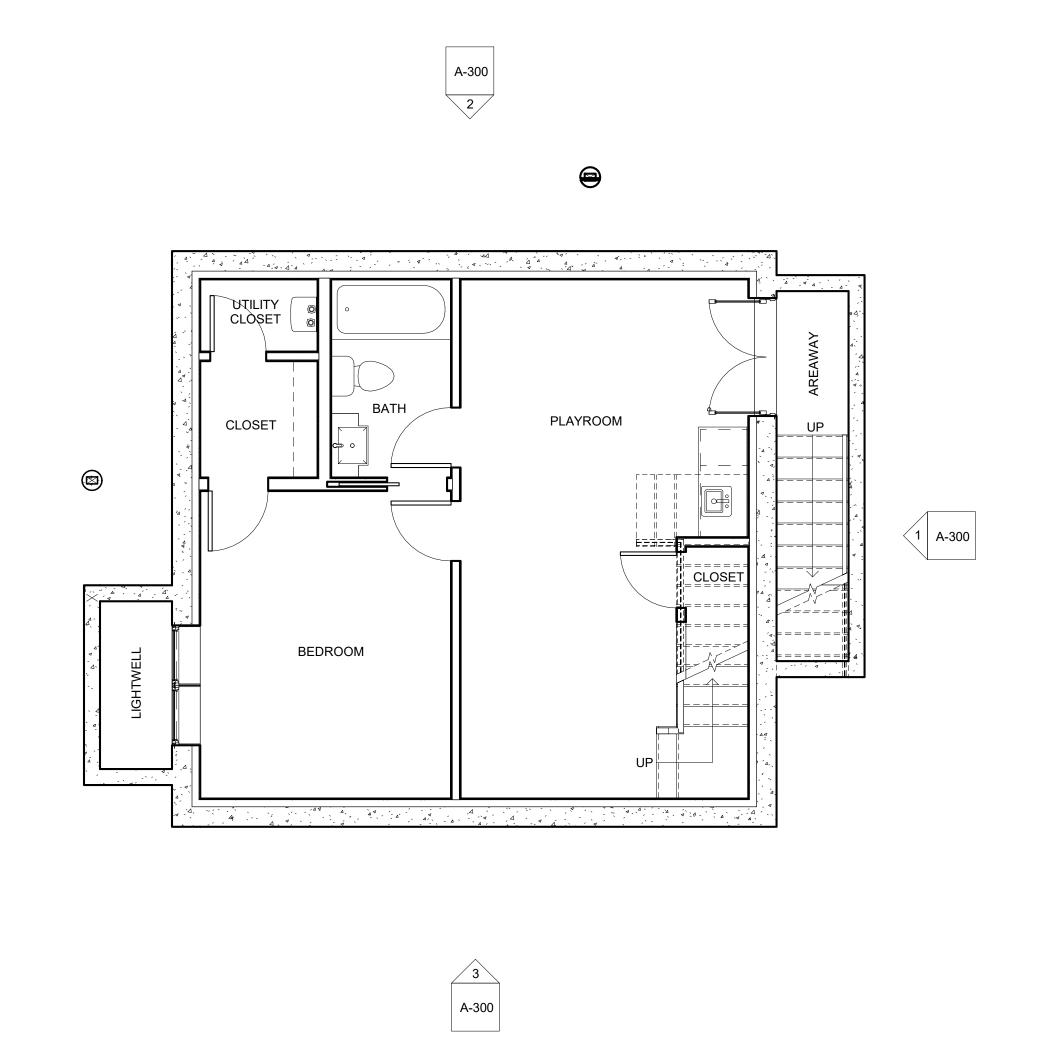
- 1. ALL SMOKE ALARMS TO BE INTERCONNECTED AND HARD WIRED. SEE FLOOR PLANS FOR LOCATIONS.
- 2. FINAL KITCHEN LAYOUT TO BE DETERMINED BY OWNER.
- 3. ALL INTERIOR FINISHES TO BE DETERMINED BY OWNER.

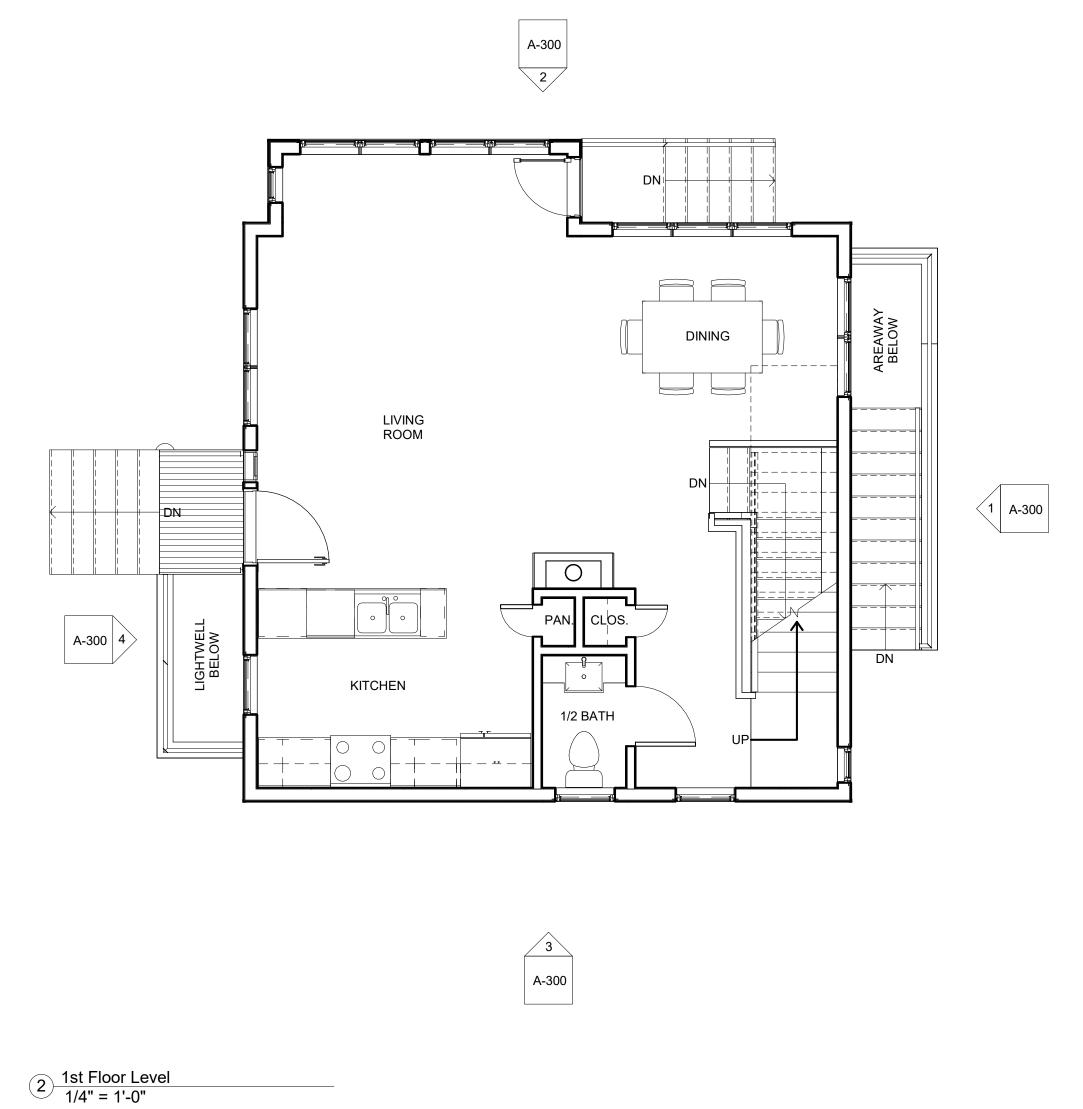
5. SEE A-800 FOR PARTITION TYPES.

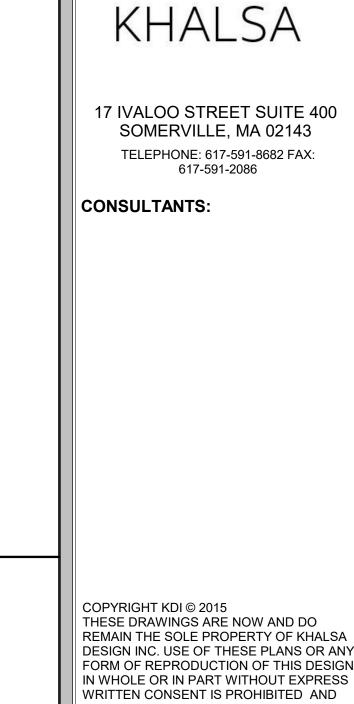
- 4. UNLESS OTHERWISE NOTED ALL INTERIOR WALL SHALL BE TYPE "2"
- 6. MOISTURE RESISTANT GWB. TO BE USED IN ALL BATHROOMS AND
- 7. SEE EXTERIOR ELEVATIONS FOR WINDOW TYPES & CLADDING MATERIALS
- 8. ALL INTERIOR DIMENSIONS ARE FROM FACE OF GWB TO FACE GWB
- 9. ALL EXTERIOR DIMENSIONS ARE FROM EXTERIOR FACE OF
- PLYWOOD SHEATHING, TYP., U.N.O.
- 10. SEE STRUCTURAL DRAWINGS FOR ADDITIONAL NOTES
- 11. CONTRACTOR TO COORDINATE DESIGN-BUILD DRAWINGS FOR MECHANICAL, ELECTRICAL, PLUMBING & FIRE PROTECTION WITH SUBCONTRACTORS PRIOR TO CONSTRUCTION.
- 12. EXISTING WINDOWS TO BE REPLACED IN EXISTING OPENINGS UNLESS OTHERWISE NOTED.
- 13. ELECTRICAL OUTLETS ON OPPOSITE SIDE OF WALL SHOULD BE INSTALLED AT LEAST 2'-0" FROM EACH OTHER.
- 14. CONTRACTOR TO VERIFY EXISTING CONDITIONS IN THE FIELD PRIOR TO DEMOLITION & CONSTRUCTION.
- 15. CONTRACTOR TO SUBMIT DOOR & WINDOW SCHEDULE TO BE REVIEWED & APPROVED BY ARCHITECT PRIOR TO ORDERING AND CONSTRUCTION.

16. UNLESS OTHERWISE NOTED ALL EXTERIOR WALLS SHALL BE TYPE









PROJECT NAME

PROJECT ADDRESS

CLIENT

ARCHITECT

2 CHETWYND

RD.

2 Chetwynd Rd.

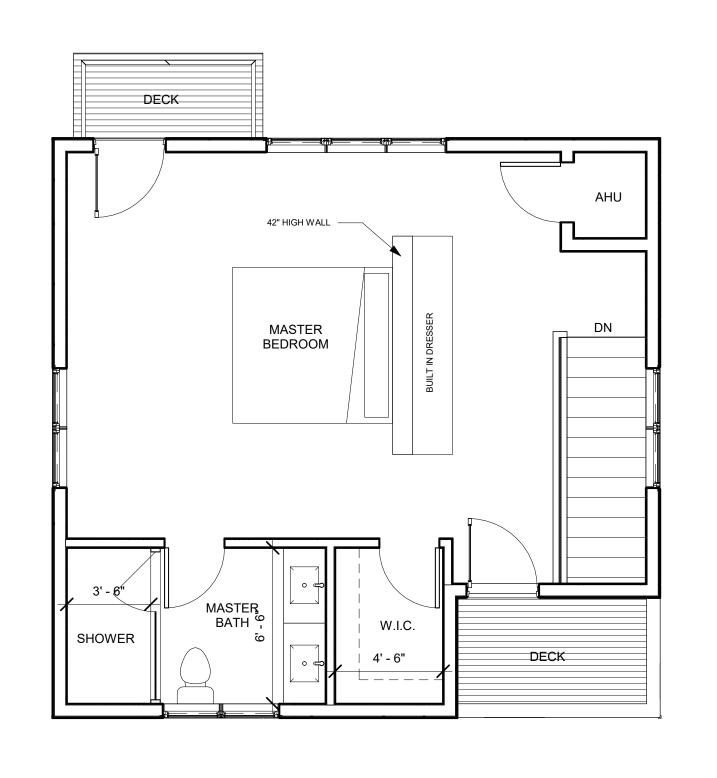
Cambridge, MA

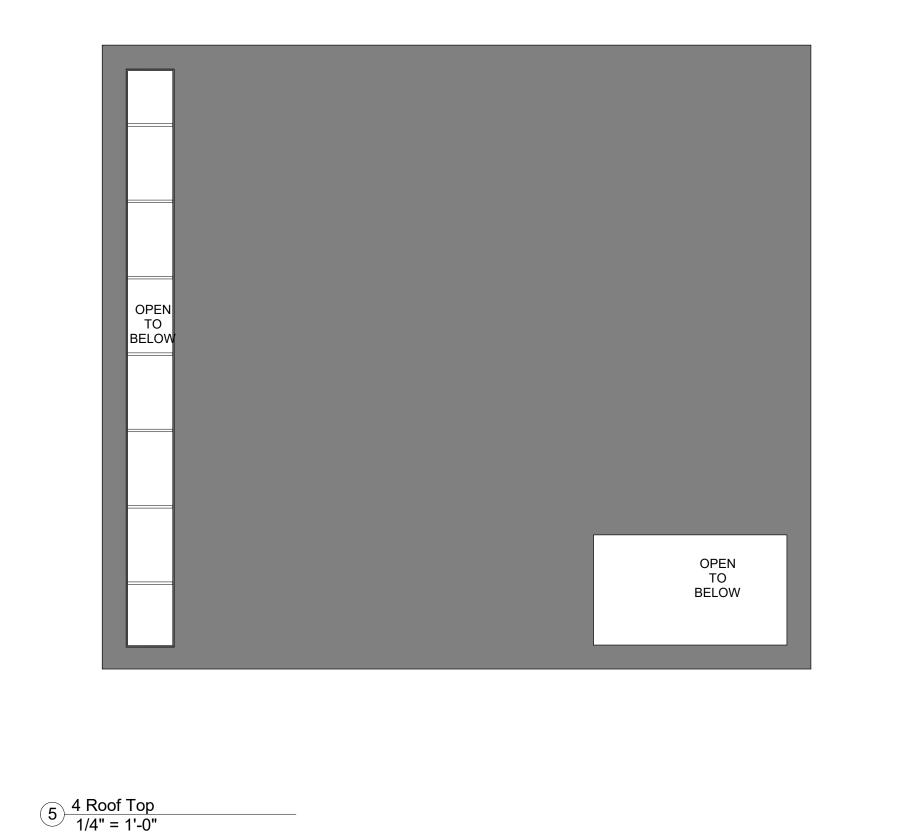
Mahmood

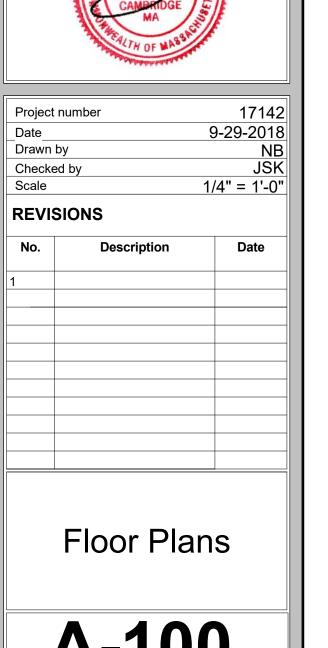
Firouzbakht



1 0 Basement Level 1/4" = 1'-0"







3 2nd Floor Level 1/4" = 1'-0"

4 3rd Floor Level 1/4" = 1'-0"

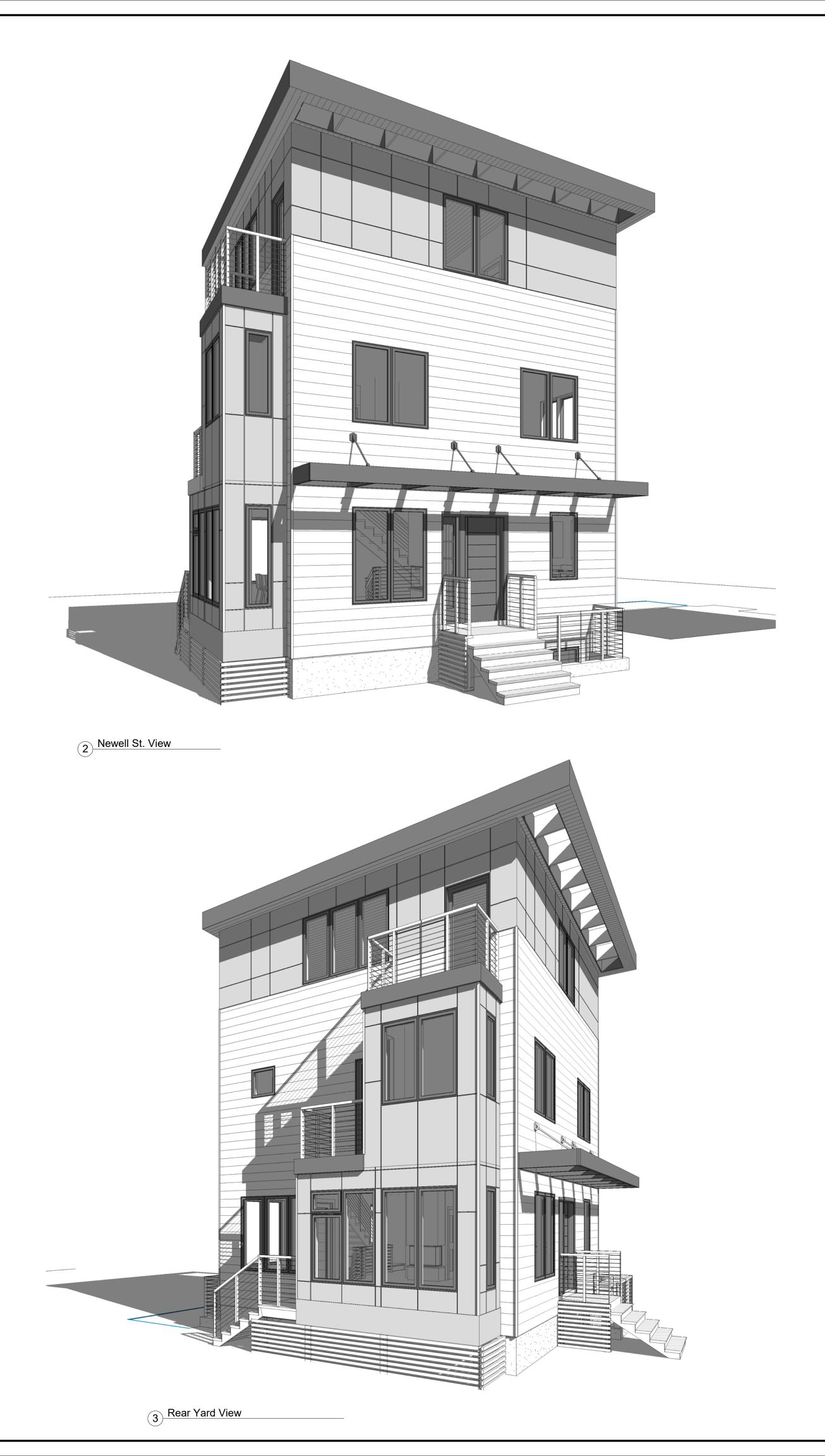
2 CHETWYND RD.

DESIGN INC. USE OF THESE PLANS OR ANY FORM OF REPRODUCTION OF THIS DESIGN IN WHOLE OR IN PART WITHOUT EXPRESS WRITTEN CONSENT IS PROHIBITED AND SHALL RESULT IN THE FULLEST EXTENT OF PROSECUTION UNDER LAW

REGISTRATION







1 Newell Street View

PROJECT NAME

2 CHETWYND RD.

PROJECT ADDRESS

2 Chetwynd Rd. Cambridge, MA

CLIENT

Mahmood **Firouzbakht**

ARCHITECT



17 IVALOO STREET SUITE 400 SOMERVILLE, MA 02143 TELEPHONE: 617-591-8682 FAX: 617-591-2086

CONSULTANTS:

COPYRIGHT KDI © 2015
THESE DRAWINGS ARE NOW AND DO
REMAIN THE SOLE PROPERTY OF KHALSA
DESIGN INC. USE OF THESE PLANS OR ANY
FORM OF REPRODUCTION OF THIS DESIGN
IN WHOLE OR IN PART WITHOUT EXPRESS WRITTEN CONSENT IS PROHIBITED AND SHALL RESULT IN THE FULLEST EXTENT OF PROSECUTION UNDER LAW



Project nu	mber	17142
Date		9-29-2018
Drawn by		NB
Checked I	ру	JSK
Scale		
REVISION	ONS	
No.	Description	Date

Perspectives

A-301 2 CHETWYND RD.