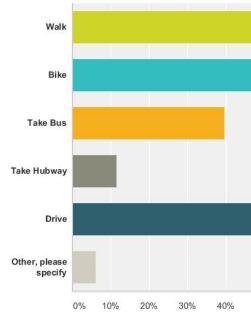


Pearl Street Survey

Q2 How do you use this street? Check all that apply:



| nswer Choices         | Responses |     |
|-----------------------|-----------|-----|
| Walk                  | 90.66%    | 301 |
| Bike                  | 68.37%    | 227 |
| Take Bus              | 39.76%    | 132 |
| Take Hubway           | 11.45%    | 38  |
| Drive                 | 71.39%    | 237 |
| Other, please specify | 6.02%     | 20  |
| otal Respondents: 332 |           |     |



Answer Choices

Total

I live on Pearl Street

I live in the neighborhood

I work on this street or near here

I use it to get to other destinations

I come here for casual use: dog-walking, jogging, etc.

I use it to commute to work

Q6 Are there intersections with blind spots or poor sight distances? If yes, where?

Pearl Street Survey

Q1 Why do you most frequently travel on

Pearl St.?

Answered: 332 Skipped: 0

to get to

here for casual use

Responses

25.00%

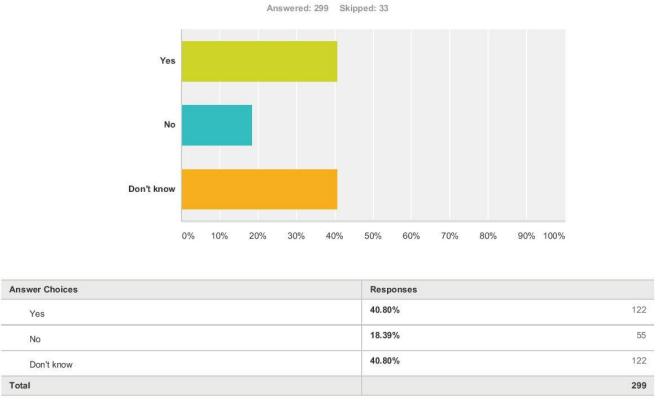
52.71%

3.61%

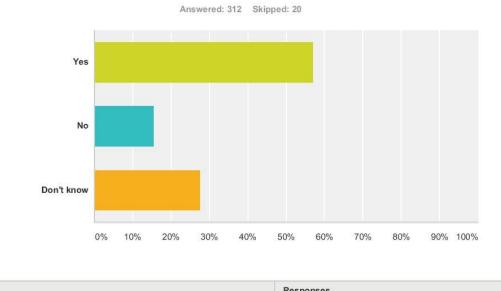
5.42%

11.75%

1.51%



Q7 Would you like more trees on Pearl St.? If yes, where? Answered: 312 Skipped: 20



Pearl Street Survey

the side streets off of Pearl, do you have a driveway or other private parking space for

Answer Choices

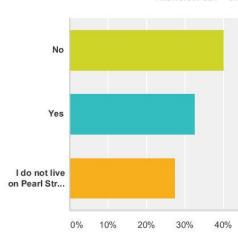
Yes

No

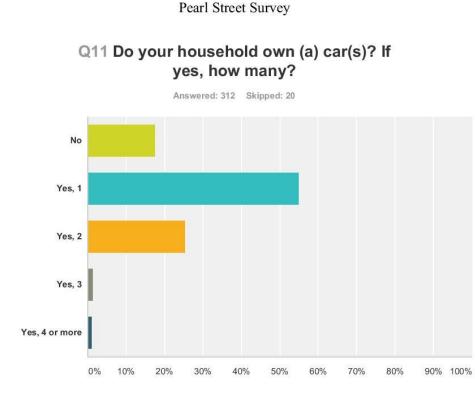
Total

Don't know

your car(s)?



| nswer Choices  | Responses |     |
|--|-----------|-----|
| No   | 40.13%    | 123 |
| Yes  | 32.57%    | 99  |
| I do not live on Pearl Street or on its side streets | 27.30%    | 83  |
| otal   |           | 304 |



| nswer Choices  | Responses |     |
|----------------|-----------|-----|
| No             | 17.63%    | 55  |
| Yes, 1         | 54.81%    | 171 |
| Yes, 2         | 25.32%    | 79  |
| Yes, 3         | 1.28%     | 4   |
| Yes, 4 or more | 0.96%     | 3   |
| otal           |           | 312 |

## PEARL STREET SURVEY Question Summaries

Over 300 people took the Pearl Street survey in October/November 2014. The charts summarize questions with graphical results.

Very uncomfortable

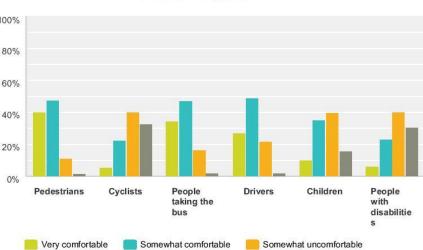
Answered: 332 Skipped: 0

40% 50% 60% 70% 80% 90% 100%

Pearl Street Survey

Q3 How comfortable (safe, convenient, etc.) is Pearl St. for the following users? Please rank the comfort of the street for each travel type by checking a button for the types you USe





|                          | Very comfortable | Somewhat comfortable | Somewhat uncomfortable | Very uncomfortable | Total |
|--------------------------|------------------|----------------------|------------------------|--------------------|-------|
| Pedestrians              | 40.24%           | 47.26%               | 10.98%                 | 1.52%              |       |
|                          | 132              | 155                  | 36                     | 5                  | 328   |
| Cyclists                 | 5.44%            | 22.45%               | 39.80%                 | 32.31%             |       |
|                          | 16               | 66                   | 117                    | 95                 | 294   |
| People taking the bus    | 34.48%           | 46.98%               | 16.38%                 | 2.16%              |       |
|                          | 80               | 109                  | 38                     | 5                  | 232   |
| Drivers                  | 27.12%           | 49.15%               | 21.69%                 | 2.03%              |       |
|                          | 80               | 145                  | 64                     | 6                  | 295   |
| Children                 | 10.19%           | 34.95%               | 39.32%                 | 15.53%             |       |
|                          | 21               | 72                   | 81                     | 32                 | 206   |
| People with disabilities | 6.10%            | 23.17%               | 40.24%                 | 30.49%             |       |
|                          | 10               | 38                   | 66                     | 50                 | 164   |

|      | swer Choices |  |
|------|--------------|--|
|      | Yes          |  |
|      | No           |  |
|      | Don't know   |  |
| Tota | al           |  |

Answer Choices

Don't know

I don't own a car

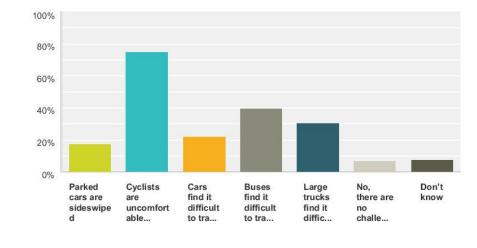
Total Respondents: 308

Pearl Street Survey

|   | Responses |     |
|---|-----------|-----|
|   | 57.05%    | 178 |
|   | 15.38%    | 48  |
|   | 27.56%    | 86  |
| f |           | 312 |

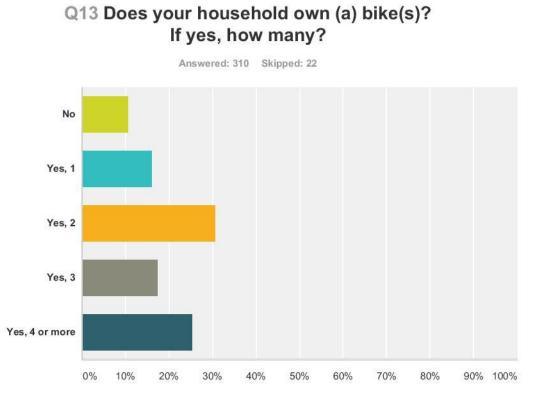
Pearl Street Survey

Q8 Are there challenges related to the narrow width of the street? Please specify where if applicable. Check all that apply: Answered: 311 Skipped: 21



| wer Choices   | Responses |     |
|---|-----------|-----|
| Parked cars are sideswiped                                      | 17.36%    | 54  |
| Cyclists are uncomfortable sharing the road with motor vehicles | 75.24%    | 234 |
| Cars find it difficult to travel through the street             | 22.19%    | 69  |
| Buses find it difficult to travel through the street            | 39.55%    | 123 |
| Large trucks find it difficult to travel through the street     | 30.55%    | 95  |
| No, there are no challenges                                     | 7.07%     | 22  |
| Don't know  | 7.40%     | 23  |

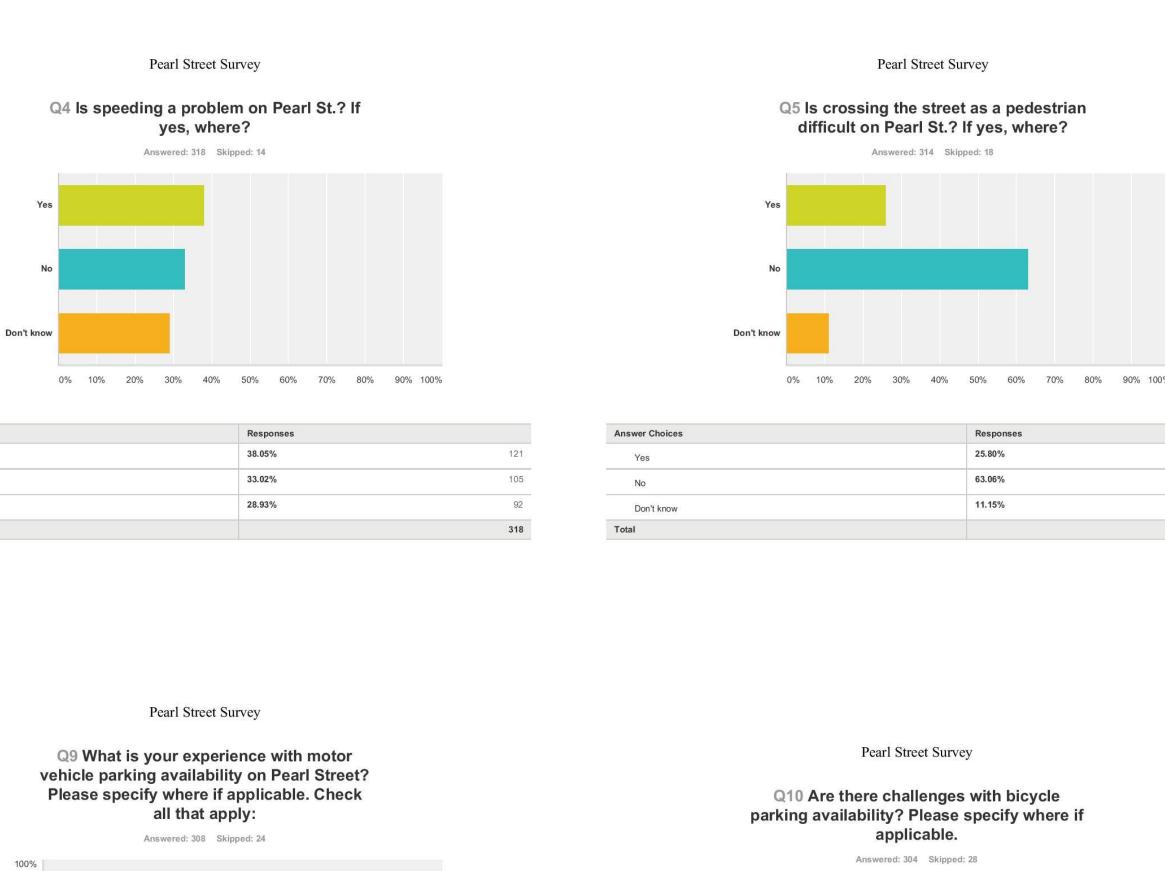
Pearl Street Survey

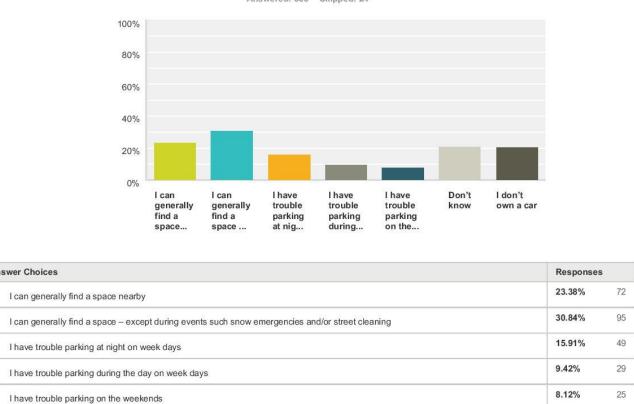


| nswer Choices  | Responses |     |
|----------------|-----------|-----|
| No             | 10.65%    | 33  |
| Yes, 1         | 16.13%    | 50  |
| Yes, 2         | 30.65%    | 95  |
| Yes, 3         | 17.42%    | 54  |
| Yes, 4 or more | 25.16%    | 78  |
| otal           |           | 310 |

## Q12 If you live on Pearl Street or on one of

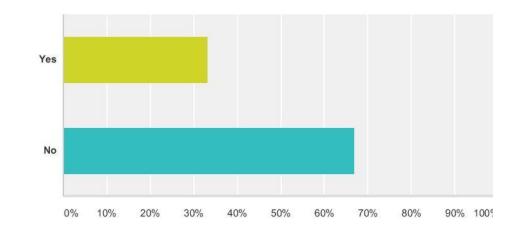
Answered: 304 Skipped: 28 0% 10% 20% 30% 40% 50% 60% 70% 80% 90% 100%



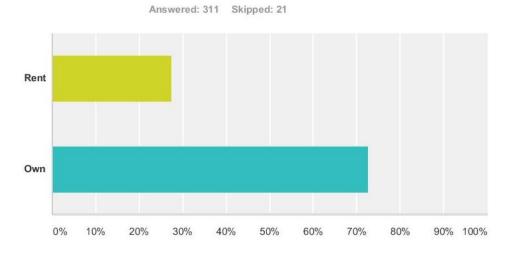


Pearl Street Survey

Q14 Do you have children under age 18 that live in your home? Answered: 310 Skipped: 22



Q15 Do you rent or own your home?



I have trouble

finding a place to park my bike

I can generally

find a place to park my bike

Answer Choices

Don't know

Total

20.78%

20.45%

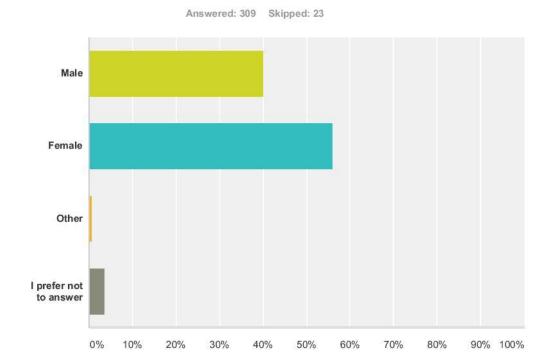
I don't own a bike

I can generally find a place to park my bike

I have trouble finding a place to park my bike

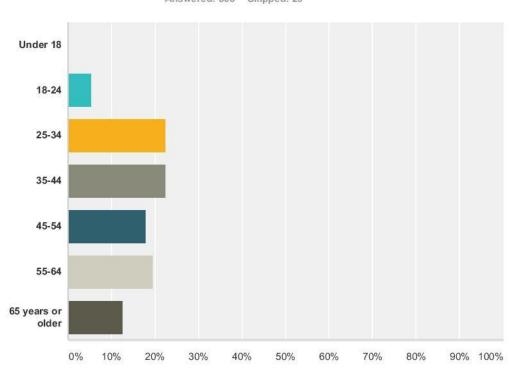
Pearl Street Survey

Q22 What do you identify as your gender?



Q23 As of your most recent birthday, what is your age?

Answered: 303 Skipped: 29





| 314 |
|-----|
| 35  |
| 198 |
| 81  |

| 84  |
|-----|
| 69  |
| 110 |
| 41  |
| 304 |

l don't own a bike

Responses

27.63%

22.70%

36.18%

13.49%

Don't know