
# Getting Around Cambridge STREET CODE



## Rules and Etiquette for Getting There Together

City of Cambridge, MA • 2018

## KNOW THE CODE

The Street Code is a resource for everyone. Whether you walk, bike, drive, or use public transportation or ride-sharing, you play an active role in the transportation system. In order for this system to function well, each person must **follow the rules**, **pay attention**, and **be patient** and **courteous**. Simple!

The Street Code is made up of four main sections, listed below. This document ends with a resource page containing relevant phone numbers and websites.

Rules of the Road	4
Be Alert	9
Be Predictable	11
Respect Others	17
Resources	19



Vision Zero is a strategy to eliminate all traffic fatalities and severe injuries, while increasing safe, healthy, equitable mobility for all.



Let's give each other a break, be a little more patient, and remember that we are all trying to get somewhere safely. With more people biking and walking and with a constant flow of new students, new drivers, and new cyclists, it's important to remember these **main themes** of the **Street Code**.

- 1. **Slow down.** The faster you travel, the higher the risk of crash and death. Is beating that yellow light really worth injuring someone, losing your job, or going to jail? Take a breath and slow down.
- 2. **Put yourself in someone else's shoes.** Imagine what it would feel like to be in their position. Don't assume the worst. Maybe they don't know the rules and norms of the road. Maybe they looked, but didn't see you. Be the person you want to see on the streets.
- 3. **It's not about you.** It's about all of us. We are all trying to safely get somewhere. Let's go out into the world trusting that we can come back alive and uninjured.



## **RULES OF THE ROAD**

#### PEOPLE DRIVING

- Must **stop** at red lights and stop signs.
- Must **yield** to people in crosswalks.
- Must not travel, park, or stop in a bike lane.
- Must stop behind the crosswalk and bike box even if empty.
- Must **yield** (when turning or parking) to people on bikes who are going straight.
- Must never text and drive it's illegal and deadly!
- Must never pass another vehicle stopped at a crosswalk.
- Citywide speed limit is 25 mph unless otherwise marked.

#### **PEOPLE BIKING**

- Must **stop** at red lights and stop signs.
- Must yield to people in crosswalks.
- May use the **full lane** anywhere, any time, and on any street (except limited access highways) **even if there is a bike lane**.
- If 16 or younger, must wear a helmet.
- Must use front lights and rear reflectors between dusk and dawn.
- May not ride on the sidewalk in designated business districts.
- May pass vehicles on the right and move to the front of the intersection at stop lights, but should use caution.
- Must bike in the **same direction** as traffic unless otherwise marked or signed.
- May **not** wear headphones or earbuds in both ears while biking.
- Don't text and bike. Hands on your bike and eyes on the road.

#### **PEOPLE WALKING**

• Should be mindful of the flow of traffic and, where available, use the crosswalk and wait for the pedestrian signal.

#### PEOPLE USING PUBLIC TRANSIT

- Must give up seats labeled **Priority Seating**, as required by federal law, if someone who is pregnant, elderly, or disabled needs to sit down.
- Should exit through the **back** of the bus when possible.

### WATCH FOR PEOPLE

Intersections and crosswalks are full of activity. Be alert when approaching an intersection or crosswalk and watch out for **people**!

> People driving and biking must yield to people walking in crosswalks. Never pass a vehicle that is stopped at a crosswalk it's dangerous and illegal.

People driving a ride-share vehicle and people exiting these vehicles must look for people walking and biking before pulling over and opening the door.

#### **People biking**

should **slow down** when approaching crosswalks, especially during heavy traffic.

People biking should

distance from other

bicyclists, especially

when approaching

intersections.

maintain a safe

Be patient. We will all get to where we need to be. Let's get there alive and uninjured!

**People walking in** 

watch for **people** 

as they can move

heavy traffic.

the crosswalk should

**biking** in the bike lane

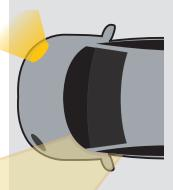
faster than vehicles in



### **INTERSECTION SAFETY**

People-friendly cities are walkable, bikeable, and full of activity. Whether in residential areas or business districts, parked cars can block your view at intersections. Be mindful: **slow down** and **double check** before proceeding through an intersection.


People driving should stop behind the line. Assume that a cyclist is approaching. Carefully inch forward until you can see that it's clear.



People biking should assume the person driving cannot see them. Slow down and try to make eye contact with the driver.

People walking should cross in the crosswalks where you are expected and can been seen. Try to make eye contact with drivers and bicyclists before crossing.

**People driving** should never pull over, stop, or park next to the crosswalk — it's illegal and it blocks people's views at intersections.



Always park within the designated parking space.

Pay attention to the **person biking** ahead of you. Give them plenty of space at intersections.

### **TWO-STAGE LEFT TURN**

New road markings are appearing on our streets. The two-stage left turn allows people biking to make a left turn in two separate steps instead of competing with multiple lanes of traffic.

> **Bicyclists NOT turning** left: When the light is green, **bike** through the intersection in a predictable straight line.

People driving should stop behind the line. When the light turns green, wait for the person biking to go before accelerating. STAGE 2: Wait for the green and then go straight through the intersection. **STAGE 1: People biking** cross through the intersection on green and stop in the provided bike box.

### **SEPARATED BIKE LANES**

Separated bike lanes, also known as cycle tracks and protected bike lanes, physically separate bicycle traffic from vehicular traffic. Pay close attention at intersections where separated bike lanes cross roads and crosswalks. Some are oneway, some are two-way. **People biking** should ride in the correct direction. **People walking** should stay on the sidewalk — do not walk on the separated bike lane.

> the intersection. Watch for turning vehicles and pedestrians.

> ride in the lane through

People biking should

When turning right, **people driving** must yield to pedestrians and cyclists crossing.

> People walking should watch for bicyclists when crossing the separated bike lane.



**3** 

People driving must stop at the stop line to allow pedestrians and cyclists to cross the intersection safely.



8

**People biking** must yield to pedestrians. Watch for turning vehicles.

## BE ALERT

#### **PEOPLE DRIVING**

- Watch for bicyclists coming from behind, especially when turning.
- Before opening your car door or moving, **look in your mirror** and physically **turn your body** to make sure no bicyclists are coming.
- Pay attention to the **pedestrian signal** and give people walking the right-of-way.
- Allow room for bicyclists to pass on your right; **don't hug the curb**.

#### PEOPLE BIKING

- Understand that large vehicles make wide turns, take time to come to a full stop, and have large blind spots. Give buses, trucks, and other large vehicles room and avoid passing them.
- Put your phone away your safety depends on all of your senses.
- Pedestrians are everywhere be prepared to stop for them.
- Ride outside of the "door zone" (at least **3 feet** from parked cars) and watch for opening car doors.
- When passing vehicles on the right in heavy traffic, **slow down** as you approach a crosswalk. People may be crossing.
- Anticipate bus stops to avoid conflicts with a bus. Don't pass buses on the right — you might hit someone exiting the bus or you could get squeezed into the curb.



#### **PEOPLE WALKING**

- Look up from your phone when you cross the street.
- Look for bicyclists before stepping out into the crosswalk they can travel **much faster** than vehicles in times of heavy traffic.
- Watch for turning vehicles before crossing.
- Be aware of your surroundings even if listening to music or talking on the phone.

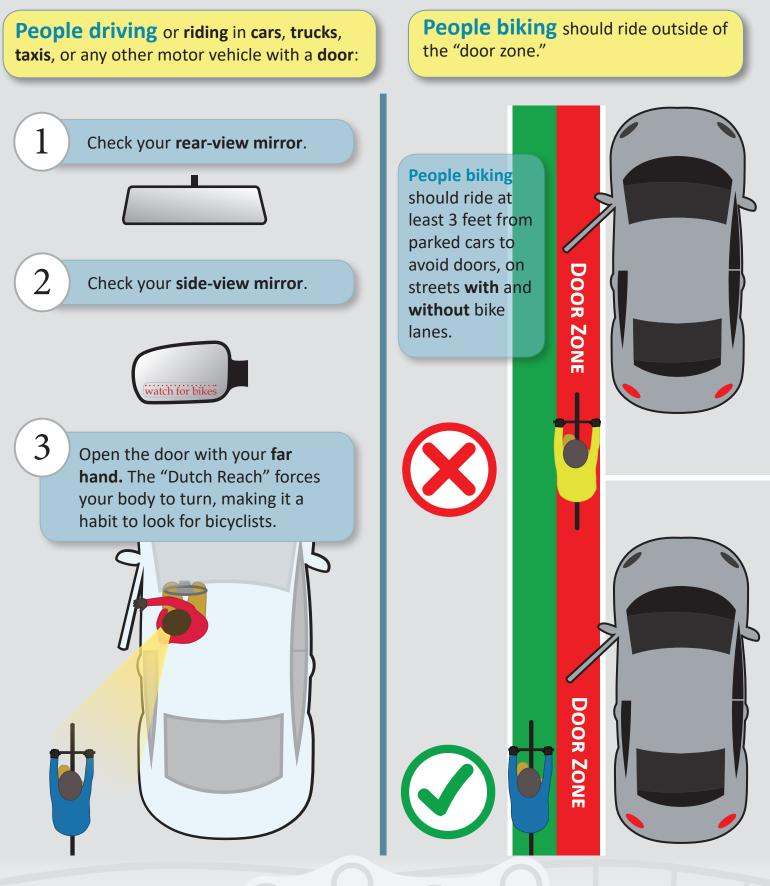
#### **PEOPLE USING PUBLIC TRANSIT**

 Watch for vehicles and bicyclists when exiting the bus and crossing the street.

Street Code: Rules and Etiquette for Getting There Together

### **DOORS ARE DANGEROUS**

Vehicle doors pose a very serious threat to people biking. Look before opening a car door — it could save someone's life.



## **BE PREDICTABLE**

Taking risks while driving a vehicle, riding a bike, or crossing the street impacts others around you. Act like your best friend lives here. Act like this is your neighborhood. Most importantly: **EVERYONE, SLOW DOWN**!

#### PEOPLE DRIVING

- Communicate use your turn signal!
- Give plenty of notice before turning or changing lanes sudden movements can cause a crash.
- Stay at least 3 feet away from bicyclists when passing.

#### PEOPLE BIKING

- Ride in a **straight line** so that people walking and driving know where to expect you.
- **Communicate** use your arm, bell, or voice.
- Pass other people biking on the **LEFT**, not the RIGHT.

#### **PEOPLE WALKING**

- Make yourself visible pause and **make eye contact** with people driving cars and riding bikes before crossing the street.
- Walk in a **predictable path** across the intersection.
- Stay to the **right** on shared paths.



#### **PEOPLE USING PUBLIC TRANSIT**

- Should cross at the nearest crosswalk.
- Never cross in front of the bus wait for the bus to pass.
- Running to catch the bus puts everyone in danger. If your attention is focused solely on catching that bus, you may run out in front of a bike or car, or into a person. Just wait, you can catch the next one.

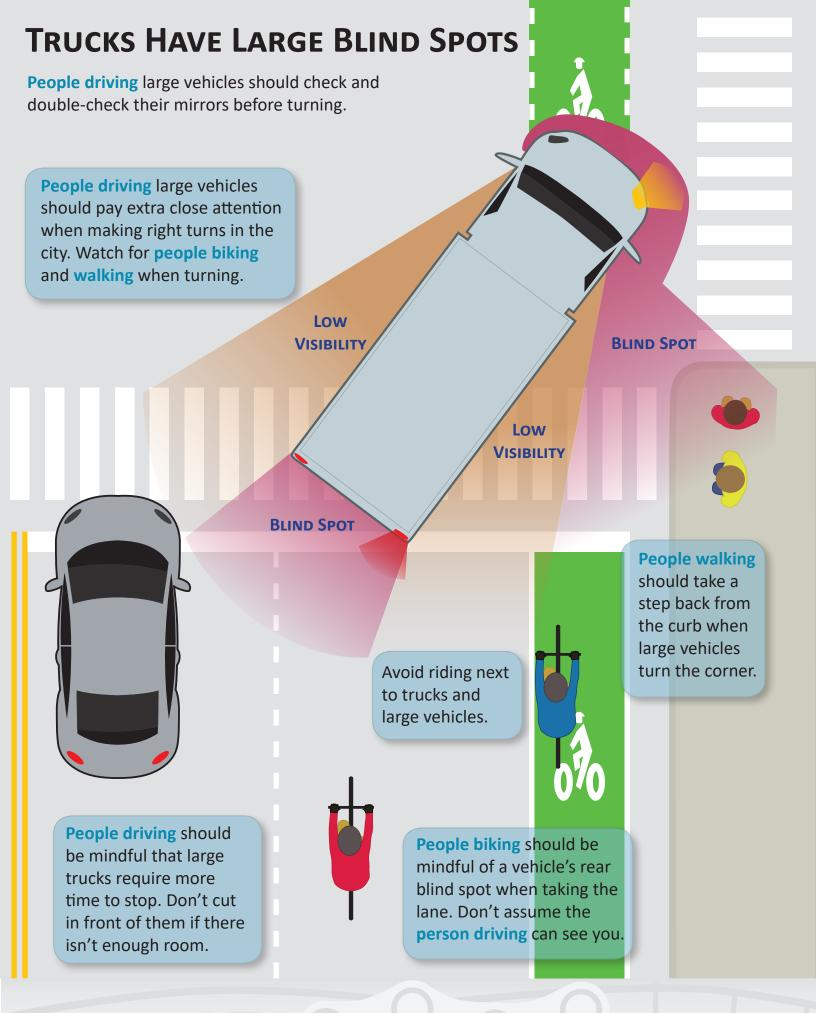
### **BE CAREFUL AROUND BUSES**

**Everyone** should be careful around buses. Expect buses to stop frequently and know they require great care to be operated safely. Be courteous, give buses enough space to maneuver, and watch for **people**!

People biking who choose to pass a bus should take the lane and pass on the left. Watch for people who may be entering the crosswalk. People walking should wait for the pedestrian signal or wait for the bus to go past the crosswalk before crossing.

People biking should pay attention when passing a bus—expect it to re-enter the travel lane.

People driving should leave enough space for buses to re-enter the travel lane. Watch for bicyclists who may take up the full lane. People biking should give buses plenty of room. Don't try to squeeze by buses on the right. Sometimes it's best to hang back and let buses re-enter the travel lane instead of trying to pass. Watch for cars approaching on your left.



## **TURNING TRACTOR TRAILERS**

Tractor trailers require much more room to make a right turn than you might expect. Everyone should give them plenty of room and people biking should NEVER or the state of the tractor Tire try to squeeze by them on the right.

As tractor

trailers prepare to make a right

turn, they may move into the left travel lane.

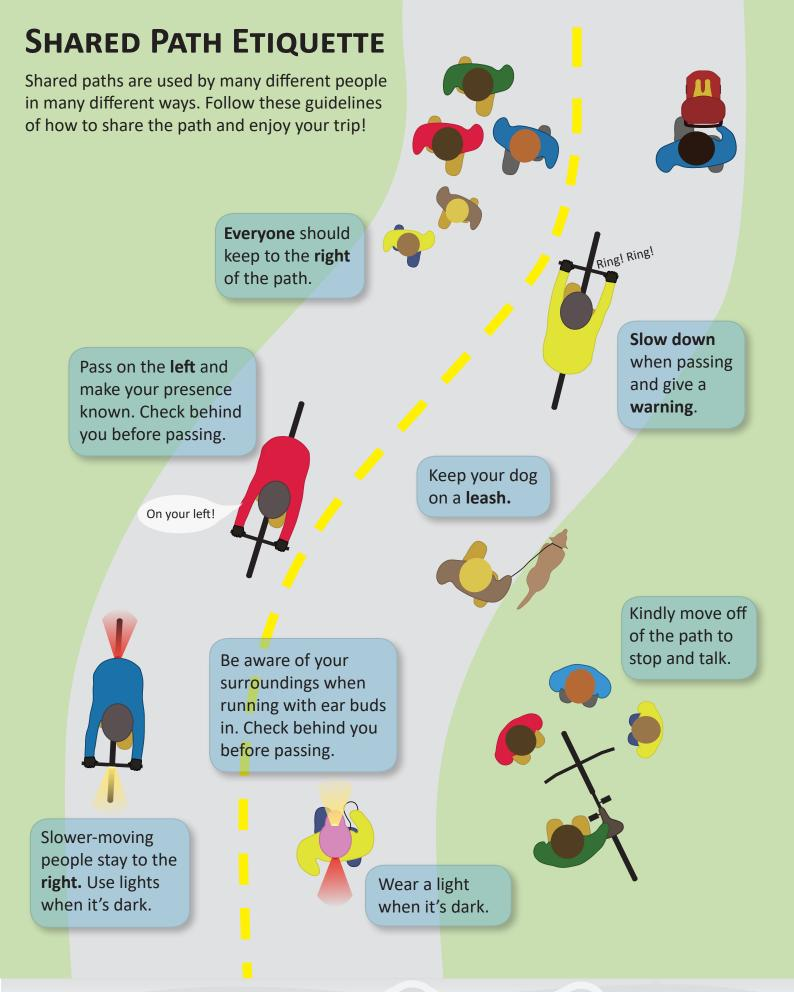
> **People biking** should **NEVER** pass a moving tractor trailer on the right.

Pathot Inside Trailer Tire

#### **People walking** should take a step away from the curb when large trucks turn. If the driver misjudges the turn, the rear wheels of the trailer could run over the curb.



Understand that it takes great care to drive a large vehicle safely. People **biking** should give buses, trucks, and other large vehicles plenty of room to maneuver.

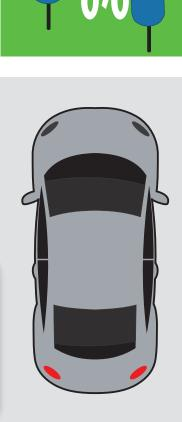


## **BIKE BOX ETIQUETTE**

Bike boxes are installed at intersections to give **people biking** a safe way to turn. When used correctly, bike boxes make intersections safer for **everyone**. Follow these guidelines when approaching a **red light** and avoid unnecessary frustration and confusion at the bike box.

People on bikes turning left should move to the left side of the box. Signal and wait for the green light.

People driving should stop behind the bike box (even when it's empty) and wait for the green light.



People biking should always stop behind the crosswalk to allow for people walking to cross.

**People biking** straight should fill in the queue in a staggered formation and wait for the green light.



## **RESPECT OTHERS**

**Be courteous.** Put yourself in someone else's shoes. Don't assume the worst. Take a deep breath. **Say thank you.** Even if you have the right of way, a little bit of gratitude goes a long way. Wave, smile, nod your head, give a thumbs up, sing them a song – **show some kindness** when someone does the same.

#### **PEOPLE DRIVING**

- Don't honk unnecessarily at people biking and walking. It's loud and it's rude.
- Be patient when the light turns green allow bicyclists to clear the intersection before going.
- Watch for areas of ponding in the rain. Slow down to **avoid splashing** someone walking, biking, or waiting for a bus.

#### **PEOPLE BIKING**

- Yield to pedestrians and give them the right of way.
- Make your presence known as you pass. Say "On your left," "Passing" or just ring your bell.
- Give other bicyclists some room don't crowd!
- Ride at **appropriate speeds** on shared paths and on streets. Slow down when approaching others.
- If you opt to ride on sidewalks where legal, you **must** ride at a walking speed and yield to pedestrians.

#### **PEOPLE WALKING**

- Don't cross against the light.
- Keep your dogs on **short leashes** when using a shared path.
- Make sure kids stay right when using a shared path.



#### PEOPLE USING PUBLIC TRANSIT

- Keep phone calls and conversations to a **low** volume.
- Listening to music? Use your headphones and keep your music to yourself.
- Don't put your bags on the seat next to you.

## **CHECK BEFORE TURNING**

It's important to check your mirrors and double-check your blind spots before turning. **People turning** must yield to **people biking** straight through an intersection.

People driving should watch

for **people biking** when approaching intersections. Wait for them to pass before turning. Be patient — don't try to cut in front of a **bicyclist**. Say thank you. A little bit of gratitude goes a long way!


Do not cross the center lines to pass a turning vehicle at intersections. It's dangerous and illegal. Be courteous when biking through an intersection. Don't try to race by a **person driving.** Maintain a safe speed to reduce the chance of a crash.

Be alert and anticipate when **people driving** may turn. Give vehicles plenty of space at intersections. Drivers may not see you coming.

## **CAMBRIDGE RESOURCES**

#### MAKE A CALL

#### 9-1-1 617-349-3300 617-349-4600 617-349-4700 617-349-4800 617-626-1250 77-MA-DOT-GOV 617-222-3200





#### SUBMIT A REPORT

Use Commonwealth Connect App or Online form to report:

- Street Defect
- Pothole Defect
- Sidewalk or Streetlight Defect
- Abandoned Bicycle
- Bike Rack Request
- Damaged Bike Rack
- Taxi Complaint

- Traffic Sign Complaint
- Signal Complaint
- Unshoveled Sidewalk

cambridgema.gov/commonwealthconnect

To report a vehicle parked in a bike lane call **617-349-3300** or **617-349-4700**.

#### FIND OUT MORE

Massachusetts Bicycle laws: www.malegislature.gov/Laws/GeneralLaws Part I, Title XIV, Chapter 85, Section 11B

Cambridge Traffic regulations:

www.cambridgema.gov/traffic/aboutus/TrafficRegulations

Biking in Cambridge: www.cambridgema.gov/Bikes MBTA: www.mbta.com Vision Zero: www.cambridgema.gov/VisionZero

Walking in Cambridge: www.cambridgema.gov/Walk

Blue Bikes (formerly Hubway): www.cambridgema.gov/BikeShare

Designated Business Districts:

www.cambridgema.gov/CDD/factsandmaps/mapgalleries/transportation

#### Cambridge Bike WikiMap

www.cambridgema.gov/CDD/Transportation/bikesincambridge/BicycleWikiMap

