"In FY15, 72% of residential taxpayers received a property tax bill that was lower, the same as, or only slightly higher (less than a \$100) than the previous year."

Richard C. Rossi, City Manager • Lisa C. Peterson, Deputy City Manager • Louis A. DePasquale, Finance Director

# Dear Residents and Taxpayers of Cambridge:

This is the first in a series of newsletters that explains the City's Operating and Capital Budgets, property classifications, property values, your tax bills, and available exemptions and abatements.

The FY16 Operating Budget of \$545.9 million and Capital Budget of \$85.3 million align with the City Council goal of maintaining a strong fiscal position and providing a high quality of City services, while minimizing the impact on taxpayers.

The Budget includes new initiatives such as a new Science, Technology, Engineering, Arts, and Mathematics (STEAM) coordination office and expansion of curbside organics while still maintaining a lower property tax rate and a lower residential property tax bill than surrounding communities. Our ability to generate diverse non-property tax revenues, foster new construction, control budget growth, and prudently use reserves, have made this possible.

The projected levy needed to support the FY16 Adopted Budget reflects an increase of 4.54% to \$357.0 million.

The final FY16 property tax levy will not be known until late September when the City Council votes on my

FY16 property tax and classification recommendations.

In previous years, the City achieved a lower percentage increase in the property tax levy than originally estimated and we are working hard to do the same this year.

Over the past ten years, an average of 73.6% of residential taxpayers have seen their bills increase by \$100 or less over the prior year. In FY15, 72% of residential taxpayers received a property tax bill that was lower, the same as, or only slightly higher (less than \$100) than the previous year. Another 13% of residential taxpayers saw an increase between \$100-\$250.

I will be writing to you again next month once the tax rate has been set to explain what the new rates mean for your tax bills.

I encourage you to read this publication, and to seek out City staff from the departments listed on the back cover with any questions or comments.

Very truly yours,

Richard C. Pose

Richard C. Rossi City Manager

## Cambridge Residential Tax Rate Continues to be the Lowest Among Surrounding Communities and One of the Lowest of Any City in the Commonwealth!

	FY15 Tax Rate (per \$1,000)	Tax Bill \$400,000 Home	Tax Bill \$800,000 Home
Cambridge*	\$ 7.82	\$1,255	\$4,383
Brookline*	\$10.68	\$2,228	\$6,500
Somerville*	\$12.61	\$2,563	\$7,607
Boston*	\$12.11	\$2,964	\$7,808
Watertown*	\$15.03	\$4,654	\$10,666
Belmont	\$12.90	\$5,160	\$10,320
Arlington	\$13.55	\$5,420	\$10,840

<sup>\*</sup>Includes residential exemption for owner occupied homes. The residential exemption has not been adopted by all communities.

#### How Is Your Tax Bill Determined?

Three major factors are responsible for calculating your tax bill:

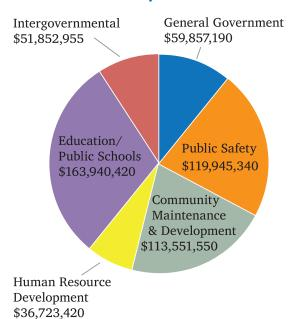
- The City's Operating and Capital Budget
- Commercial & Residential Property Tax Classifications
- Property Values (Assessment)

#### City Council Goal

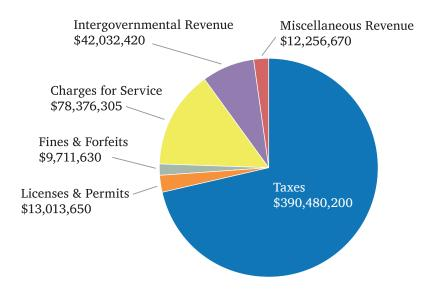
"Evaluate City expenditures with a view of maintaining a strong fiscal position and awareness of impact on taxpayers while providing a high quality of City services."

#### City Operating Budget (\$545.9 million)

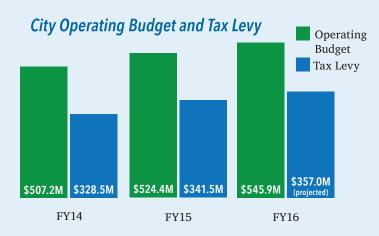
#### **FY16 Expenditures**



#### FY16 Revenues



Approximately 66% of the Operating Budget is supported by property taxes. At the time the FY16 Budget was adopted, the City anticipated that it would need to collect \$357 million in property taxes.



#### FY16 Financial Highlights

- Operating Budget increased by 2.83% over the FY15 Adjusted Budget
- Average increase in the City Budget over the last ten years 3.19%
- Projected tax levy to support budget is \$357 million, which is a 4.54% increase from the previous year
- Average property tax levy increase over the last ten years is 4.37%
- Water rate increase of 0% for fifth consecutive year



## What Do the Rating Agencies Say?

The three major rating services, Fitch, Moody's, and Standard & Poor's, reaffirmed Cambridge's AAA rating, the highest possible. Cambridge is one of approximately 34 cities in the United States with three AAA ratings. The critical factor examined by the rating agencies is whether a city has a prudent balance between incoming revenues and outgoing expenditures.

"Key rating drivers include: exceptional financial management, above-average reserves and liquidity, economic diversity, new development growth, and moderate debt levels." - Fitch Ratings, February 2015

"Moody's highest long-term rating reflects the sizeable, diverse and stable tax base, anchored by world renowned higher education institutions and a substantial research and development sector; stable financial position with significant reserves; a strong professional management team and a favorable debt profile supported by healthy enterprise systems." - Moody's Investors Service, February 2015

"The rating reflects the City's very strong economy, very strong budgetary flexibility, strong liquidity, very strong management team and strong financial policies, and strong debt and contingent liabilities position." - Standard and Poor's, February 2015

## City Public Investment Budget (\$85.3 million)

Funding for the Public Investment Budget comes from a variety of sources. Our commitment to investing in infrastructure remains strong. Recognizing the importance of maintaining robust sewer, stormwater, and roadway systems, we continue to allocate funds to these areas. Water and Sewer service charges cover all related water and sewer capital projects.

## Why do we sell bonds?

To minimize the tax impact of major capital projects such as the Elementary School reconstruction program, the City prudently uses reserves and also sells bonds to finance major capital projects. This sound financial management has translated into AAA bond ratings from all three major credit rating agencies, allowing us to pay significantly lower interest rates than surrounding communities.

# FY16 Public Investment Highlights

- Sewer Bond Proceeds (\$37.8 million): Including \$25 million for the continuation of sewer and stormwater projects in the Area IV neighborhood.
- Bond Proceeds (\$29.5 million): Including \$11 million for the design and construction of the King Open and Cambridge Street Upper School and Community Complex and \$4.2 million for replacement of the Kennedy Longfellow School Roof.
- Property Taxes (\$5.5 million): Including \$3.5 million in Information Technology projects and \$528,000 for winning Participatory Budgeting (PB) projects.

#### Winning PB Projects:

- 100 new trees
- 8 bike repair stations
- Bilingual books for children learning English
- Central Square Public Toilet
- 20 laptops for the Community Learning Center
- Free Wi-Fi in 6 outdoor public spaces

Visit **pb.cambridgema.gov** for more information.

# Commercial-Residential Property Tax Classification

Each year, the Board of Assessors classifies all real property according to use: Commercial Property, Industrial Property, Personal Property (e.g. business furnishings, tools and equipment), and Residential Property.

Municipalities may choose to tax commercial property at a higher tax rate than residential property. This process is known as property tax classification.

Property tax classification law limits the maximum shift from the residential tax levy to the commercial tax levy, which Cambridge takes advantage of each year. Neither the City Council nor the City administration is allowed to increase the proportion of the tax levy paid by commercial owners versus the proportion paid by residential owners of real estate above this limit.

Cambridge reached the maximum shift of the tax levy from residential owners to commercial owners allowed by State law in FY04, primarily due to escalating residential values, which out-paced commercial property values. The percentage of the tax levy paid by commercial property owners has remained fairly constant at 65%, while residential owners pay 35%.

The Cambridge residential market has shown a 37% increase in condominium units during the ten-year period between FY06 and FY15. This demand for housing units has resulted in commercial property being converted to residential use, further eroding the commercial base while increasing the residential base. Cambridge remains a highly attractive, desirable place to live, with low crime, a highly educated workforce, and desirable cultural and business amenities, which support property values.

- Commercial property owners traditionally have paid approximately two-thirds of total property taxes.
- In FY15, residential property comprised 61.6% of total assessed value, but residential property owners paid only 34.6% of total property taxes. This is similar to prior years.
- Preliminary projections for FY16 indicate that commercial property owners will pay a similar portion of the tax levy as they have in previous years.

#### Assessed Property Values

Property values are established independently of the City Budget and Property Tax Classification.

The Massachusetts Department of Revenue requires that all property be assessed annually, using approved mass appraisal techniques, at 100% of full and fair cash value. Individual assessments may rise or fall based upon market activities for similar properties and capital improvements. Fiscal year assessments are property values as of the previous January 1st. Therefore, FY16 property tax bills are based on the assessed value as of January 1, 2015, using calendar year 2014 market activity.



The tax rate is established by dividing the tax levy by total property values once adjustments for the residential exemption have been accounted for.

During the past five years, the total residential value has increased by 25.2% as compared to a 24% increase for commercial property over the same period.

#### Residential Exemptions

The City offers a residential exemption program with a discount equal to 30% of the average residential assessed value.



In FY15, the residential exemption reduced an owner occupied residential property assessed value by \$239,500 which equals \$1,872.89 in real estate taxes.

To receive the residential exemption, homeowners must provide a Massachusetts tax return showing that they occupy their property as their primary residence. Homeowners must own and occupy their primary residence as of January 1, 2015. The Assessors do random audits and respond to inquiries about individuals claiming residential exemptions to ensure the validity of the program.

For information on how to report concerns, please visit our website at **cambridgema.gov** or contact the Assessor's Office at 617-349-4343.

FY15 Commercial Tax Rates for Communities with Split Rates (Different Rate for Residential and Commercial Property)

Did you know that Cambridge has a favorable commercial
tax rate compared to surrounding communities?

Brookline	\$17.39	Watertown	\$27.87
Cambridge	\$19.29	Lexington	\$29.10
Somerville	\$20.38	Burlington	\$29.40
Newton	\$22.38	Boston	\$29.52
Needham	\$22.43	Waltham	\$31.79
Medford	\$22.77	Framingham	\$38.99

Top Ten Taxpayers in FY15								
Property Owner	Nature of Business	Assessed Valuation	Real Property Taxes	% of Tax Levy				
Massachusetts Institute of Technology	Education*	\$2,290,153,400	\$41,958,708	12.29				
BioMed Realty Trust	Commercial	\$1,169,048,100	\$22,417,980	6.57				
Boston Properties	Commercial	\$845,806,600	\$16,289,318	4.77				
Equity Partners	Commercial	\$571,512,400	\$10,553,343	3.09				
Presidents & Fellows of Harvard College	Education*	\$423,374,500	\$5,426,154	1.59				
Novartis Pharmaceuticals	Commercial	\$249,889,700	\$4,820,372	1.41				
New England Development	Commercial	\$235,845,500	\$4,549,460	1.33				
Alexandria Real Estate	Commercial	\$234,646,500	\$4,458,974	1.31				
PREEF American Reit II Corp.	Commercial	\$231,186,300	\$4,459,584	1.31				
RB Kendall Fee LLC	Commercial	\$212,935,800	\$4,092,397	1.20				
		\$6,464,398,800	\$119,026,290	34.87%				

<sup>\*</sup>Does not include Payments in Lieu of Taxes; Source: City of Cambridge, Assessing Department

#### Motor Vehicle Excise Tax

All Massachusetts residents who own and operate a motor vehicle must pay an annual motor vehicle excise tax. The excise tax is levied by the city or town in which the vehicle is principally garaged. Motor vehicle excise tax bills are created from vehicle registration data collected by the Registry of Motor Vehicles (RMV).

#### How is My Excise Tax Bill Calculated?

Each motor vehicle is levied a tax at the rate of \$25 per \$1,000 of valuation. The value of the vehicle is determined by the State using a formula that considers the manufacturer's list price for vehicles in their year of manufacture and the age of the vehicle. The State formula is as follows:

- In the year preceding the designated year of manufacture: 50%
- In the designated year of manufacture: 90%
- In the second year: 60%
- In the third year: 40%
- In the fourth year: 25%
- In the fifth and succeeding years: 10%

## When are Motor Vehicle Excise Bills Sent?

Most people receive their excise bill in February. However, if you buy a car or move into the state during the year, you will receive your first excise tax bill a few months after the car is registered. This bill will be pro-rated for the portion of the year that you own and operate that vehicle in Massachusetts.

If you don't receive a bill, contact the City's Finance Department at 617-349-4220. According to Chapter 60A, Section 2 of Massachusetts General Laws, a person who does not receive a bill is still liable for the excise tax plus any interest charges and penalties that accrue. Therefore, it is the responsibility of the owner to contact the City in the event that a bill is not received or forwarded from a former address.

#### If I Move, What Do I Need to Do?

Where you live on Jan. 1 of each year dictates where your bill will be sent. If you move after that date, you must contact the community in which you resided on Jan. 1 to make sure that you get that year's bill.

## What are the Penalties for Late Payment or for not Paying My Excise Bill?

If the excise tax is not paid within 30 days, interest will accrue on the overdue bill at an annual rate of 12% from the day after the due date. Additional fees of up to \$64 may be added to an unpaid excise bill. If the bill is not paid within a year of issue, the City will notify the Registry of Motor Vehicles and the

owner will be unable to renew the car's registration and/ or renew a driver's license until the bill has been paid.





A publication of the Office of the City Manager, City of Cambridge 795 Massachusetts Avenue • Cambridge, MA 02139 617-349-4300 • cambridgema.gov Newsletter #1

PRESORTED STANDARD **US POSTAGE PAID** BILLERICA, MA Permit No. xx

#### **ECRWSS Resident Postal Customer** Cambridge, MA

### Investing in Sustainable **Transportation**



#### Tax Related Questions or **Need More Information?**

**Property Value Information:** Assessing Department, 617-349-4343

**Tax Bill Information:** 

Finance Department, 617-349-4220

**Expenditure/Revenue Information:** Budget Office, 617-349-4270

**General Information:** 

City Manager's Office, 617-349-4300

## Affordable Housing



#### **Important Meeting Dates**

September 2015

City Council votes on classifications as part of the tax rate process

October and November 2015

Community Q&A meeting scheduled at various locations



Cambridgema.Gov



## Connecting to **Human Services**



**Upcoming Mailings Dates** 

October 2015

2nd Tax Newsletter mailed

FY16 Tax Bills mailed

November 2015

**Exemptions Newsletter mailed**