Gianetti, Lee

From: Gianetti, Lee

Sent: Tuesday, May 17, 2016 10:01 PM

To: Gianetti, Lee

Subject: Broadband Task Force Meeting

Attachments: Combined Feedback.pdf; Cambridge Broadband Report 1st DRAFT 4.8.16.pdf

Hi all,

I am looking forward to seeing you tomorrow night at 6pm. We will be meeting in the Ackermann Room on the 2nd floor of City Hall.

Attached is the feedback that I have received from a number of task force member regarding their thoughts on next steps (you all were included on the original emails). One of the PDF's is a markup of the Tilson Draft report and the other contains the feedback from Ben, Saul and Jay.

Best, Lee Gianetti

Findings and Next Steps

- A scientific survey of Cambridge households found that Cambridge residents and businesses are, overall, well served by its broadband providers, though there is much room for improvement.
- Virtually every household and business has access to at least one wired broadband provider.
- Almost every household that wants broadband already subscribes to it, with 95% of households having service. Including those with cell phone only data service, 99% have some level of broadband service.
- Comcast is the provider for 83% of users, with Verizon DSL or FiOS accounting for most of the remainder.
- About two-thirds of households surveyed felt that their Internet service was of average or better value.
- Only 5% of city residents—based on the survey—are frequent users of public Wi-Fi. Another 16% use it "occasionally."
- More residents considered "reliability" of greater importance than the cost or the speed of the service.
- Slightly more than half the respondents would be very or somewhat willing to pay more for faster service.
- According to outreach efforts, business and institutional users in Cambridge generally
 have the service they need directly from third party vendors. There is no evidence that
 they are leaving Cambridge or not locating in Cambridge due to data service issues.
- Dozens of municipalities have implemented their own broadband service, often including cable TV. There are many permutations of ownership and control, ranging from totally municipally owned and operated to ownership of the underlying backbone with private ownership and control of actual premises connections and the provision of services.
- Motivation for municipally financed systems include the need to wire areas that private
 providers have neglected to bring service into, to create better services in order to attract
 business to the area, to offer services at lower prices than existing providers.
- In the overwhelming number of cases where the local government has been successful in creating a municipally owned broadband entity, the municipality had already owned the electric utility, which provided ready access to conduit as well as operating experience and efficiencies in financing, billing and account management for the add-on broadband service.

Considerations going forward

The Tilson report has presented alternative scenarios for the range of network configurations Cambridge might consider, with its final recommendation being a limited build of a dark fiber network, managed and operated by private partners.

If Cambridge businesses, institutions and residents already have universal broadband service, what might be the rationale for adding a municipally-financed and owned infrastructure and possible service?

- Would having a competitive provider create the environment for faster, cheaper, more innovative services from incumbent providers?
- Could a municipally-owned alternative be better positioned to offer superior service to income-eligible households at lower costs?

Questions for Economic Analysis

Not incorporated into the Phase I project is any economic analysis of the report's recommendation or any other option. The Task Force cannot recommend this or any other option without consideration of the economics involved. This includes not only the cost, which is likely the most easily estimated. The viability of any plan would require factoring in such unknown variables as:

- At different pricing levels, what would be the "take rate" for a second provider? This would affect the revenue and thus the capability of a new entity, if government financed, to repay any bonds and cover operating costs.
- How the incumbent players, particularly Comcast, would respond to a competitive player. This may include desirable changes such as accelerating system improvement or lowering prices. Yet such responses may thus undercut the economic assumptions underlying the take rate and revenue projections for the municipal system.
- The shape of evolving technologies. The next generation of wireless broadband, referred to as 5G, is expected to have realistic speeds of 10 x the everyday rate of the current wireless, LTE. This would make it competitive with one gigabit service that is considered the bandwidth that is desirable for new wired services. Some industry experts also believe that with the spectrum becoming available for 5G and other advances, the capacity of 5G systems, particularly in high density locations such as Cambridge, could erode the economic need for strict data caps that today make wireless broadband less attractive as an alternative to wired service. Any substantial building of plant and equipment that Cambridge would choose to undertake at the end of this study process will likely be coming on stream no sooner than widespread implementation of 5G is expected.
- Can a stand-alone data-only service reasonably compete with existing services that bundle video and data services together over a plant that has similar costs? The pricing of so-called "double play" (Internet and video programming) and "triple play (adding landline telephone) highlight the marginal pricing model. That is, incumbent players are increasingly pricing the Internet portion of the service as a small premium over video only. Thus, would a household that wants to keep any sort of video lower combined cost if buying Internet from a municipal provider and video from the incumbent video and data provider.
- Should a municipally-owned data broadband service also offer video program—that is, what we call cable TV? Given that the largest portion of the cost of such services is the cost of the programming that must be licensed (e.g., ESPN charges roughly \$5 per subscriber per month). Even the over the air "free" broadcasters are now charging

Ben Compaine

monthly fees. Thus, could Cambridge negotiate license fees that are lower or even equal to those negotiated by much large customers of the programmers such as Comcast?

- How large a role does "profit" play in the prices households now pay for data and video services? In most cases, nonprofit entities have only a small cost advantage by eschewing profit margins. For example, Comcast had a net profit in 2015 of just under 11%. This includes the NBC and Universal studios operations. Thus, eliminating an 11% profit from a bundle of services for which for-profit entity charges \$70, the breakeven price might be \$62. Would that savings warrant the risk of investing in a competing system?
- Are there other programs short of building physical plant that could achieve the goal of providing quality broadband to the relatively small number of households that have economic need? Are there models from existing Cambridge Housing Authority programs that could be extended to data services?

These and similar economic questions should be addressed in the next phase of the Broadband Task Force study to be able to make more informed recommendations about the shape of broadband in Cambridge in the coming decade.

Cambridge Broadband: Thoughts Related to Tilson Report

- The Tilson study suggests that Cambridge residents are generally satisfied with the broadband service available from Comcast and Verizon.
- Given broadband pricing, it seems poor Cambridge residents pay a high proportion of their income to communication and entertainment services, including Internet.
- The cable company bundled service price structure essentially sets a high floor for any service in the bundle (which may or may not be artificially high) and makes each additional service a relatively low marginal cost.
- Assuming that residents also want television service, any municipal Internet service would have
 to match or undercut the marginal cost to subscribers for Internet-only service from Comcast or
 Verizon—while also being faster and more reliable—to be attractive to them. Otherwise,
 municipally provided broadband would have to offer competitively priced bundled services of its
 own to achieve a reasonable take-rate.
- Cambridge residents don't seem particularly dissatisfied with the broadband options available to them.

From the Cambridge Housing Authority's perspective.

- CHA wants to ensure its residents have access to quality high-speed Internet, at reasonable cost.
- CHA is not yet convinced that it could be a quality provider of high-speed Internet service, at reasonable cost, given that to do so requires:
 - 1. The capital cost to prepare developments for per-unit high-speed Internet service delivery;
 - 2. The recurring cost to maintain per development network infrastructure;
 - 3. The recurring cost to provide customer to residents in support of broadband Internet service.

Suggestions for a Phase II

- 1. Analysis of cost to provide broadband Internet service to public housing residents, inclusive of capital costs, customer service and maintenance.
- 2. Analysis of the potential revenue to the City from a dark fiber rollout at various points of scale.
- 3. Analysis of cost to provide "lit" broad band service to residents, along with revenue projections.
- 4. Analysis of cost to provide video services in addition to Internet, assuming that they will be required in order to achieve accept take rate.
- 5. A survey of public housing residents to get an impression cable TV penetration in our developments, and which bundled services they use. This could be something CHA takes on on its own, or in conjunction with Tilson.

I also think it could be useful to see a "where are they now"-type look at the state of municipal broadband roll-outs in cities similar to Cambridge.

Homepage



Unfinished Fiber Optic Cable Connections, Mass Ave and Albany Street

The Path To Municipal Broadband In Cambridge

Part 1: Where We Are

Cambridge has been interested in controlling its own media destiny since the early 1980s when a <u>referendum</u> calling for a city-controlled cable TV system was defeated by 38 votes. Those interests lay dormant for over the three decades until a perfect storm of events reignited them:

- Comcast, the predominant internet and cable TV provider for Cambridge, <u>bought</u> NBC/Universal, raising concerns about further media consolidation
- Verizon, a secondary internet provider to Cambridge, won a Federal court <u>decision</u> striking down the FCC's "network neutrality" rules, heightening concerns about the power of a consolidated media landscape
- Susan Crawford, a Harvard Law professor and Cambridge resident, published "Captive Audience," providing academic respectability to the argument that the market for broadband services had failed and that cities should invest their own resources to build municipal fiber optic networks

It was into this environment that Cambridge City Manager Richard Rossi appointed a <u>Broadband Task</u> <u>Force</u>, charged with looking at the options Cambridge had for broadband.

A Less Than Perfect Process

The process the Task Force engaged in has been less than perfect. The Task Force had to fill its own time while the City went through the bureaucratic steps of hiring a expert consultants. Once on board, the consultants—the highly regarded <u>Tilson</u>—seemed as hamstrung by constraints as the Task Force. Public engagement was minimal. Meetings were barely attended by residents. Tilson didn't seem to actually hear and accept feedback by Task Force members. And, as their draft report started to be provided, it came in pieces that made it difficult to absorb and provide responses.



Nonetheless, Tilson gathered critical information about the broadband marketplace in Cambridge, about pricing and availability. The conclusions are straightforward. For most residential customers, broadband comes from Comcast or through the much slower Verizon DSL. For enterprise customers—large businesses who can afford it—have many options. Smaller businesses have fewer. The Cambridge broadband marketplace isn't healthy, and, with virtually no competition, there's little incentive for it to get better.

An Unpopular Recommendation in a Difficult to Understand Report

The report, in its draft form, is unwieldy, structured poorly, and uses too many words. It ties itself in knots trying simultaneously to assess the various business models, financial arrangements, and operating assumptions while sorting out options.

Tilson, constrained by the scope of work in the consultant agreement, outlines three options, what it terms as small, medium, and large. The Task Force was never happy with this framing. The "small" option is a very limited step towards providing broadband to those in Cambridge Housing Authority buildings. The "large" option is a full municipal broadband buildout. The "medium" option, the obvious compromise option in this sort of framing, is one that no one on the Task Force really likes, and most think won't be successful.

The "Medium" Option



Consultant Recommended Network Build

The option recommended by Tilson is for the City to build a core fiber optic network and leave it to third parties to extend that network to actual households and businesses in Cambridge. Tilson, itself, doesn't really have the conviction of its recommendation, saying that, before it starts down this path, Cambridge should solicit the interest of third parties and make sure there actually is someone else to finish the work. It is an option in which Cambridge may not be able to control its own destiny.

One way to look at this option is that the City would be partially subsidizing those third parties, by taking on construction of part of the network. It's certainly true that, given enough subsidization, third parties would find network construction and operation profitable. It would, however, be far more transparent for Cambridge just to write the subsidization check, understand exactly for what it's paying, and negotiating for what it gets in return.

This recommendation is clearly designed to be a low-risk, hedged option, letting the City take a slow, incremental approach. It seems fair to observe that Tilson never quite "got" Cambridge, a city with enormous fiscal resources, which it wields to build <u>award winning libraries</u> and <u>net-zero carbon emission schools</u>, all the while emphasizing low taxes and a fiscal responsibility that has garnered it a <u>AAA credit rating</u> for over 15 years. Cambridge may be cautious, but when it decides to act, it is often quite bold.

The Business Model Conundrum

One of the complicating factors in delivering a concise, useful report is Tilson's desire to provide a variety of options to Cambridge across a number of different elements of a networking project. These options don't have bright lines separating them; they're a matter of terms negotiated between Cambridge and third parties. The richness of possibilities is here is a sign that the broadband space is lively, but it's also confusing.

On one end of the spectrum, Cambridge could build, own, and operate a broadband network on its own. On the other end, Cambridge could rely on another party—call it NotComcast—to build, own and operate a fiber optic network. Rather than exploring all the possible options, a process that quickly gets one into the weeds, one can put together a plausible set of business models for different parts of a broadband project and system:

- **Build.** Building a fiber optic network is a well understood process, something industry has been doing for over a decade. You raise the money, hire consultants to design it and contractors to build it. Cambridge, as a municipality with a AAA credit rating, can raise money less expensively than a third party, can take more time in paying it back, and would, in the end, hire many of the same consultants and contractors as any third party. Cambridge can do this more cheaply than a third party
- **Own.** If Cambridge is building the fiber optic network, it should own it. Ownership comes with responsibilities, but owning the streets, the water and sewer systems, the traffic and street lights,

- come with similar responsibilities. And Cambridge, for its internal purposes, owns a smaller fiber optic network. The difference here is a matter of scale, not skill.
- Operate. Current "best practice" is for a municipality to operate a network as "dark fiber" openaccess network, allowing any third parties to negotiate access, provide their own electronics, and offer services. If residents want a fully municipal system, they could organize a resident coop to provide services. If Verizon wanted to offer FIOS, they could as well.

For each of these, if Cambridge wishes to pay less than the full cost and assume only a portion of the risk, it can seek partners who will share in that cost and risk. In return, Cambridge would have to surrender at least some control and share in the benefits, including revenue, of a fiber optic network. For all the words Tilson uses, these are the tradeoffs across all the options.

The willingness of private partners to put up their own capital and take on risk is an important marker, a sign that broadband can be a viable business. This is critically important for cities with limited resources and need the help of private capital. Cambridge doesn't and should pursue a path that leads to a full municipal broadband system.

But what is that path to municipal broadband. Part 2 of this series will propose what Cambridge should do next.

The author is a member of, but not speaking for, the Cambridge Broadband Task Force.

Previous articles on the Cambridge Broadband process can be found here, here, here, here, and here.

Some rights reserved by the author. **TechBroadbandCambridge**

• BlockedUnblockFollowFollowing



Saul Tannenbaum

Citizen Journalist, Activist, Instigator, Publisher: http://Cambridgehappenings.org, a #CambMA news aggregator

Don't miss Saul Tannenbaum's next story BlockedUnblockFollowFollowing

Saul Tannenbaum

Homepage

The Path To Municipal Broadband In Cambridge



Part 2: A Municipal Broadband Feasibility Study

<u>Part 1</u> of this series reviewed the Cambridge Broadband Task Force process and the recommendations provided in a draft report of from Tilson, the consultants hired to assist the process. Part 2 provides an alternate recommendation, that Cambridge should proceed to a detailed feasibility study for a municipal broadband project.

Municipal broadband for Cambridge enjoys wide support. All nine sitting Cambridge City Councilors are on record as supporting investment of Cambridge resources to build a broadband network. Further, they're on record supporting the use of those resources to provide broadband "regardless of the ability to pay." Anecdotally, one finds that even Cambridge Republicans support municipal broadband, even volunteering that a tax increase to pay for it should be considered. This shouldn't be a surprise. Building its own broadband system is something that Cambridge, credited with the creation of the internet, home to leading educational institutions and entering its second industrial age, just does. And, by confronting digital inclusion as a primary goal of a broadband project, Cambridge can lead the way in uniting technical progress with social justice goals.

Tilson, in its draft recommendations, doesn't advocate for municipal broadband for reasons it does not explain. But, in its analysis of options, it provides a basis for judging whether a municipal broadband system is realistic. Cambridge, in its <u>5 year capital plan</u>, includes approximately \$140,000,000 each for a new school campus and sewer improvements. Tilson's estimates for broadband range from \$123,000,000 to \$187,000,000. Municipal broadband, at first glance, falls within the range of civic investments that Cambridge carefully, albeit routinely, makes.



Tilson's estimates for municipal broadband construction costs

A Municipal Broadband Feasibility Study

For all the data, frameworks, and case studies provided in the draft Tilson report, it does not answer what's come to be a the key question: Can Cambridge build a municipal broadband system and make it a success?

While the investment in broadband is within the ballpark for a school or sewer investments, a critical difference is that Cambridge has extensive experience in building and operating schools and sewers. It has only very limited experience in building a fiber optic network, and needs to scale that knowledge dramatically.

One of the core weaknesses of the Tilson report is that it was asked to do too much. In an attempt to analyze everything, the report ends up concisely analyzing nothing. The next phase of planning should, instead, be completely focused on one option, municipal broadband. To assess its feasibility, the best possible municipal broadband plan should be written and its assumptions documented. The Tilson report doesn't even begin to model revenues, doesn't assess the question of whether a municipal system should include both cable TV and telephone service, doesn't talk about price, and doesn't talk about the the process of acquiring customers. All of these elements need to be assessed to develop a plausible economic case for building a municipal system.

A Framework For Planning

In keeping with the spirit of focus, a planning effort should adopt a set of principles to narrow its choices. These principles should include the following:

- A fiber optic broadband network is basic infrastructure, necessary for Cambridge's future.
- Cambridge should build that network as a municipal project.
- Cambridge seeks a network that is available to all, regardless of the ability to pay, and whose priorities and policies it controls.
- Unless the technology and competitive environment changes, the plan should provide a symmetric
 gigabit, fiber-to-the-premises network, operated by the City as an open dark fiber network, with
 vendors providing retail services to City residents and businesses. This is not meant to preclude a
 municipally operated network, but seeks, for analytic purposes, to separate construction and
 ownership, from operation.
- Broadband implementation will be segmented in phases in order to mitigate risks, allow the city to build internal capacity to manage and oversee this effort, and provide natural pauses in order to assess technological, competitive and other changes that might modify Cambridge's plan.
- The first phase should prioritize:
 - Access to broadband for economically marginalized communities, including CHA housing and other affordable housing
 - Projects in the city that would otherwise have to build their own telecommunications capacities, for example, centralizing control over traffic signals
- In considering relationships with vendors and possible partners, the emphasis should be on local control, acknowledging that this places greater risks and costs on the City.

This planning effort needs to be well resourced and include broad public outreach. It needs to meet people where they are, whether that's schools, universities, public housing, large employers, or the Cambridge Innovation Center. A municipal broadband system will find its maximal value only if the community and stakeholders are ready to use it in transformational ways. The planning process should be part of that makeready process.

Cambridge should rapidly finish its current Phase 1 planning and move, expeditiously, to this Phase 2, a municipal broadband feasibility study.

But What About Wireless?

It's impossible to talk about a wired broadband system without noting the advancement of wireless technologies. These include systems like <u>Starry</u>, which deploy older wireless technologies in new ways, and <u>5G</u>, the wireless technologies expected to be deployed cell phone carriers. The Task Force has been urged to, like Wayne Gretzky, <u>skate to where the puck will be.</u>

"Predictions are hard, especially about the future."- Neils Bohr or Yogi Berra

One thing that's true for these technologies is that they are unproven, that there's no deployment at all at scale. One other thing that might be true is that, over the course of a municipal broadband project, those technologies prove ready to face the test of the marketplace and either succeed or fail. If they succeed and provide a true replacement for a fiber optic broadband system, Cambridge might have spent needlessly. If they fail, Cambridge will look wise in having not succumbed to what will be seen as hype.

But the questions to ask about 5G wireless is not whether carriers are going to be putting up a lot of 5G antennas. They almost certainly will. Instead, one should look at what the barriers to actual adoption will be. All current mobile devices would need to be replaced by 5G capable devices. How will desktops and laptops connect? What are the business models for accounts? Will there be data caps? Will carriers seek revenue maximization or broad deployment?

Fool me once, shame on you. Fool me—you can't get fooled again.—George W. Bush

A bet on 5G is not just a bet on new technologies. It's a bet that the marketplace of wireless is going to create set of business practices that will align with Cambridge's goals for a local broadband network. That was a bet that the nation made when regulations for cable based internet were promulgated in the 90s. Our Comcast monopoly, as well as the nation-wide market failure, is a legacy of trusting the communications industry to have the best interests of communities at heart. One certainly needs to skate to where the puck will be, but what may be most important is redirecting the puck's trajectory to one that's more favorable to Cambridge.

The next meeting of the Cambridge Broadband Task Force is May 18th 6:00 PM, in Cambridge City Hall's Sullivan Chamber.

The author is a member of, but not speaking for, the Cambridge Broadband Task Force.

Previous articles on the Cambridge Broadband process can be found here, here, here, and here.

<u>Some rights reserved</u> by the author. <u>TechInternetCambridge</u>

BlockedUnblockFollowFollowing



Saul Tannenbaum

Citizen Journalist, Activist, Instigator, Publisher: http://Cambridgehappenings.org, a #CambMA news aggregator

×
Don't miss Saul Tannenbaum's next story
BlockedUnblockFollowFollowing



Saul Tannenbaum

Municipal Broadband Study for the City of Cambridge, Massachusetts



Submitted to: The City of Cambridge, MA

Prepared by:

Tilson
245 Commercial Street, Suite 203
Portland, ME 04101
Phone: 207-591-6427

E-mail: <u>broadband@tilsontech.com</u>

Contents

1.	Glossary of Terms	2
2.	Executive Summary	3
3.	Introduction	4
	City of Cambridge Broadband Goals	4
4.	Existing Broadband Services	6
	Carrier Offerings Summary	6
5.	Community Outreach Sessions Analysis	21
	Outreach Session #1 – Residential Community	21
	Outreach Session #2 – Business Community	22
6.	Survey Results	24
	Key Findings	24
7.	Defining the Service Gap	33
	Affordability and Equity	33
	Choice and Competition	34
	Supporting Entrepreneurs and Small Businesses	34
	Innovation and Excellence	
	Local Control	35
8.	Business Models	36
	Capital Cost Strategies	36
	Operating Responsibilities and Capital Strategy Models	38
	Capital Cost Strategies and the Task Force's Goals	40
	Operating Models and Responsibilities	42
	Operating Models and the Task Force's Goals	47
	Funding and Financing Models	49
9.	Fiber Designs and High-level Cost Estimates	51
	Existing Facilities and Conditions	51
	General Design Parameters	52
	Small Network: Fiber to Cambridge Housing Authority Locations	53
	Medium Network: Multi-Neighborhood Dark Fiber	55
	Large Network: Fiber to All Premises in Cambridge	57
10.	Operating Expenses	59
	Dark Network Operating Costs	59



	Lit Network Operating Costs	60
	Operating Costs for the Capital Models	61
11.	Other Municipal Broadband Projects: Case Studies	63
	Mass-Market Broadband Examples	63
	Targeted Population Examples: Low-Income Housing	72
12.	Lessons Learned from Other Municipal Projects	77
	Know Your Objective(s)	77
	Look for Ways to Build Multiple Value Streams from the Same Investment	77
	Carefully Consider Risks	77
	Understand Demand	78
	Target the Negative Outcomes You Most Want to Avoid	79
	Look for Alignment in Public-Private Partnerships	79
13.	Regulatory and Public Policy Analysis	81
	The Municipal Light Plant	81
	Considerations for Public/Private Partnership	81
14.	Conclusion and Recommendations	83
15.	Next Steps	86
16.	Appendix A: Residential Internet Offerings	89
	Comcast	89
	Verizon	89
	netBlazr	90
17.	Appendix B: Residential Voice Offerings	91
	Comcast	91
	Verizon	91
18.	Appendix C: Wireless Voice Offerings (Postpaid Subscribers)	92
19.	Appendix D: Live Video Broadcast Service Offerings	94
20.	Appendix E: Small Business Internet Offerings	95
21.	Appendix F: Enterprise and Large Business Offerings	97
22.	Appendix G: Outreach Session #1 Issues & Recommendations	98
23.	Appendix H: Outreach Session #1 Voting Results	100
24.	Appendix I: Outreach Session 2	101
	How Better Broadband across Cambridge Supports my Organization (Outread#2)	
	What Is/Isn't the Problem Exercise	102



	Blog Post from the Future Exercise	102
25.	Appendix J: Opinion Dynamics Survey Results	105
List (of Figures	
LISC	51 1 1 gar c 5	
	1: Residential Internet – Highest Speed Offered	
	2: Residential Internet - Cost per Megabit for Highest Download Speed Offered	
	3: Residential Internet - Lowest Price Offered	
_	4: Residential Internet - Cost per Megabit for Lowest Price Offered	
	5: Small Business Internet - Highest Download Speed Tier Offered City-wide	
	6: Small Business Internet - Cost per Megabit for Highest Download Speed Offered	
_	7: Small Business Internet - Lowest Price Offered City-wide	
	8: Small Business Internet - Cost per Megabit for Lowest Price Offered	
•	9: Enterprise Class Internet Providers - Highest Speed Offered	
_	10: Enterprise Class Internet Providers - Cost per Megabit for Highest Speed Offered	
	11: Map of Wicked Bandwidth's Backbone Fiber Network	
_	13: Enterprise Class Internet Providers - Cost per Megabit for Lowest Price Offered	
•	14: Map of Last Mile Solutions and Sunesys Dark Fiber	
_	15: Map of Level 3 and Lightower Dark Fiber	
_	16: Map of XO Communications and Zayo Dark Fiber	
	17: Internet Service at Home & Cellular Data Plans	
	18: Primary Internet Service Provider	
_	19: Value of Internet Service	
•	20: Overall Quality of Internet Service at Home	
_	21: Importance of the quality of Internet Service in Decision to Move	
	22: Recommendation to Improve Overall Internet Services in the City	
Figure	23: Frequency of Using the City's Public Wi-Fi Network	28
Figure	24: Cost of Internet Service	29
Figure	25: Importance of Internet Service Attributes	29
_	26: Internet Download Speed Estimate by Residents	
Figure	27: Willingness to Pay More for Faster Internet	30
_	28: Small Network Buildout	
_	29: Dark Fiber Network Map	
Figure	30: Large Network Buildout Map	57
List	of Tables	
Table	1: Cambridge Telecom Service Offerings Landscape	6
	2: Internet Service Providers in Cambridge	
	3: Sample Participant Responses to State of Broadband	
	4: Sample Participant Responses to Problems with Broadband for Them	
	5: Notable remarks around process and outcomes	
	•	



Table 6: Satisfaction with Overall Quality of Internet Service by Neighborhood	27
Table 7: Ever Telecommuted – by Education, Income and Job Type	31
Table 8: Household Monthly Telecom Services Spend by Income Level	33
Table 9: Operating Responsibilities of Capital Strategies	39
Table 10: Capital Cost Strategies vs Task Force Goals	41
Table 11: Parameters of Operating Models	43
Table 12: Risks Associated with Operating Models	46
Table 13: Local Control and Risk in Operating Models	48
Table 14: How Operating Models Address Other Task Force Goals	49
Table 15: Small Build Option Capital Breakdown	55
Table 16: Medium Build Option Capital Breakdown	56
Table 17: Full Build-Out Capital Costs	58
Table 18: Full Build-Out Capital Costs per Premise Connected	58
Table 19: Small Buildout Indicative Monthly Operating Costs	62
Table 20: Medium Buildout Indicative Monthly Operating Costs	62
Table 21: Large Buildout Indicative Monthly Operating Costs	62
Table 22: ISPs' Low-income Broadband Plans	76



1. Glossary of Terms

Term	Definition
Download Speed	Measured in megabits per second, it is how fast a user can pull data or conduct online activity from the server to their device. Examples include loading web pages and streaming videos.
Last Mile	Components of a network that provide broadband service to an end- user's premises or devices through an intermediate point of aggregation (e.g. remote terminal, fiber node, wireless tower, or other equivalent access point).
Live Broadcast Video Services	Subscription-based television services, usually provided by both analog and digital cable and satellite television.
Middle Mile	Network components that provide broadband service from one or more centralized facilities (e.g. central office, cable headend, wireless switching station, etc.) to an internet point of presence.
Mobile Virtual Network Operator (MVNO)	A wireless communications services provider that does not own the wireless network infrastructure over which the MVNO provides services to its customers.
Open Access	A network management policy by which multiple service providers can offer services over the same physical network.
Point of Presence	A physical location that houses servers, routers and switches, and is an access point to the internet. It allows two or more different networks or communication devices to build a connection with each other.
Take Rate	The percentage of potential subscribers who are offered service that actually do subscribe.
Telecom	The exchange of information over significant distances between two circuits by electronic means. Each circuit contains a transmitter and a receiver.
Throughput	The amount of material or items passing through a system or device.
Upload Speed	Measured in megabits per second, it is how fast a user can send data from their device to others. Examples include sending files via email and video-chatting.



2. Executive Summary

The City of Cambridge's Broadband Task Force engaged Tilson to help it identify a strategy for attaining world-class broadband in the City. Working with Tilson, the Task Force has identified five goals for the eventual solution:

- 1. Affordability and Equity
- 2. Choice & Competition
- 3. Supporting Entrepreneurs & Small Businesses
- 4. Innovation & Excellence
- 5. Local Control

Tilson has conducted an evaluation of current service offerings in Cambridge, solicited residents' input via surveys and public meetings, and worked closely with city personnel in evaluating a range of options.

Tilson has evaluated three potential options for a fiber optic network. Fiber optics provide the greatest bandwidth capability and the greatest potential for coping with technological and user pattern changes. Tilson has examined three levels of fiber-build out through a high-level network design. Each of these potential fiber networks illustrates strategies that the City could pursue, although any ultimate City fiber build-out may depart from these examples in some of the particulars. Each strategy represents a different level of financial commitment, operational responsibility, and adherence to the above goals:

- 1. A "Targeted" build connecting only the 22 premises owned by the Cambridge Housing Authority and providing these facilities with connectivity as an extension of the City's existing fiber optic network. At \$5.5 million, this is the lowest cost solution that represents the least departure from "business as usual" for Cambridge, but does not address all of the Task Force's goals.
- 2. A "Partial" build consisting of a dark fiber platform routing fiber to all neighborhoods in the City, but relying on third party Internet Service Providers (ISPs) to provide services to end users. This is a medium cost option, at \$7.0 million, whose satisfaction of the Task Force's goals would depend on the City's ability to negotiate agreements that satisfy the goals, and on the response of service providers.
- 3. A "Full" Fiber to the Home Network where fiber is run to substantially all premises in the City and services are provided by either the City itself or its designated ISP. This is the highest cost option by far at \$130-187 million, depending on the percentage of premises along the route which are connected. It represents the greatest operating responsibility and greatest departure from "business as usual."

Given the City's limited experience owning and operating a consumer broadband network, Tilson recommends that the City build a limited but expandable initial network and seek partners to use, manage, and operate the network. The City should regard this initial network as a first stage in its efforts and a test of the willingness of market participants to engage with the City on favorable terms and extend and expand on its broadband effort. We recommend that this initial stage effort be kept small enough that operating expenses and a very limited financial return on the capital investment would be tolerable. As the City gains experience owning a network and working with third parties for the network's maintenance and operation, it can embark on a path of controlled expansion in stages, where costs and projections are clearly understood before committing financial resources.



3. Introduction

City of Cambridge Manager Richard R. Rossi appointed a Broadband Task Force to examine broadband service in the City, evaluate the City's internet infrastructure, analyze alternatives for improving the internet infrastructure, and develop potential projects (network designs, specifications, and estimates). The Task Force was established through Policy Order O-9, whereby the "City Manager is requested to appoint a task force composed of experts, residents, the Cambridge Housing Authority, and representative from the local universities charged with developing a municipal broadband proposal for Cambridge, potentially also including extension of city fiber into public housing properties." The purpose of this report is to support the work of the Task Force and to better inform the City about its options for action to address its broadband goals. The analysis and recommendations contained herein are Tilson's, not those of the Task Force.

City of Cambridge Broadband Goals

Tilson worked with the Broadband Task Force to ascertain how the city leaders envision their community when it comes to broadband improvements, and what the specific goals should be in order to achieve that vision. As a result, the Task Force developed the following five broadband goals:
As a matter of equity, broadband should be available to all residents,

- regardless of their ability to pay.

 1. Affordability and Equity. The price of services on the network should be within reach of as many Cambridge residents as possible, and service should be available to as broad a cross-section of the population as possible. Access to service should be without regard to income, size of business, or geographic areas of the city.
- 2. Choice & Competition. Cambridge residents should have a variety of providers to choose from for internet service. Increased competition will result in lower prices for all and can spur better service as service providers compete with each other to attract customers.
- 3. Supporting Entrepreneurs & Small Businesses. The proposed solution should support local small businesses and entrepreneurs. Access to world-class broadband connectivity will empower local businesses to act on a global scale by eroding geographic constraints. It can also attract entrepreneurs to Cambridge, already known as a high-tech city.
- 4. Innovation & Excellence. Cambridge is well-known as a high-tech city and is home to worldleading universities. The solution should provide a platform that encourages experimentation and innovation, thus nurturing new business ventures and attracting further entrepreneurs to a city already known for seeding startups. Pervasive access to best-in-class connectivity can encourage the sort of idea-sharing and communication that are key to achieving and maintaining entrepreneurship and innovation hubs like Cambridge. In addition, an innovative solution will show that the City is forward-looking and committed to investing in its future.
- 5. Local Control: City officials and their designees should play an active role in planning the available services. The City should also retain significant influence over capital investment decisions all including network construction and expansion policy to retain core internet values such as free speech, network neutrality and freedom to connect.

Despite the City of Cambridge's reputation as an innovation hub, it has a highly concentrated telecommunications market with limited competition. Comcast dominates the market with greater than 75% market share in the residential and small business segments, while Verizon, RCN, and netBlazr have limited presences. Other carriers include XO Communications, Wicked Bandwidth, netBlazr, and MegaPath. There is a bifurcation of broadband connectivity in Cambridge, based largely on income: less well-off residents spend a proportionally much larger share of their income on broadband. Broadband is

 $^{^1\,}http://www2.cambridgema.gov/cityClerk/PolicyOrder.cfm?action=search\&item_id=42262$



increasingly seen as a necessity, not a luxury, and this can impose a real hardship on those less able to afford high rates.

In this report, Tilson will provide a comprehensive overview of existing telecommunications services in Cambridge, with a focus on broadband. Broadband, wireline, and wireless carriers will be discussed. The report will then discuss actions taken to date around community outreach and establishing the community's perceived needs, which included a survey. Next, the report will provide a definition of the service gap: lower income residents can experience a significant hardship at the cost of service driven by a less-than-optimally competitive market.

Tilson understands that the Cambridge Broadband Task Force has largely settled on a solution involving a fiber optic network reaching some, if not all, portions of the City. And rightfully so. Deploying broadband via wireless technology in a dense area such as the City of Cambridge will not achieve the desired results. Microwave radio links require a clear line of sight to function at an optimal level when transmitting and receiving signals. With the amount of obstructions in a city environment, these design requirements cannot be met effectively. And the obsolescence of wireless technology is at a much higher rate than that of fiber, while yielding the same or lower throughput speeds. There is a technological lock-in where the existing wireless technology is relevant for three to five years prior to infrastructure upgrades taking effect.

The report will discuss business models of a municipal-scale fiber network, including both capital strategies involving "full" to "targeted" builds, and operating strategies that determine what other parties the City may choose to bring into the network, and how revenues, risks, and costs are allocated among the involved parties. Funding and financing models will also be addressed.

Next, the report will present three main capital expense models and preliminary designs as baseline models from which Cambridge can select and further customize. Termed Small, Medium, and Large, these present progressively larger commitments. The Small build is a targeted option that will reach 22 Cambridge Housing Authority buildings and could function as either an extension of the existing City network or as a quasi-independent network run by a private partner. The Medium build is an example of an infrastructure platform, consisting of a backbone fiber network that reaches all City neighborhoods, but on which service is provided by private operating partners. Lastly, the Large build envisions a Citywide Fiber to the Premise buildout. It is by far the most ambitious option and presents the greatest cost, complexity, and risk. Should Cambridge choose this type of solution, it will almost certainly need to do so with an experienced operating partner. Indicative operating expenses for all three solutions are outlined in their own section.

After discussing the three potential capital models, the report will present case studies of successful (and not so successful) municipal broadband networks, with further highlighted projects supporting low income residents specifically. Case studies highlight the reasons for success or failure of each network, and key takeaways for Cambridge.

The report closes with a discussion of lessons learned from other municipal projects and a brief analysis of the regulatory and public policy aspects around building municipal networks.



4. Existing Broadband Services

The City of Cambridge is a highly concentrated market for residential telecommunications services. Internet, voice, and video services each have two to three providers competing for market share, but the subscriber rates are not similar among them. For small businesses, however, it is a fairly competitive market for telecommunications offerings.

The data in this section were collected at various points beginning in October 2015. Although the data was revisited in February 2016, providers do change their non-promotional pricing from time to time, and may change them in the near future.

Carrier Offerings Summary

As Table 1 illustrates, residents, small businesses, and enterprise customers have some degree of choice regarding plan offerings and pricing.

						Live		
Provider	Residential Internet	Small Business Internet	Residential Voice	Small Business Voice	Wireless Voice & Data	Broadcast Video Service	Enterprise Level Internet	Dark Fiber
Comcast	Х	Х	Х	Х		Х		
Verizon DSL	Х	Х	X	Х				
Verizon FiOS	Limited	Limited	Limited	Limited				
netBlazr	Х	X						
DISH						Х		
AT&T d/b/a DIRECTV						Х		
MegaPath		Χ		X			X	
Verizon d/b/a XO Comm.		x		х			Х	Х
RCN Business		Х		Х				
Wicked Bandwidth		Limited					Х	
Verizon Wireless					Х			
AT&T					Х			
Sprint					Х			
T-Mobile					Х			
Lightower							Х	Х
Last Mile Solutions								Х
Level 3 Communications							Х	Х
Sunesys							Х	Х
Zayo		cc :					Х	Х

Table 1: Cambridge Telecom Service Offerings Landscape

Residential Offerings

Residents in the City of Cambridge have in general three companies to choose from when shopping for internet, wireline voice, and/or broadcast services: Verizon and netBlazr for internet and wireline voice services only, and Comcast for all three services.

It must be noted that Verizon offers two types of broadband services –DSL² and FiOS – that differ greatly in their underlying technologies, capabilities, and reach within Cambridge. Verizon DSL is a city-wide offering while FiOS is limited to the neighborhoods of Cambridgeport, North Cambridge, West Cambridge,

How much of these neighborhoods? It doesn't appear available to more than a few in Cambridgeport.



² Verizon markets its DSL product as "High Speed Internet," as opposed to FiOS.

and Porter Square. Even so, not all households within these four neighborhoods have the option of subscribing to FiOS. Verizon has remained consistent over the years that it has no plans to invest in further FiOS network expansion across Massachusetts. Thus, the residential and small business offerings analysis will include FiOS product offerings, but will not compare them to the city-wide offerings.

Internet

Comcast, Verizon, and netBlazr provide residential internet services in Cambridge. Each of these companies provides a unique product mix based on the type of infrastructure it deploys. Refer to Appendix A to view each company's product offerings and pricing structure. It must be noted that Comcast and Verizon provide package bundles that include internet and phone at the minimum, with a marketing strategy that bundling is a cost savings to the consumer. netBlazr does not offer product bundles, however, and focuses exclusively on providing high-speed internet. Table 2 lists each of the internet providers in Cambridge by their respective target markets.

Business models can be broadly broken down into four main types:

- Cable franchises historically provided broadcast services, but have generally expanded to offer phone and internet service over their existing infrastructure.
- Wireless ISPs provide service via a fixed (not mobile) service that provides internet access to customers who use a compatible wireless modem.
- The Incumbent Local Exchange Carrier (ILEC), is the traditional "phone company" in a given place. ILECs have a service area defined by law and FCC regulations, and are legally required to provide voice service to all customers in their service area who request it. This is also termed as being the "provider of last resort." The ILEC in Cambridge is Verizon.
- Competitive Local Exchange Carriers (CLECs), are alternative providers of traditional phone and data services, but can choose the areas and customers they wish to serve.

Target Market	Business Provider Model		Techr	nology	d	Maximum advertised ownload speed	Maximum advertised upload speed	
Residential	Cable Comcast Franchise		DOCS	SIS 3.0		150 Mb/s	20 Mb/s	
Residential & Small						7 Mb/s	0.75 Mb/s	
Business	Verizon	ILEC	D	SL				
Residential & Small								
Business	netBlazr	Wireless ISP	Fixed v	vireless		50 Mb/s	50 Mb/s	
Small Business	Comcast Business	CLEC	FT	FTTP		150 Mb/s	20 Mb/s	
Small Business	RCN Business	CLEC	DOCSIS 3.0			110 Mb/s	15 Mb/s	
Enterprise	MegaPath	CLEC	_	۲.		20 141 /	2.541./	
Enterprise	Wicked Bandwidth	CLEC Blast!®		CONSTANT GUARD**	~	Download TV shows in seconds,	\$8295/mo	
Enterprise	XO Communications	CLEC > Hide	150 Mbps		XFINITY	upload large files, and multiplay gaming without lag on 6-8 devic at the same time.		
i abie 2: Internet	Service Providers in Camb	oriage		•			Pricing 8	

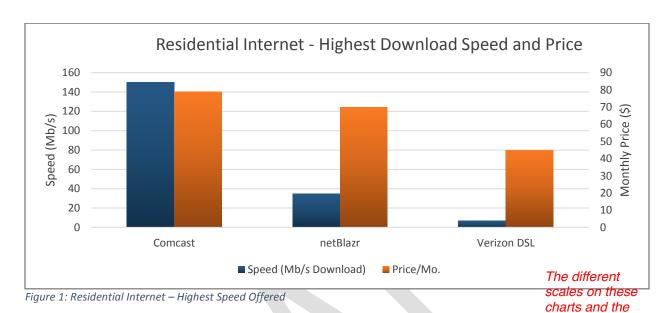
Cambridge residents who are solely interest Package Details: Comcast's "Blast" package that provides up Download TV shows in seconds

· Faster speeds for heavy usage activities

. Enjoy on 6-8 devices online at the same time

This special price is for customers who currently do not subscribe to any XFINITY® services An XFINITY Internet Data Usage Plan may apply.

varying upload speeds. Comcast does not publish guaranteed upload speeds, and states that they will vary from resident to resident. Figure 1 provides a comparison of each company's fastest residential internet download speed offerings and associated pricing. Figure 2 provides a comparison of the cost per megabit for each company's highest speed package.



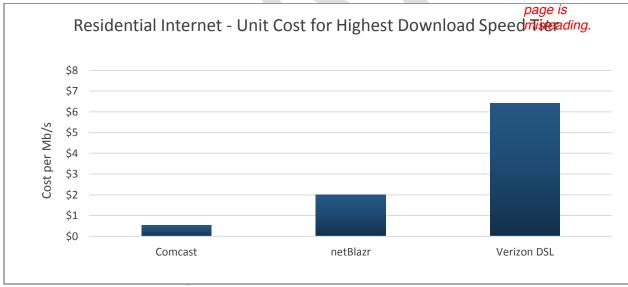


Figure 2: Residential Internet - Cost per Megabit for Highest Download Speed Offered

Overall, Comcast provides the best balance of speed and price, with 150Mb/s download for \$79.99/month. It also offers the lowest cost per megabit of the three. Neither Comcast nor netBlazr require a contract agreement with subscribers on their non-bundled internet service offerings.

Comcast web site shows

Cambridge residents who are solely interested in the lowest price for internet access would subscribe to Verizon's High Speed Internet (DSL) plan for \$24.99 per month. The downside to this package is the speed



ones on the next

limitation of 0.5Mb/s download speed. Per Figure 3 below, the next tier of service by netBlazr and Comcast provides 15 and 25 times more speed, respectively, for a slightly higher monthly cost.

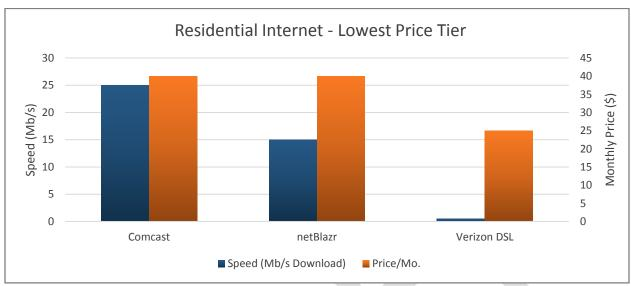


Figure 3: Residential Internet - Lowest Price Offered

Figure 4 provides a comparison of the cost per megabit for each company's lowest pricing tier. Higher speed tiers, perhaps unsurprisingly, reflect a lower cost per unit bandwidth than lower tiers.

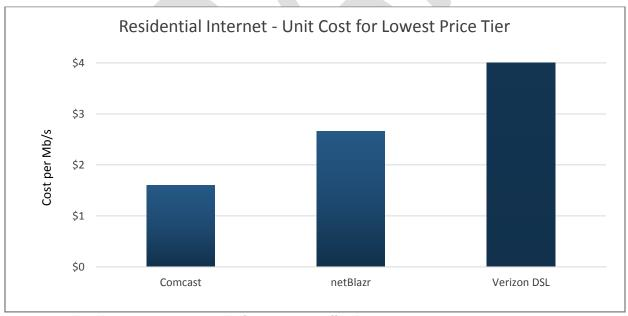


Figure 4: Residential Internet - Cost per Megabit for Lowest Price Offered

Comcast is in the process of deploying a limited fiber to the home product called Xfinity Gigabit Pro. This will provide up to 2 gigabits per second (Gb/s) download speeds to customers within $^{1}/_{3}$ mile of a Comcast fiber line. This limited availability at the outset will expand to a city-wide gigabit offering by 2018, which may or may not be fiber based. Priced at \$299.95 per month and requiring a 2 year agreement, Xfinity



Gigabit Pro further demonstrates Comcast's competitive response to similar offerings from Google Fiber and AT&T U-Verse GigaPower.

Wireline Voice

Both Comcast and Verizon offer hard-wired, residential voice in Cambridge. Each of these companies provides a basic and an enhanced product offering. Refer to Appendix B to view each company's product offerings and pricing structure. It must be noted that independent phone packages from Comcast and Verizon are not the best option for residents; internet and phone bundling would yield a higher value.

Wireless Voice

Tilson analyzed wireless carriers that own physical network infrastructure and not virtual carriers, or Mobile Virtual Network Operators (MVNOs), that contract for capacity on another carrier's network. Refer to Appendix F for a complete list of carriers and their respective phone plans. Subscribing to a wireless carrier's network can provide relatively higher speed internet access, while also obtaining mobile voice, and video through streaming services. Mobile data plans often include caps on the amount of data included, however, with steep overage fees.

Live Broadcast Video Services

Comcast is the sole cable operator in Cambridge. Dish Networks and DirecTV are alternative live broadcast video service options available to residents provided they are willing to forego a hard-wired connection for satellite service. Comparisons cannot be made between these companies, as they have different business models and network infrastructure. For example, Comcast is the only live broadcast video service provider that markets a double play offer. Dish Networks and DIRECTV recommend – or partner with – a third party company for internet and voice bundling solutions. Refer to Appendix D for a complete list of product offerings in the City of Cambridge from each of these cable providers.

Verizon FiOS does not offer live broadcast video services in Cambridge. Its business strategy and marketing efforts focus solely on internet and phone offerings at this time. A FiOS Internet offering is a mark of progress from Verizon's initial strategy of deploying FiOS exclusively in the suburban areas of Massachusetts. But it remains to be seen as to whether a FiOS live broadcast video service play will ever be an option to the residents of Cambridge.

At the time of this report, the pay-tv industry is experiencing an upheaval in how content is delivered to subscribers. Over the top (OTT) video and Streaming Video on Demand (SVOD) – accessible anytime and anywhere – is quickly surpassing traditional scheduled television programming in terms of value to viewers. By 2018, the OTT market will total \$8-10 billion, as 30% of North American smartphone owners now watch full length television shows on their smartphones, and 20% watch full length movies.³ The underlying reality of this shift is that consumer viewing habits have migrated to a "whatever, wherever, whenever" experience, and in turn, have taken control of the content delivery methods that the cable operators used to have. Cable companies' business models are rapidly evolving to allow them to serve content to people via networks they may not control. For example, Comcast offers "Stream TV", a mobile-first IPTV service that focuses on broadband-only customers without impacting their Xfinity internet plans. Cord cutting – subscribing only to internet, but not broadcast services or phone, and instead streaming video online – is becoming the dominant trend in video services.

If this is why no further analysis of voice or television is being done, that should be explicit.

³ Ooyala State of the Broadcast Industry 2016: OTT Moves to Center Stage



Small Business Offerings

Small businesses in the City of Cambridge have varying options for obtaining internet service depending on the desired speed and their allocated telecom budget. There is small business-class internet, providing guaranteed bandwidth, and enterprise-class internet, providing bulk dedicated bandwidth and more specialized services like metro Ethernet. The majority of these internet service providers offer voice services as well, typically through VoIP.

City-wide Internet

The city-wide, small business class-service providers are Comcast Business, Verizon DSL, RCN Business, and netBlazr. Refer to Appendix E for the small business internet service providers' product offerings in Cambridge. It is important to highlight the distinction between "RCN" and "RCN Business." Both are subsidiaries of RCN Telecom Services, LLC, but RCN does not provide residential telecom services in Cambridge. Figure 5 displays each service provider's fastest download speed package, and Figure 6 provides the unit cost for each megabit for this maximum speed tier.

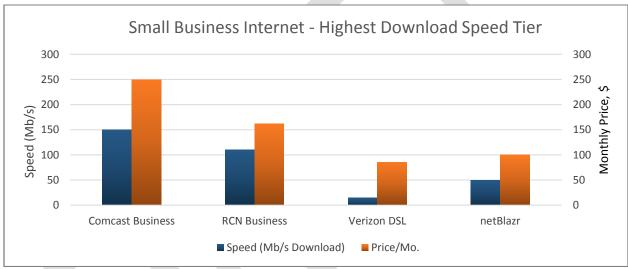


Figure 5: Small Business Internet - Highest Download Speed Tier Offered City-wide

As with residential offerings, Comcast Business provides the fastest download speeds with a 150Mb/s tier. But unlike residential, Comcast requires small businesses to commit to a one year agreement. RCN Business also requires a contract but offers a maximum of 110Mb/s download.



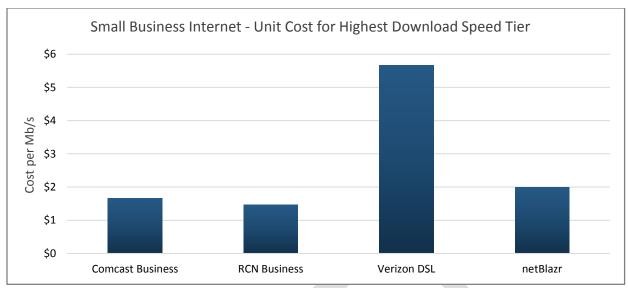


Figure 6: Small Business Internet - Cost per Megabit for Highest Download Speed Offered

Per Figure 7 below, small businesses looking strictly for the lowest price for internet access would select Verizon DSL's "Starter" package at \$29.99 per month. This provides a maximum download speed of one megabit per second, but is far and away the highest unit cost (see Figure 8 below). RCN Business provides significantly higher speeds for a modest incremental cost.

Refer to Appendix E for the small business internet service providers' product offerings, specific to the City of Cambridge.

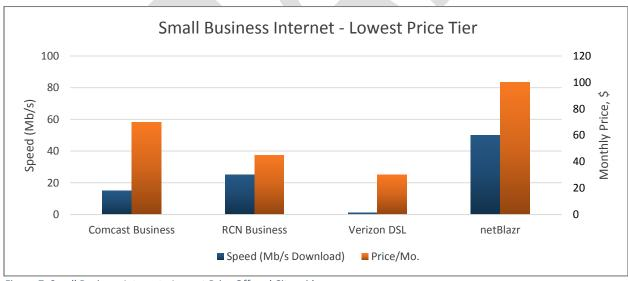


Figure 7: Small Business Internet - Lowest Price Offered City-wide



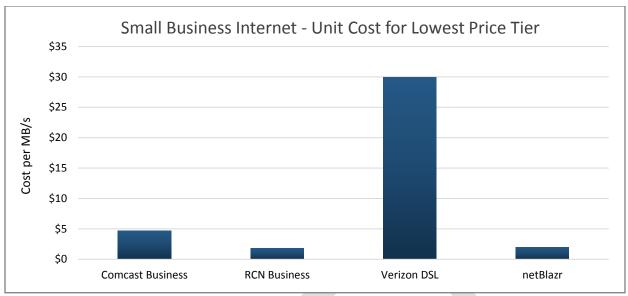


Figure 8: Small Business Internet - Cost per Megabit for Lowest Price Offered

Voice

Voice products for small businesses are offered by the Internet Service Providers, whether it be through VoIP or a physical connection. Though offered as \dot{a} la carte options, phone services are typically bundled with an internet plan due to the cost savings.

Enterprise Class Services

Enterprise internet refers to services specifically targeted at certain large customer types. Customers of enterprise services typically have many users on-site and require dedicated bandwidth. Unlike other service classes, enterprise internet services are designed to use a large proportion of their nominal capacity on average. Thus, enterprise service is characterized by dedicated, reserved bandwidth. This type of service typically requires a Service Level Agreement (SLA) that describes the service ordered, guarantees the throughput speeds, and contains a service restoration clause, guaranteeing response times, should the connection be interrupted. Subscription fees for enterprise class service offerings are significantly higher than other service classes.

Small business offerings via shared bandwidth, on the other hand, do not have these guarantees on throughput speeds, nor do they place as high of a priority on service restoration efforts for individual customers. Most, if not all small business internet offerings include the terminology "up to" when publishing internet speeds to defend against network latency and saturation.

To best understand this important difference in service delivery, let's assume a 10 gigabit core network architecture. For enterprise class internet service, the dedicated bandwidth of 1 gigabit per second is offered at the customer access level, and often at symmetrical speeds. For small business internet service, however, we'll assume that the 10 gigabits per second is distributed at 5 gigabits per second and shared across 50 customers with a disclosure of "up to 1 gigabit per second" at the highest speed tier offering. The concept behind this difference is oversubscription, where the ISP assumes that not all customers will be requiring 1 gigabit per second download speeds at the same time and connects them all to the same switching port at the customer access level of the network. Thus, the aggregate bandwidth is 5 gigabits per second, and the oversubscription ratio is 50:1. But assuming multiple customers are downloading large files at once, that 1 gigabit per second speed that each of them are subscribed to is divided up



amongst the number of customers who are looking to consume that level of bandwidth at that time, causing latency throughout the network.

There are many providers offering enterprise-class internet service in Cambridge, but availability is mostly concentrated in Harvard Square and Kendall Square where the majority of enterprises are located. For simplicity's sake, this section will focus on four providers whose offerings can be taken as generally indicative: netBlazr, MegaPath, XO Communications⁴, and Wicked Bandwidth. The service is custom ordered, and customers are often responsible for the cost of connecting their premises to the provider's network. Wicked Bandwidth and XO Communications both require a fiber deployment into the building, which must be custom installed if not already present for an existing enterprise within the same premises. MegaPath provides long distance Ethernet (often called Metro Ethernet) over copper, and netBlazr provides fixed wireless. In general, advertised enterprise offerings range from 1.5Mb/s to 1 gigabit per second. Higher speeds are possible, and prices are generally negotiated separately for each connection. Figure 9 and Figure 10 show the wide variation in the four providers' fastest download speed offerings and unit price.

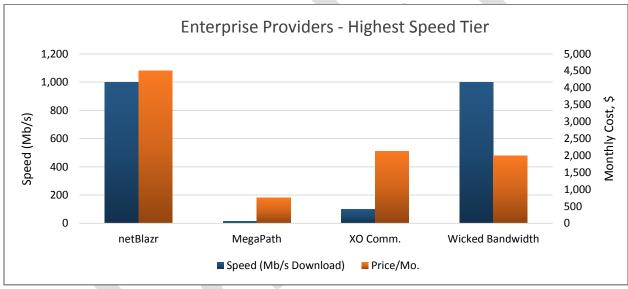


Figure 9: Enterprise Class Internet Providers - Highest Speed Offered

⁴ As of February 2016, Verizon has acquired XO Communications.



Cambridge, Massachusetts Broadband Study

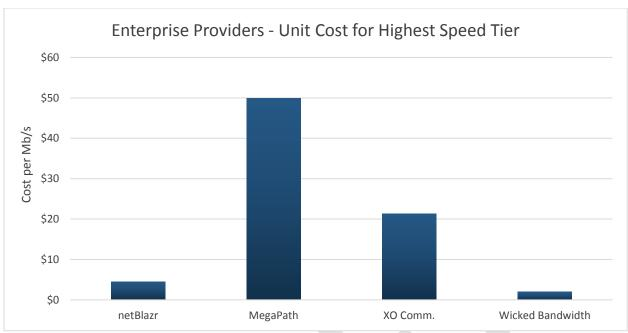


Figure 10: Enterprise Class Internet Providers - Cost per Megabit for Highest Speed Offered

It is also useful to note that providers can have markedly different terms for the same service. Wicked Bandwidth and netBlazr both offer gigabit service. Wicked Bandwidth costs \$2,000 per month and requires a one-time installation fee of \$1,000 as well as a minimum contract of three years. Wicked Bandwidth's backbone fiber throughout Cambridge can be found in Figure 11 below. In contrast, netBlazr's published rate is \$4,499.95 per month, but does not charge for the installation nor require a contract.



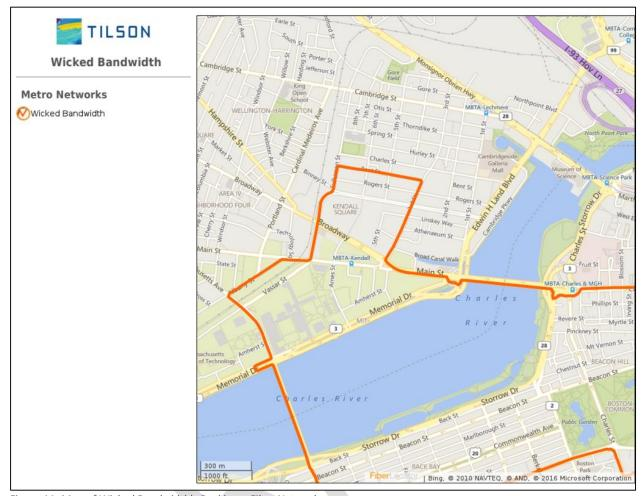


Figure 11: Map of Wicked Bandwidth's Backbone Fiber Network

Institutions and businesses that are interested in enterprise class internet at the lowest price possible have limited options. Typically, enterprise class internet commands a premium rate due to the dedicated bandwidth component of the service. The lowest cost enterprise class internet plan is MegaPath's 1.5 Mb plan at \$64.00 per month, a surprisingly high cost per megabit. As can be seen in Figure 12 and Figure 13, MegaPath's lowest tier offering provides the lowest cost and speed, but not the lowest unit cost of the providers surveyed.



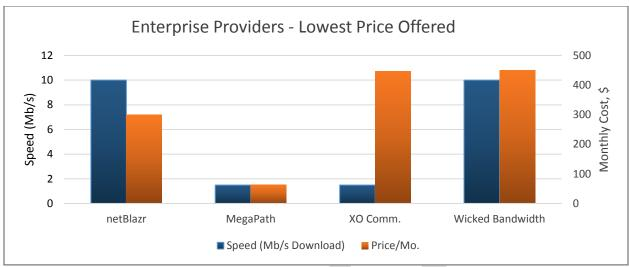


Figure 12: Enterprise Class Internet Providers - Lowest Price Offered

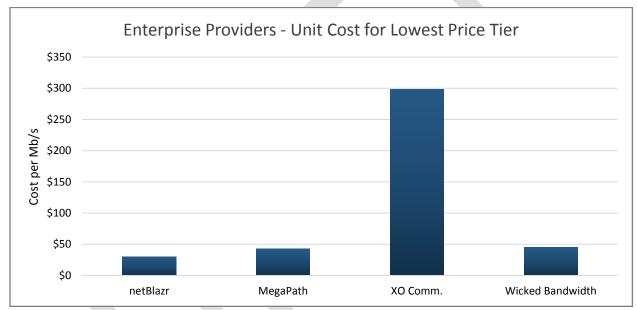


Figure 13: Enterprise Class Internet Providers - Cost per Megabit for Lowest Price Offered

Dark Fiber

Dark fiber refers to the lease of existing fiber strands to enterprises for their exclusive use. The exclusivity can be to the physical strand (the lessee's traffic is the only traffic on the leased strands) or multiple lessees can share a strand, but each has dedicated bandwidth from it.

Point to point connectivity can encompass two main use cases. It can represent connectivity for a large enterprise between its various locations or can be connectivity between two network points of presence for a carrier. These connections can be made over fiber that the enterprise owns or via dark fiber. Dark fiber, in this context, refers to the lease of specified fiber strands. Dark fiber customers lease dedicated bandwidth (individual strands or specified wavelengths on shared strands), often taking the form of an indefeasible right of use (IRU). This is a contractual agreement that allows the lessee the exclusive use of the specified fiber or capacity for any legal purpose. Customers of dark fiber can either be enterprises or network operators themselves seeking to establish a raw connection between their points of presence.



These points of presence could be on opposite sides of a state, country, or ocean. This type of enterprise service is designed to provide direct internet access to end users or to link geographically disparate places on a carrier's network.

Cambridge has several dark fiber providers with varying coverage in different parts of town depending on where their fiber is located. Customers for dark fiber are typically large enterprises that require scalability, high bandwidth, and have the in-house expertise to operate their own network. In addition, dark fiber services are different than standard internet services. Typically, dark fiber providers provide a range of low-level network transport services that establish basic connectivity between various customer locations along the fiber route, and leave it to the customer to actually provide higher level connectivity between the locations. The following are the main dark fiber providers active in Cambridge:

- Lightower
- Last Mile Solutions
- Level 3 Communications
- Sunesys
- XO Communications
- Zayo

Maps of these companies' self-reported fiber routes are in Figure 14, Figure 15, and Figure 16. These are split into three separate maps for readability's sake, since many of their routes overlap. As can be seen from these maps, existing dark fiber infrastructure, and therefore service availability, is concentrated in the southeast portions of Cambridge. Unlike other business connectivity services, dark fiber services are highly customized to the individual customer and locations. Typical parameters include exact services required, bandwidth needs, location of the fiber entrance to each building, and network scale. Prices are highly variable and also depend on costs to build new infrastructure if needed. Dark fiber prices are generally negotiated for each individual solution.





Figure 14: Map of Last Mile Solutions and Sunesys Dark Fiber

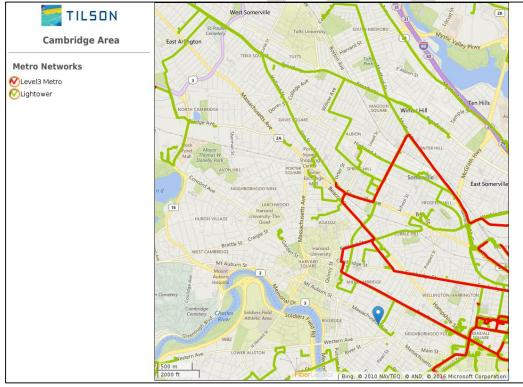


Figure 15: Map of Level 3 and Lightower Dark Fiber



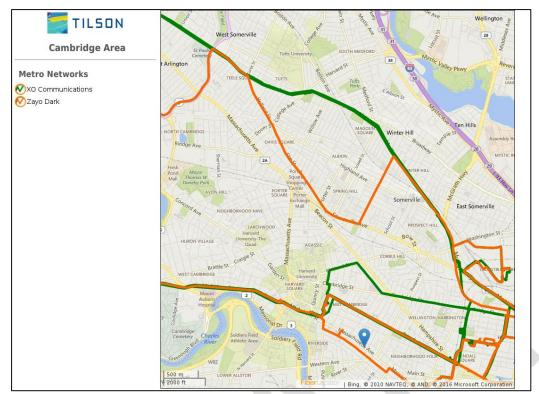


Figure 16: Map of XO Communications and Zayo Dark Fiber



5. Community Outreach Sessions Analysis

Tilson and the Task Force conducted a series of community outreach sessions. This section provides takeaways from and summaries of these sessions.

Outreach Session #1 – Residential Community

Date: October 14, 2015 Location: Cambridge City Hall

The first outreach session consisted of lively discussions by several dozen residents of the City of Cambridge in regards to their broadband internet needs. Though most participants identified as solely residents, there were a few who were both residents and small business owners. The community input forum began with a brainstorming session centered on the following question: "What about broadband service in the City of Cambridge do we want to see improved?" A synthesis of participants' responses includes:

- Affordability
- Choice and competition
- Local control
- Innovation and excellence
- Supporting employers and small businesses

Next, participants formed affinity groups around these issues based on each individual's primary interest, and proceeded to discuss ideas and follow-on thoughts in each interest. Refer to Appendix G for the various inputs within each of the affinity groups. Following a thorough discussion on the impacts of these issues in Cambridge, a volunteer from each affinity group reported to the larger group about the issue clusters, recommendations, and their impacts on the community.

The session ended with a prioritization exercise, where the participants voted on final recommendations. Participants were given 3 colored dots to cast multiple votes based on their affiliations. Voter classifications can be found in Appendix H. Virtually everyone agreed that existing offerings were not satisfactory given the cost and low quality of both broadband service and customer service. A majority agreed that the City should play a major role in improving the state of broadband access to its residents. Refer to Appendix H for a complete breakdown of the recommendations and votes cast.

Aside from competition and choice, many residents also expressed frustration at a perceived lack of affordability of internet access, with significant support for increasing affordable internet access to low-income residents. Though Comcast currently offers an "Internet Essentials" program that targets this demographic, people expressed their belief that this program is not working effectively due to somewhat tight restrictions in eligibility. In summarizing and concluding the forum, residents voiced their opinion that a municipal, government-funded broadband network could address these issues.

The session concluded with participants' feedback on their experience within the session and their takeaways from interacting with other residents in the Cambridge community. Many participants believed that the City of Cambridge should own and manage its own broadband network to address the existing equity and autonomy issues.



Outreach Session #2 – Business Community

Date: October 15, 2015

Location: Cambridge Innovation Center (C.I.C.)

The second outreach session consisted of a diverse group of 15 professionals from Cambridge businesses and institutions. In attendance were representatives from Lesley University, Novartis, Microsoft, local entrepreneurs, City representatives, and Cambridge Public Schools among others. The first group exercise, "Broadband Brainstorm", had the participants address the following question: *How does better broadband across the City of Cambridge support my organization and its work?* Participants provided a diverse set of answers, including examples like these:

- Supports economic development and City's leadership in the tech economy
- Opportunities to collaborate with K12 schools
- Addresses digital divides (economic & geographic)
- Colleges are more attractive to students
- Supports quality of life
- Makes properties more marketable
- Access to great infrastructure without multiple digs
- Addresses City's affordability issues for residents
- More affordable options for business & institutions
- Applications—cloud apps, smart buildings, sensors, video, "homework at home"

Refer to Appendix I for the complete list of responses from the participants in regards to this question. Following the brainstorming session, participants formed into two groups to address the following questions:

- What is the problem with broadband available to my organization?
- What isn't the problem with broadband available to my organization?
- What is the problem with broadband available across the City as a whole?
- What isn't the problem with broadband available across the City as a whole?

Table 3 and Table 4 below provide a range of participant responses to illustrate the diverse feedback to these questions.

Is the Problem	Is Not the Problem
Poor competitive choices	Comcast raising speeds without raising prices
Lost opportunities when digging up streets	Use of city conduit (if available)
Wi-Fi quality in many public spaces	Kendall and Harvard Square Wi-Fi Collaborations
Planning for fiber and conduit in new construction	High demand for great broadband

Table 3: Sample Participant Responses to State of Broadband

Is the Problem	Isn't the problem
Inconsistent levels of access to best service	Metro A Loop connectivity to Summer St.
Access to conduit between locations in the City	Good fiber options in some locations
Upload ability	Working with the city
Number and diversity of devices	Basic broadband access
1 Summer St. vulnerability	Kendall and Harvard Square Wi-Fi collaborations

Table 4: Sample Participant Responses to Problems with Broadband for Them



Refer to Appendix I for the complete list of participant responses recorded in both groups for each of the above questions.

City-wide, the existing broadband offerings to small and mid-size organizations are limited in scope, and the costs are not aligned with the quality of service. But in locations where fiber is present, internet speeds are suitable for organizations and are not a problem. In addition, the current collaboration between the City, MIT, and Google to provide Wi-Fi in Kendall Square is a high visibility project that can potentially serve as the model for other deployments around Cambridge.

A group exercise entitled "Blog Post from the Future," produced interesting remarks from the participants regarding how they envisioned their future selves would describe how better broadband arrived in Cambridge three to five years from now. Table 5 below provides notable remarks around process and outcomes.

Process	Outcomes
"City talked to carriers and business partners to find out what they wouldn't do regarding broadband offerings."	"Public utility: City-owned conduit"
"Decided appropriate role for City."	"Decided that this was infrastructure with limited private business case."
"A comprehensive plan was made."	"Services that are more reliable and of higher quality."
"Broadband plan with multiple service levels."	"Broadband access regardless of users' ability to pay."
"Collaboration amongst public schools, private universities, providers, and local businesses (small, medium and large)."	"Students have better, more equal opportunity at success."
"Presented a compelling business case to carriers / business partners."	"Better employee recruitment."
"Spent time talking to residents and businesses alike regarding digital divide."	Competitive pricing has lowered costs to residents

Table 5: Notable remarks around process and outcomes

Refer to Appendix I for the complete list of participant responses recorded in both groups for the "Blog Post from the Future" exercise.

The session concluded with participants' feedback on their overall experience within the session and their takeaways from interacting with other business professionals on the topic of broadband internet in the Cambridge community. Many participants remarked that with the collaboration between the City, private institutions, and large organizations, a city-wide, scalable broadband network can be made possible.



6. Survey Results

Opinion Dynamics, a full service market research firm with headquarters in Waltham, MA, conducted a telephone survey with 403 households of Cambridge between October 15, 2015 and October 31, 2015. There was a margin of error of ±4.8% at the mid-range of the 95% confidence interval. The objective of the household survey was to collect the residents' views on telecom services – internet, voice and live broadcast video services – offered in the city. This method of surveying achieved statistical randomness in identifying:

- i. What service residents are currently using and how much they pay;
- ii. An assessment of the adequacy of current service, with a focus on the quantity and distribution of unserved and underserved residences;
- iii. Service option residents would like to have to meet their current and projected needs;
- iv. Resident willingness to pay for improved broadband service

There were many key findings and interesting statistics, which will be explained in this section. Refer to Appendix J for the Opinion Dynamics Survey Results.

Key Findings Census data showing fewer households connected should also be presented

383 households, or 95% of all households who participated, have internet access at home (excluding cellular data plans). And when comparing in-home internet access to mobile data plans, we find that just 7% of households only subscribe to mobile data plans. A side-by-side comparison of these results can be seen in Figure 17 below. In a 2015 national survey by Pew Research Center, 67% of households have adopted broadband internet.⁵ At 95%, Cambridge far surpass***

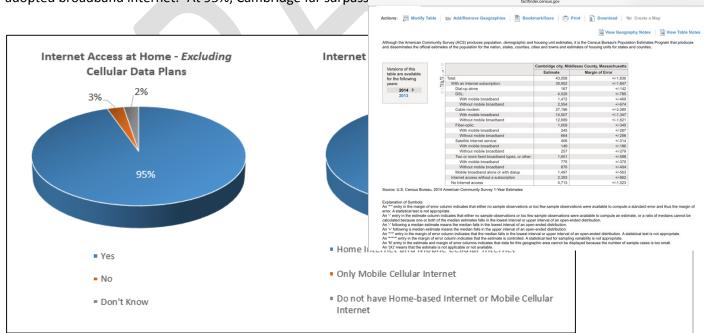


Figure 17: Internet Service at Home & Cellular Data Plans

As can be seen in Figure 18 below, 83% of respondents have Comcast service. Verizon only accounts for 9% across their FiOS and DSL offerings. Most households who subscribe to Comcast have selected the

⁵ Pew Research Center, Home Broadband 2015



Triple Play package – internet, live broadcast video and voice services. But when households were asked to assess the *value* of their internet service on a scale of 1 to 5, the results were mixed, with a mean of 2.96 (see Figure 19 below). In fact, the data show a fairly large variation of satisfaction level with overall quality of internet service at the household level and neighborhood level in Cambridge. Figure 20 shows a wide dispersion of opinion on the *overall quality* of internet service at home, with a mean of 5.96. At the neighborhood level, East Cambridge recorded the highest mean with 7.56, and Riverside recorded the lowest at 3.95 (see Table 6 below).

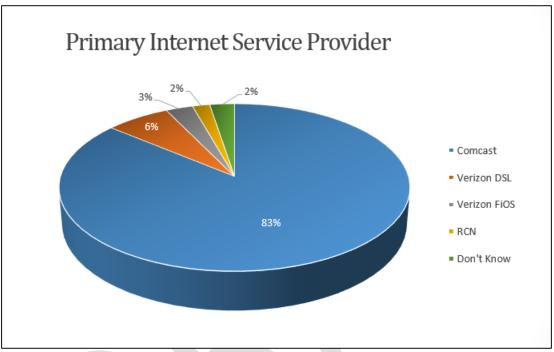


Figure 18: Primary Internet Service Provider



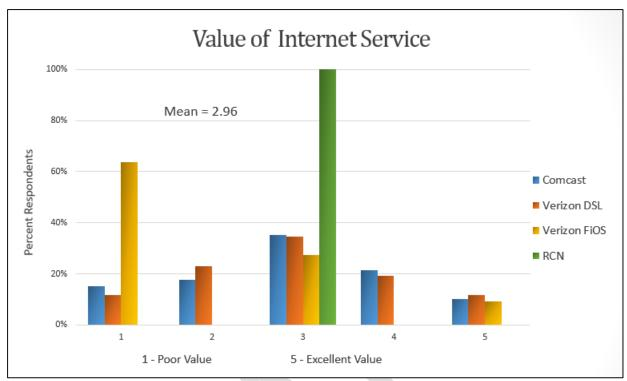


Figure 19: Value of Internet Service

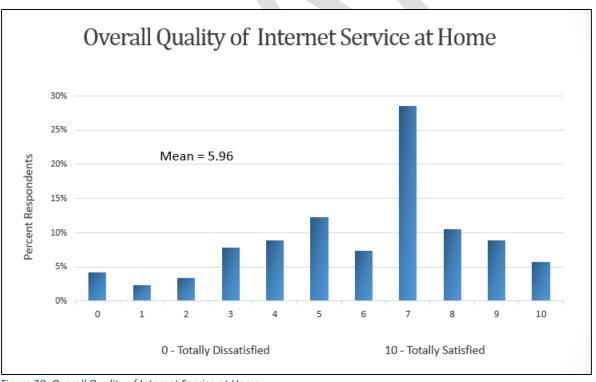


Figure 20: Overall Quality of Internet Service at Home



There are not enough people in some of these cells to make this table meaningful.

Neighborhood	Satisfaction Level											
	0	1	2	3	4	5	6	7	8	9	10	Mean
North Cambridge	2%	2%	5%	4%	23%	12%	7%	14%	7%	19%	4%	5.81
East Cambridge	0%	0%	2%	2%	2%	8%	3%	36%	25%	2%	22%	7.56
West Cambridge	0%	2%	2%	20%	5%	8%	20%	27%	3%	11%	3%	5.86
Porter Square	0%	2%	2%	13%	2%	6%	4%	62%	6%	2%	2%	6.19
Area 4	16%	0%	5%	0%	27%	0%	3%	41%	3%	5%	0%	4.89
Cambridgeport	19%	0%	3%	6%	6%	16%	10%	23%	13%	3%	3%	5.13
Riverside	0%	33%	0%	5%	0%	48%	0%	5%	10%	0%	0%	3.95
Agassiz	5%	0%	0%	5%	10%	20%	0%	5%	10%	50%	0%	7.20
Mid-Cambridge	0%	0%	15%	0%	23%	15%	8%	8%	23%	8%	0%	5.54
Central Square	11%	0%	11%	22%	0%	11%	0%	11%	11%	11%	0%	4.11
Kendal Square	0%	0%	0%	0%	0%	20%	20%	20%	20%	0%	20%	7.20

Table 6: Satisfaction with Overall Quality of Internet Service by Neighborhood

The quality of home internet service is an important factor for the majority of households. When asked a hypothetical question about moving and the importance of the quality of home internet service has on ultimately deciding on a particular house, apartment or condominium, 81% responded within "somewhat important" to "very important" (see Figure 21 below). This finding is aligned with the households' response to the top issues that they would recommend to the city leaders in improving overall internet services in the city: better internet service and competition. See Figure 22 below for a breakdown of all responses. The third most recommended issue to address is the city's public Wi-Fi network. Seventy six percent responded that they rarely or never use the city's public Wi-Fi network (see Figure 23 below).

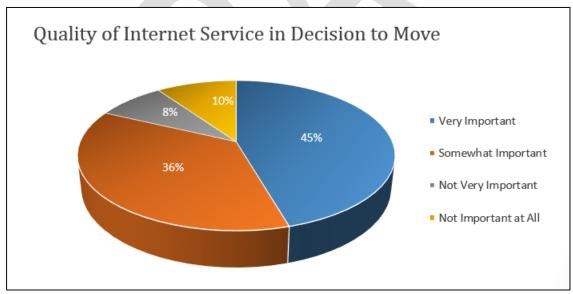


Figure 21: Importance of the quality of Internet Service in Decision to Move



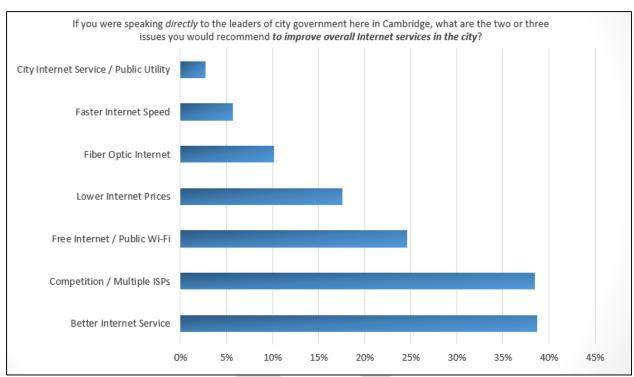


Figure 22: Recommendation to Improve Overall Internet Services in the City

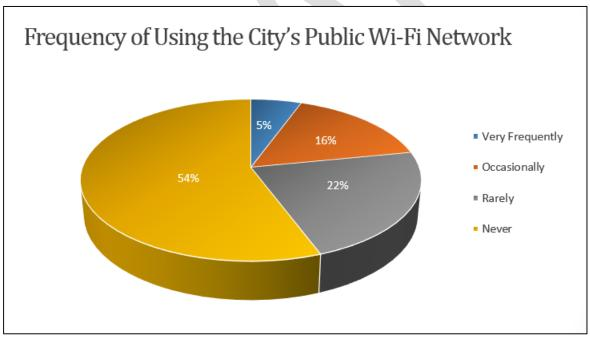


Figure 23: Frequency of Using the City's Public Wi-Fi Network

Another key finding was the household's view on the cost of internet service. Seventy-four percent responded that this is a very important matter to them, while 21% responded that it is somewhat important to them (see Figure 24 below). In fact, Figure 25 shows that the only attribute a majority of respondents did not describe as "very important" was the ISP's ability to provide all services on one bill. It seems that people view virtually all surveyed aspects as of paramount importance. But when



households were asked to estimate their download speed, 75% of respondents did not know or were unsure (see Figure 26 below).

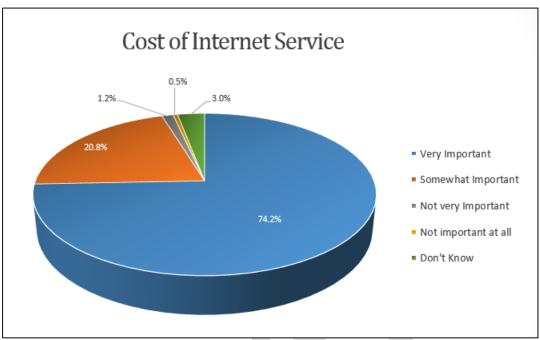


Figure 24: Cost of Internet Service

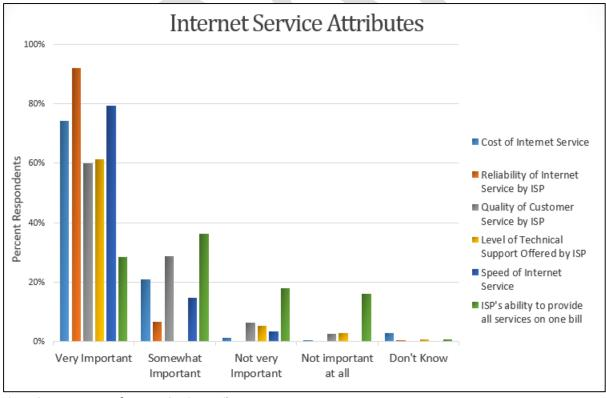


Figure 25: Importance of Internet Service Attributes



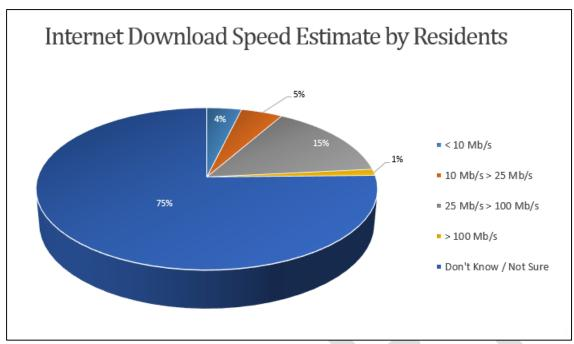


Figure 26: Internet Download Speed Estimate by Residents

Cost being one of the highest-profile concerns for the vast majority of respondents after reliability and speed, 54% of respondents described themselves as being "somewhat willing" to "very willing" to pay more for faster internet. Figure 27 shows the breakdown of self-reported price sensitivity to internet speeds.



Figure 27: Willingness to Pay More for Faster Internet



The proportion of Cambridge residents who work from home is approximately double the national average. Gallup's annual Work and Education poll in 2015 showed that 37% of U.S. workers say they have telecommuted, up slightly from 30% in 2008.⁶ Furthermore, telecommuters work from home two days per month, on average. 24% of the respondents in the Gallup survey telecommuted more than 10 days in a typical month (20 work days). In comparison, Tilson's survey of Cambridge households shows that 78% have telecommuted, while 22% have never telecommuted. Of the Cambridge telecommuters, 57% said they frequently worked from home.

There is a correlation between education, income and profession type (i.e. white collar vs. blue collar). Having a college degree, earning \$75,000 or more annually, and in a white-collar profession are highly correlated with telecommuting, as shown in Gallup's results in Table 7.

Ever Telecommuted by Education, Income and Job Type	
Based on employed adults	
	%Yes
College graduate	55
Non-college graduate	26
Annual household income \$75,000 or more	52
Annual household income less than \$75,000	26
White-collar profession	44
Blue-collar profession	16
Aug. 5-9, 2015 Note: White-collar professions are those categorized as being executive/m a professional specialty, technical, sales or administrative.	anagerial,
GALLUP'	

The Task Force also heard that certain technology companies reimburse their employees to acquire Comcast Business service in their residences, to ensure higher service quality.

Table 7: Ever Telecommuted – by Education, Income and Job Type Source: Gallup

As the frequency of working from home increases, fast and reliable broadband connections become more and more necessary. An improved broadband environment would have the most impact on the city's goal of innovation and excellence, but would also support entrepreneurs and small businesses. Having the flexibility to telecommute promotes increased productivity at the firm level, and potential increased job satisfaction among employees.

Through the household survey efforts by Opinion Dynamics, several themes emerged that can be related to a few of the city's goals. Most notably, these themes are inhibiting the Task Force's goals from being achieved. From an affordability perspective, the cost of internet service is important – or very important – to 75% of respondents, and a majority estimate that they spend \$150 or more per month on telecom services. However, a majority responded that they would be somewhat or very willing to pay more for faster internet service.

With respect to choice and competition, Comcast dominates the market. On average, people are only marginally satisfied with their current internet service but do not have much of a choice in provider. Most households also report that reliability and speed are important considerations, but most of them do not



⁶ http://goo.gl/NwrRyz

know what speed they are subscribed to. Lastly, we see the potential for innovation and excellence from households recommending that the city address better internet service, curbing the lack of competition with an increase in ISPs, and improving the city's public Wi-Fi network. The potential for innovation and excellence can also be seen by the work from home frequency of 57%, and the comparable productivity levels of working at home or in the office.





7. Defining the Service Gap

Given the existing broadband offerings within Cambridge, there is a large service gap to address. This section will explain those gaps as they relate to the city's goals.

Cambridge prides itself as one of the top innovation locales in the world, but the broadband offerings from the dominant provider are comparable to their general offerings nationwide. Cambridge envisions itself as leading the pack, not a member of it.

Affordability and Equity

As a key finding of the survey results, approximately 74% of residents view the cost of internet service as a very important attribute in their evaluation of internet service. An interesting discovery of the households whose total income is less than \$20,000 is that 79% subscribe to plans ranging from \$125 to \$249.99 per month (see Table 8 below). In other words, up to 15% of their gross income is being spent on telecom services. Of the households whose total income ranges from \$20,000 to less than \$50,000, 45% subscribe to plans ranging from \$75 to \$149.99 per month, or up to 9% of their gross income. Of the households whose total income ranges from \$50,000 to less than \$100,000, 55% subscribe to plans ranging from \$150 to \$249.99 per month, or up to 6% of total income. It is important to note that these expenditures are not categorized by the type of telecom service a household is subscribed to, i.e. internet, live broadcast video services, phone, or all three. Still, one can draw two main conclusions from this. First, broadband demand is relatively inelastic: people are willing to pay for internet access at a minimum, even when it accounts for a significant proportion of household expenses. Second, lower income residents are essentially being forced to pay a significantly higher – and material – proportion of their income for telecom services. In the modern economy, broadband is a necessity much like electricity.

Monthly Telecom Services Spend	Household Income				
	< \$20,000	\$20,000 - \$49,999	\$50,000 - \$99,999	≥ \$100,000	
Don't Know/Not Sure	0%	22%	28%	10%	
\$0 – 49.99	9%	1%	0%	0%	
\$50 - \$74.99	7%	3%	2%	1%	
\$75 - \$99.99	2%	16%	3%	3%	
\$100 - \$124.99	3%	21%	5%	8%	
\$125 - \$149.99	40%	8%	3%	2%	
\$150 - \$174.99	6%	8%	15%	14%	
\$175 - \$199.99	0%	8%	25%	12%	
\$200 - \$249.99	33%	5%	15%	20%	
\$250 - \$299.99	0%	8%	3%	23%	
\$300 - \$349.99	0%	0%	0%	6%	
\$350 - \$399.99	0%	0%	1%	0%	
Over \$400	0%	0%	0%	1%	

Table 8: Household Monthly Telecom Services Spend by Income Level

There are also certain neighborhoods of Cambridge that do not have the same options for broadband services that other neighborhoods have. While Comcast service is available throughout the City for residents and small businesses, Verizon FiOS has limited availability. This means that some households benefit from competition and choice, while others are served by essentially a monopoly if they want true broadband speeds, which DSL generally cannot provide.



Can one actually get FIOS and Comcast TILSON in the same building? Or do some buildings wholesale FIOS? Put another way, is there any evidence of actual competition?

Choice and Competition

Currently, the broadest range of service offerings – for both residents and small businesses – is provided by one company, and is the only relevant offering today. Verizon's DSL product offering is available citywide, but is outdated technology in terms of throughput and reliability. Verizon built its FiOS network in only a few selected enclaves – Cambridgeport, North Cambridge, West Cambridge, and Porter Square – that had demonstrated demand and ability to pay. Even so, not all households within these four neighborhoods have the option of subscribing to FiOS. Verizon stopped building out the FiOS network in Massachusetts in 2010, suggesting that the cost to deploy fiber infrastructure to new households far outweighs the return on investment. netBlazr, on the other hand, received a capital infusion through a private investor in 2015, and is attempting to increase competition on resident and small business private investor in 2015, and is attempting to increase competition on resident and small business private investor in 2015, and is attempting to increase competition on resident and small business private investor in 2015, and is attempting to increase competition on resident and small business private investor in 2015, and is attempting to increase competition on resident and small business private investor in 2015, and is attempting to increase competition on resident and small business private investor in 2015, and is attempting to increase competition on resident and small business private investor in 2015, and is attempting to increase competition on resident and small business private investor in 2015, and is attempting to increase competition on resident and small business private investor in 2015, and is attempting to increase competition on resident and small business private investor in 2015, and is attempting to increase competition on resident and small business private investor in 2015, and is attempting to increase competition on resident and small business private investor in 2015, and is attem

Supporting Entrepreneurs and Small Businesses

In a technologically renowned city like Cambridge – home to one of the world's leading technology companies – universities, one of the world's leading research universities, and innumerable technology companies – the Task Force no doubt expects more and better connectivity than that provided by the local cable monopoly to nurture the next Akamai or Novartis, let alone Facebook or Google.

Fifty-four percent of the 25 largest employers in Cambridge are in a technical field. With the exception of the startup companies and small businesses at the Cambridge Innovation Center (CIC), the tech startup community is currently doing more with less. The CIC has alleviated some of the existing service gap by providing speeds of roughly 100 megabits symmetric over wired and Wi-Fi connections within its building. But in order to do this, the CIC purchased enterprise-grade fiber service and is its own network operator.⁷

Innovation and Excellence

Cambridge has comparable network infrastructure and services to many other parts of the United States. Comparable, however, does not satisfy the goals of innovation and excellence. Many, many cities and towns have an incumbent phone company providing DSL and a local cable monopoly providing internet service. In order to innovate, Cambridge needs to provide residents and businesses the kind of connectivity platform on which they can devise new ways of doing things and new services to offer. On the residential side, innovation can be supported by giving residents best in class connectivity – thus helping to erase geographic boundaries and providing an entire city of global citizens.

Achieving excellence in broadband is relatively straightforward, at least on the surface. Simply put, excellence can be defined in terms of a numeric benchmark (e.g., average broadband speeds available to a denizen of the city in a certain percentile compared to the U.S. or world averages). Speed is only part of excellence, however. Network reliability is also of paramount concern. Fiber provides the most reliable solution, as wireless and DSL have their own limitations. It is only when innovation and excellence are achieved that the City can close the gap on the digital divide within the community. Though any effort will improve the situation relative to the status quo, the most creative strategies towards innovation and excellence will yield significant benefits while avoiding inflated costs.

⁷ Source: Interview with Michael Herman, Senior Systems Engineer at the CIC



Netblazr service

Local Control

The City of Cambridge currently has minimal control when it comes to telecommunication services. The majority of households are being served by a three main internet service providers. Only one of them provides true citywide access. Verizon has not built out higher-speed FiOS, and DSL has significant speed and distance limitations. netBlazr's wireless service can work, but coverage is spotty and can be affected by terrain, buildings, and even weather. Lack of effective competition is the main driver behind Cambridge's average connectivity and higher prices.





This section is confusingly structured. The same capital costs, funding, financing and operational models exist for all the various build options. Also, the first 3 pages don't actually talk about Business Models at all. My suggestion is move Section 9 here and incorporate all the relevant information from here. Then discuss the various business.

8. Business Models

This section provides a discussion of various business model aspects to consider in developing a citywide broadband network. The three main points of consideration are:

- Capital Cost Strategies. How will the developer select the breadth of network to be built? Will the network service all premises in the city, or will it only serve a subset of premises? If the latter, will the network be scalable to add more connectivity in the future?
- **Funding and Financing Models.** As with any large, capital-intensive project, it is important to determine how the project will be funded.
- **Operating Models.** There are several possibilities, depending on who owns the network and who provides service on it.

In addition, the Broadband Task Force has identified five overarching goals for any proposed solution. This section will describe various business models and relate them to the Task Force's goals, which are:

- 1. Affordability and equity
- 2. Choice and competition
- 3. Support for small businesses
- 4. Innovation and excellence
- 5. Local control

Capital Cost Strategies

This section provides an overview of strategies for matching the magnitude of capital costs desired with the best fit type of network for a given cost magnitude. In deciding between a "full" network build, "partial" build, or "targeted" build, the overarching question facing the City is how much capital cost it wishes to commit to. This study should be conducted early on in the planning process amongst the community resources and stakeholders in order to make the project economically viable.

Full Network Builds

In a full network build-out, the City would take on the full capital costs of building out a network on a broad (or universal) scale throughout the city. These costs include the *pass*, the *drop*, and the electronics. Briefly, the pass is the fiber optic cable that runs by the premises to be connected, usually along a road on a pole, or buried underground, and connects to a central aggregation point through which services can be provided. The drop is the fiber that is spliced into the pass and connected to the individual premises. Electronics that enable the passing of data on the network are installed at individual customer premises and at the central aggregation point, or node.

Opportunities

For a city looking to address broadband needs of its residents, businesses, and institutions, this level of commitment allows the City to ensure that a complete and fully integrated network is deployed. Uncertainty about the type of services that will be available, and where they will be available, is reduced. This type of network also has the greatest opportunities for producing revenues from users.

Operating Implications

This option produces a network with the greatest level of operating responsibility. It requires maintenance and management not only of the physical infrastructure, but also of the data network that rides on it. It is the largest scale and most complex operation to manage, relatively speaking.



Risks

The level of risk is highly correlated with the required level of capital and operating expenses. This option amongst the three has the greatest level of complexity, and has the potential to produce high levels of execution risk at the construction and operating stages. Thus, it has the greatest capital and operating cost requirements.

Partial Network Builds

The city may elect to develop only part of the network infrastructure to deliver improved broadband, and offer access to it on favorable terms. The objective is to make it easier for more or alternative broadband service providers to enter the market than if they had to construct an entire network themselves.

"Partial" as used here refers not to building only to a small subset of users (see "Targeted" Network Builds, below), but constructing a network consisting of some network elements, and not others. For example, a dark fiber network consisting only of the fiber pass (either along all city routes, or only key routes) would be an example of a partial network. Such a network would rely on service providers to invest capital in constructing drops (and perhaps lateral routes off of the key routes), as well as network electronics in order to provide a complete "lit" broadband service. A partial network can include a greater or lesser number of elements. For example, a dark fiber network that delivers a fiber drop to every premise would still be a partial network (but a more expensive one). A partial network might also involve no fiber at all, but only some of the supporting infrastructure for deploying fiber, such as underground conduit.

Opportunities

Partial networks can be constructed at a fraction of the cost of a full network build-out, and therefore may present a lower fiscal hurdle for the city to clear. They also lend themselves more readily to building relationships with multiple service providers. Because a partial network by itself does not deliver broadband services to retail customers, it is less likely to be in direct competition with broadband service providers. However, this does not mean that no incumbent providers will see such a network deployment as a competitive threat.

Operating Implications

The very nature of building only parts of a solution requires that the city develop relationships with one or more broadband service providers who are willing to use the city's infrastructure and invest their own additional capital. Turning these relationships into improved services is key to realizing benefits from this type of build-out. Partial networks are also operationally less complex to manage. They involve far fewer direct customer relationships for the city to manage, and the city would not be required to manage the network electronics that light the network.

Partial network builds also entail political Partial network build-outs run a greater risk that geographic coverage and broadband service objectives will not be fully realized, and the more partial the network, the greater the risk. Simply put, the City cedes a degree of direct control over how (or whether) the direct network elements it does not control will be developed and operated, and the services that will be offered. This risk can be mitigated by negotiating for requirements or offering more favorable terms for those companies that use the City's network elements to deliver the types of additional investments and services that the city is seeking.



Targeted Network Build

A targeted build out delivers service to a small geographic area or a certain class of users. Examples of user classes could include low income users or neighborhoods, small businesses, families with school-age children, households with a resident over the age of 55, or any other group identified as in need of network access.

To a large extent, the City of Cambridge already has a targeted network, as it has over time developed its own fiber facilities connecting city buildings. The Information Technology Department has connected over 1,000 users across 40 municipal buildings. Extensions of this targeted network would be additional targeted network builds.

Opportunities

Targeted build-outs provide a lower capital and operating cost than larger network builds. In some cases they have a built-in business case, as existing spending on telecommunications networks can be redirected to support the cost of building out a network that the city owns. Some cities have used targeted network builds as an early-stage way of developing a core network and developing operational expertise on small scale before later expanding to serve a broader base of users.

Operating Implications

Targeted network build-outs are more likely to be successfully managed internally by a small IT or network services department. Their smaller number of users makes them less complex to manage.

Risks

One of the biggest risks of this type of approach is that the demand from the targeted users becomes "siloed" and does not contribute to the overall business case of a wider network. This is not inevitable, but can happen unless explicitly guarded against. In particular, new fiber network facilities built to serve targeted users must be engineered and built in a manner that allows additional users along or off the route served to be added with a modest incremental investment. This will raise the cost of a project compared to one that only serves the targeted users, but will be lower than the cost of constructing additional fiber routes on top of the initial investment.

Operating Responsibilities and Capital Strategy Models

Each of the above capital strategies imposes its own requirements on the City of Cambridge in terms of operating responsibilities. These are summarized in Table 9 below.



	Targeted Network	Partial Network	Full Network
Physical maintenance	Smaller network, less to maintain, still may require rapid-response capability	May be larger, but "dark" network; still requires rapid-response capability	Greatest level of maintenance; both glass and electronics
Marketing and customer acquisition	Limited user base; customers may even be Confusion over who can get	Small number of wholesale, institutional, and enterprise users who can get	Requires reaching out to a large volume of potential customers.
Billing	Small num sel blus ers to bill; billing may be aggregated	Small number of users, relatively simple billing	Large volume of bills; many have many types of services
Customer service and technical support	Smaller number of users; easier access to internal helpdesk	"Dark" network, less to trouble-shoot; must be able to handle interconnection requests	Large number of customers to support; many may not be technically sophisticated
Network management and monitoring	Smaller number of users; closer to internal network management	"Dark" network requires little active management	Requires active, continual monitoring capability

Table 9: Operating Responsibilities of Capital Strategies

As is to be expected, large-scale networks require greater levels of operating responsibility. In addition, larger project scopes can impose operating responsibilities of different types than smaller scopes. For example, a small, targeted network may not require any marketing or customer acquisition if its customers are captive, while a full network without those capabilities would be unlikely to meet its minimum required take rate.

Broadly speaking, the targeted network buildout would impose similar operating responsibilities on Cambridge to an expansion of its existing fiber network, such as if the City connected an additional 22 municipal buildings. A partial network build would incur significantly greater operating responsibilities than the targeted option, as well as responsibilities of a different nature, like marketing. The magnitude of these new disciplines for the City would be relatively minor, but they would still likely be new disciplines that the City would have to learn. Finally, a full network buildout requires the greatest commitment and operating responsibility. In the full buildout phase, the operating responsibilities would be akin to those of a midsize ISP.

Lastly, it is important to note that these responsibilities lie with the network operator. Should the City choose to operate the network itself, these responsibilities will be its responsibilities. Cambridge's ability to perform these responsibilities will directly impact the success and perceived utility of the network. On the other hand, if the City chooses to outsource network operations to a qualified third party, such as an established ISP with experience operating municipal networks, it can largely transfer operating risk to the third party and establish required network performance and customer service levels via contractual means.



Capital Cost Strategies and the Task Force's Goals

Not all capital cost strategies are likely to perform equally well in meeting the Task Force's goals, and no single strategy is the best for all goals. Any of the strategies can at least partially address some of the Task Force goals, and the City will need to consider not only the degree to which each strategy helps advance its objectives, but the relative cost and risks that it would take on. Table 10 summarizes the relative favorability to each goal of each considered capital cost strategy. For illustration, we assume that the primary target of the Targeted Build are CHA properties, an example that corresponds to the Small Network Build more fully discussed in the section on Fiber Designs and High-Level Cost estimates. The table is color-coded as follows:

- Green cells denote the combinations with highest degrees of alignment between the goal and capital cost option.
- Yellow cells denote combinations where there is some alignment of goal and capital cost strategy, but the degree of alignment is less complete or certain.
- Red cells denote combinations where there is unlikely to be significant alignment of goal and capital strategy, or where the given combination is by far the least the least alignment for the stated goal.

As Table 10 depicts below, the best alignment of the greatest range of the Task Force's goals is achieved by either the Full or Partial build options.



One step in the process of providing connectivity to some low income

Cambridge residents Targeted Build (CHA Properties Only)		Partial Build (Dark Fiber Only)	Full Build
Affordability & Equity	Provides connectivity to low income Cambridge residents but no solution for others in the city.	Provides basic open-access infrastructure and lowers the cost for companies to serve less-well served neighborhoods.	Greatest opportunity to address affordability and equity goals because it can reach all people.
Choice & Competition	City creates an additional service provider option in the market for the targeted population.	Inherently an open network; multiple ISPs can deliver service on the network.	City would add at least one new market participant. No competition within the network itself unless network is open access.
Supports Small Business	Small businesses are not targeted and any small businesses served or supported will be incidental.	Lowers the cost for ISPs to expand to small businesses, but success depends on the extent to which ISPs expand the dark network.	Greatest opportunity to ensure that all small businesses have access to a fiber network.
Innovation & Excellence	Essentially an extension of existing city network, albeit with the ability to raise the level of services available to the targeted population.	Dark fiber can provide a platform for an excellent network and could provide raw material for local experimentation by a variety of service providers, institutions, and businesses.	Widespread access to an excellent network, although not necessarily more innovative than any fiber network. However, abundant bandwidth can encourage innovation in applications (but doesn't guarantee it).
Local Control Table 10: Capital Cost Strateg	City can maintain full control if it wants.	City owns physical infrastructure but ISPs control actual services.	City has greatest opportunity to control network.

A fiber optic network operated with policies that promote open and equitable access will provide a foundation for innovation and excellence

Table 10: Capital Cost Strategies vs Task Force Goals

The Full Build option, providing fiber to the premises for every occupied premise in the City, provides the City with the greatest control over how and where the resulting broadband network and services will be available. Therefore, it provides the greatest alignment with Affordability & Equity, Small Business Support, and Local Control. By definition, a Full Build reaches all of Cambridge, so it clearly satisfies the Task Force's goals around Equity. Depending on how the City sets or negotiates rates (depending on operating model), a Full Build could be quite affordable to end users, with multiple tiers of service priced accordingly. On Choice and Competition, a Full Build will certainly add one additional provider to the market but may or may not encompass multiple ISPs offering service on the same network. Even if it is operated on an open-access basis, a full network that provides multiple service providers access to lit transport over shared equipment provides fewer opportunities for competitors to differentiate their services from the other service providers delivering service over the same infrastructure. So, while overall



competition levels will increase, the degree of the increase is uncertain. Moving on to Small Businesses, virtually every business in Cambridge will experience greatly improved connectivity. A Full Build can certainly provide an excellent network, but the degree to which it creates Innovation will have less to do with the network itself and more to do with the way it is used. The abundant bandwidth available to a broad population creates the opportunity to use the network in innovative ways. Finally, a Full Build will likely also provide the City with the greatest control of design and operation, as the City will no doubt be contributing the largest amount of the capital required.

No, the analogy is roads, but relying on others to

While a Full Build provides the City with the greatest direct influence, a Partial Network focuses on creating a range of new opportunities for service providers or other users to build on a platform of basic infrastructure that the City provides. To use an analogy from transportation, a Partial Network is like the building main City building roads, but relying others to drive the cars, trucks, and buses. A Partial Network in the form be required of a dark fiber platform would therefore provide relatively high opportunities to advance the Choice & Competition and Innovation & Excellence goals. The dark fiber option would provide some basic new build the rest infrastructure in the City, but the degree and location of buildout to customers, as well as services offered, of the streets would be dictated by the response of third parties to the opportunities created by the new dark fiber, to service thus creating some greater uncertainty regarding whether Affordability and Equity would be fully realized.

Of course, a dark fiber network could, for those customers served, greatly improve Choice & Competition, as multiple ISPs could deliver service. The dark fiber platform also provides a wide range of leeway to the

providers about how they use this basic physical infrastructure and turn it into a service. Small Businesses

that are served would also experience improved connectivity and additional broadband service options,

but this of course depends on how much and where third parties choose to build out the network. Dark

Fiber is, however, a clear leader on Innovation & Excellence, since providing a technology-neutral platform

encourages innovation and the ensuing competition can drive Excellence. Finally, the degree of Local

Control in the network is somewhat mixed. On the one hand, the City owns a substantial part of the

underlying network, but on the other hand, ISPs control the last mile and the actual services provided.

There's no analysis of what would to make these opportunities worthwhile providers

By this analysis, the clear leader for Innovation & Excellence would be a full dark fiber build

Except it

doesn't actually provide any service

Lastly, we consider a Targeted Build to the 22 Cambridge Housing Authority-owned buildings, as well as 250 premises Tilson has identified as being on the network routes from existing City fiber facilities to those CHA properties. Affordability & Equity are somewhat attractive with this build, since it would provide service at reasonable prices to some of the City's neediest citizens. But the service would necessarily not be available to most Cambridge citizens of all socioeconomic levels: just those who live in the CHA properties or near them. This build option would also increase Choice & Competition in the market by adding one additional provider for the targeted residents. Any Small Businesses served would be incidental, and the network is not attractive for purposes of Innovation & Excellence, as it is mainly an extension of existing City services. Nonetheless, the City would retain full Local Control over the network and its service offering, since it would be operated by the City.

Operating Models and Responsibilities

Following is an overview of operating models. In this section we will examine these options and their compatibility with the Task Force's goals. Each approach comes with its own operating costs, varying risks, and level of control. The three models discussed are:

- Municipally owned and operated networks.
- Municipally owned network operated by a private partner or contractor
- A municipality agreeing to "anchor" a privately-owned and operated network.



These three categories are provided as guideposts, but the boundaries between them are not sharp and absolute. For example, a municipality "operating its network" can itself include a range of possibilities. It can mean setting up internal operations (e.g. hiring City employees, buying bucket trucks, operating customer service centers, etc.), or some or most operational functions can be provided by a contractor or contractors. Use of contracted services doesn't necessarily mean that the City doesn't operate its network in some sense. However, arrangements to use a primary contractor to provide a turnkey operational solution have many similarities to a public-private partnership where an Internet Service Provider operates and delivers its service over a City-owned network.

In thinking about the operating structures involving private partners, it is vital to bear in mind that the parameters of these agreements are open to substantial negotiation. There are myriad ways to structure these agreements. These can address, for example, responsibility for paying operating costs, revenue sharing, payment arrangements, service levels, speeds, network build-out, prices, or other factors that help the City address its goals. For example, the City could make bulk purchases provide free or discounted service to low-income residents. It could also require the operator to offer low-income residents certain tiers and pricing of services, or to build a minimum standard of connectivity available to all premises in defined areas of the City. Another important consideration is payment structures. Cambridge could also agree with an owner or operator on how each entity gets paid, for example a set fee, minimum or maximum amount, percent of revenue, or no revenue sharing but using the City's negotiating leverage to achieve the best deal for residents.

Table 11 provides the parameters of each operating model. Each of these operating models implies differing levels of municipal responsibility and ownership. In addition, the City's level of operational responsibility is a function of both the capital cost strategy and the operating model. For example, the City will have a considerably less complex set of duties to perform with a "Partial," dark fiber network, even one that it owns and operates itself, than it would operating a full FTTP network. That said, there isn't any fundamental reason that any of these operating models could not be combined with any of the capital cost strategies outlined in the previous sections. Cambridge's leaders, in consideration of residents' needs and desires, can determine each model's suitability for the city's needs and comfort with risk and ownership profiles.

	Ownership	Who operates facilities	Who takes operating risk	Who gets revenue
City Operator	City	City	City	City
Private Operator on City Network	City and (and possibly Private Partner)	Private Partner	Private Partner (and possibly City)	Private Partner (and possibly City)
Private Owner/Operator; City is Anchor	Private Partner	Private Partner	Private Partner (and possibly City)	Private Partner (and possibly City)

Table 11: Parameters of Operating Models

Municipally Owned and Operated Utilities

Under this operating model, the City owns and operates the network itself. The City would have total responsibility for all aspects of the network and its operation. Cambridge would need to ensure that it has



staff (or to a degree, contractors), facilities, and processes in place to operate an internet service provider business capable of supporting a significant fraction of the City's population.

Operating Costs

The municipality assumes the fixed costs of operating the network. This model involves the highest level of operating costs and responsibility, where physical maintenance and operation of the fiber, as well as customer-facing operations are present. However, user subscription fees can decrease, or even offset these costs.

Risks

With a municipally owned and operated network Cambridge would also be exposed to the entirety of the project's operating and financial risk, and would need to ensure it has a thorough understanding of the business model on which it is embarking. This includes, but is not limited to, revenue projections, capital and operating expenses, financing, and likely increased competitive pressures. The greatest risk a municipality faces stems from the fact that cities are often not in the broadband business. Depending on how the project is financed, the city runs a very real risk of not being able to pay its costs from user fees if an insufficient number of customers sign up for service. Also, most cities are inexperienced in being internet service providers to the general public and may have significant problems suddenly becoming competitors in the marketplace. Lastly, incumbent providers are aggressively raising the stakes: in 2015 every major incumbent – covering over 80% of the U.S. population – announced plans to deliver massmarket gigabit service within the next few years.

Control

The municipality can be in complete control of the network under this operating model.

Municipally Owned, Privately Operated Network.

In this scenario, the City partners with an existing service provider, who then becomes the primary provider of network services (or in the case of a dark fiber network, the manager of the fiber assets). This provider could provide both retail and wholesale services or just retail or wholesale services. If a provider only provides one type of service, another ISP on the network could support other types of customers. In some but not cases the operating partner also has some responsibility for capital investment or development. For example, the partner may have responsibility for supplying the network electronics on a lit network, or building extensions of the network, over and above what the City is prepared to do.

Operating Costs

Partnering with a private firm as the network operator typically involves shifting all or some of the operating costs on to the private partner (along with some corresponding amount of the revenue derived from the operations). There is no single widely-accepted rule for exactly which categories of cost, and exactly how much cost and revenue sharing occurs—it is something that is established through negotiation and consideration of competing offers by potential partners with the City.

Risks

Once the contract is in place between the municipality and the network operator, the private entity accepts most of the risk in running the business in exchange for increased control. Risk and control are highly correlated in this type of partnership. A municipality can mitigate their risk of a partner's non-performance by structuring the contract so that frequent renegotiations take place, contingent on the network operator's successes or failures of particular provisions or requirements previously agreed to. Although working with a private operator can shield the City from a degree of risk that operating costs



will be greater than expected or revenues lower, it does not take these risks completely out of the equation. Even if operated by a private party, a network that is not performing well financially is unlikely to thrive, and the operator will be less well motivated to meet the City's objectives.

Control

As previously stated, risk and control are highly correlated in this type of partnership. A municipality who relinquishes control and transfers risk generally stands to benefit from the network operator's business acumen. Network provisioning, maintenance, customer support, and billing are key activities that a municipality does not have the experience or reputation on, whereby relinquishing control to the private entity allows for the opportunity to earn and sustain revenues.

Privately Owned and Operated Network with City as Anchor User

In this scenario, the City partners with an existing service provider, who then builds, extends, or delivers service over a network that it owns and operates itself. In exchange for the operator agreeing under contract to build facilities and/or deliver services to meet City goals, the City agrees to provide a certain amount revenue to private operator over the life of the agreement (or provide assurance that the private operator will be able to derive at least a minimum amount of revenue from operations of the network). This "anchoring" agreement can take a variety of forms, such as agreeing to purchase a minimum amount of service from the private party, or providing a financial backstop if other customers do not purchase at least a minimum level of services. There may be variations on the privately-owned dimension as well. For example, the private party may agree to provide some or all of the network constructed to the City at the end of the contract, or it may provide long-term exclusive rights to the City to use part of the network capacity (such as a long-term dark fiber license).

Operating Costs

Under this model, the City is generally not directly exposed to the operating costs of the network. Generally, its ongoing financial obligation is converted into a fixed (or at least maximum) obligation to make payments to the network owner/operator.

Risks

This type of agreement tends to be designed to greatly reduce uncertainty to the City about what its future costs will be. The degree of uncertainly can be fodder for negotiation, ranging from a fixed cost to a some amount of risk and reward sharing in the financial performance of the private partner. Like other partnering agreements, this type of model does contain risk that the partner will not perform as expected, and a well-written contract is important. Partner agreements where the private partner owns the infrastructure tend to be long-term agreements, and provide fewer opportunities for re-negotiation due to the partner's ownership of the asset. In the short run, there may be little practical difference in the outcomes from a well-written partnership agreement, regardless of who owns the underlying network. In the long-run, however, there is a greater risk that the interests of the parties may drift apart, if for no other reason than because it is harder to foresee what or how those interests might change over longer periods. Table 12 below highlights the risks associated with each operating model.



Municipally Owned and Operated	Private Operator on a Municipal Network	Privately Owned and Operated Network; City is Anchor User
 Municipality's capacity to execute on a commercial venture Financial risk from competition and execution 	 Performance by the selected partner Financial risk from private partner's lack of success (depending on agreement terms) 	 Performance of selected partner Financial risk from lack of success of the private partner (depending on terms of agreement) Long-term alignment of interests

Table 12: Risks Associated with Operating Models

Control

As in the prior model, in this model the City relinquishes control and transfers risk to the partner, but to an even greater extent. While directing (or if necessary, changing) a network operator under contract for a City-owned network is not always necessarily easy or painless, operating contracts typically provide more opportunities to make adjustments in expectations over time than agreements where the partner owns the underlying network.

Open vs. Closed Access Models

Operation of a network involves not only who owns and operates is, but how the network is operated and which service providers are allowed to use it. There are two main models for allowing service providers to access the network: open access and closed access. The municipality owns the network and enters into wholesale transport, dark fiber lease, or indefeasible right of use (IRU) agreements with service providers to offer broadband services over the network.

Open Access Model

In an open access model, the network owner provides nondiscriminatory, transparent pricing for service providers to access the network, with an ultimate goal of market competition. In a pure open access model, the network owner does not compete with retail providers on the network for end user customers. However, some open access models can involve a network operator that offers both retail service and wholesale access to the network.

Open access networks fall into two major categories: dark networks and lit networks. Dark Fiber Open Access Networks sell or lease dark fiber capacity to service providers. In this model, service providers must provide the electronics to light the network and transmit data across the fiber. There is substantial overlap between the concepts of a Dark Fiber Open Access Network and a Partial Network Build capital cost strategy. In Lit Fiber Open Access Networks, a network operator lights the fiber to transmit data across the route (referred to as transport or layer 2 connections) and the service provider offers enhanced services such as internet access over the operator-provided connections.

• **Benefits.** An open access network more readily facilitates migration of users from one less successful service provider to another, more successful one. An open network can be better suited to attracting service providers who specialize or excel in supporting a particular niche in the market (for example, small businesses, enterprise users, or cellular carriers). Depending on who the operator is, some of these niches may be difficult for a single service provider in a closed access model to capitalize on.



- Risks. On an open access network that depends exclusively on fees from broadband service
 providers for financial support, there can be two levels of execution risk for the owner of the
 underlying network:
 - (i) Risk that the owner will be successful in attracting one or more service providers as paying customers
 - (ii) Risk that those service providers will be successful in attracting the retail customers necessary to support the lease payments to the underlying network operator

Service providers using an underlying network on an open access basis may be less deeply committed to investing in the success of a network than if they have a degree of exclusivity, especially for the least attractive segments of the market. On the other hand, exclusivity makes the owner of an underlying network much more dependent on the success and performance of the exclusive partner.

Closed Access Model

In a closed access model, the network owner chooses which service provider or providers to allow on the network. Often, the owner will choose an exclusive provider for the network, who may then market services under its own name.

- Benefits. The owner of the physical network has the ability to choose which internet service provider, or providers, can make a connection and begin offering services to the end users, and it can use exclusivity as leverage to obtain service commitments (or it can be the sole provider). In the case of a sole provider, that provider is well-positioned to capture the greatest share of the revenue stream generated by the network.
- **Risks.** This model allows the owner of the physical network to dominate the market for network services as a service provider, thus limiting competition. A closed model provides less potential for different businesses to expand the number of market niches served by the network. For example, a company that orients itself to providing local residential broadband may or may not be the best oriented company to sell services to large cellular companies or enterprise customers requiring specialized services and customer care. A company that tries to be all things to all users may not succeed in doing so, even with a network that is technologically advanced.

Operating Models and the Task Force's Goals

Not all of the Task Force Goals are equally impacted by the choice of operating model. The goal most impacted is that of Local Control. By definition, entering into an agreement with a partner to own and/or operate part of a network involves surrendering a measure of direct control (although the particulars of the agreement will determine the extent to which that control is ceded). Table 13 below categorizes the level of local control and risk for each of the operating models.



	Municipally Owned and Operated	Publicly Owned Network Operated by Private Partner	Privately Owned and Operated Network; City is Anchor User	
Local Control	Greatest	Less	Least	
Operating & Execution Risk Undertaken by the City	Least	Less	Greatest	

Table 13: Local Control and Risk in Operating Models

In the case of most of the other Task Force Goals, Affordability and Equity, Supporting Small Business, and Innovation and Excellence, the question is not whether any of the operating models can be used to advance the goal, but how. And the answer is tied closely to the trade-off between control and risk. For any of these goals municipal ownership and operation provides the greatest opportunity to *directly* control outcomes that the City cares about. However, control does not automatically translate to successful execution. In the alternative, partnering agreements can be structured with any of these goals as an objective, and an experienced partner with interests that are well-aligned with the City's may give the City greater capacity to achieve those goals. And at the same time, while the City can exercise care in selecting a partner, not all partnerships end well. There is a degree of risk or uncertainty in both directions, and it is a matter of choosing with which type of risk the City is most comfortable.

In the case of the Choice and Competition goal, alignment with the goal depends less on which of the three types of operating models are selected, and more on whether an open access or closed access model is selected. Under any of the three types of operating models, even a closed access network can provide an additional competitor (except if, under a privately owned model, the network owner is the incumbent). If the desire is to provide more than one new competitor, operating a more open-access network is desirable, but could be achieved using any of the three types of operating models (with the caveat that not all network owners or operators will necessarily be interested in an open access model and not all ISPs will necessarily be interested in delivering service over someone else's open network). See Table 14 below for how each operating model addresses the Task Force's goals beyond local control.



	Municipally Owned and Operated	Publicly Owned Network Operated by Private Partner	Privately Owned and Operated Network; City is Anchor User	
Affordability & Equity	Direct City control over services and prices, and build-out	Contract terms on services and prices, City direction or control of build-out	Contract terms on services prices, and build-out	
Supporting Small Business	Direct City control over services and prices, and build-out	Contract terms on services and prices, City direction or control of build-out	Contract terms on services prices, and build-out	
Innovation & Excellence	Direct City control over level of service offered and integration of broadband into public service delivery	 Private innovation in the use delivered. Contract terms on the level of Reservation of capacity for in public service delivery 	of service offered	
Choice & Competition	 Any operating model should provide at least one more competitive choice. Even more choice depends more on whether network is operated on a closed or open basis. 			

Table 14: How Operating Models Address Other Task Force Goals

Funding and Financing Models

There are several options for funding and financing the business model of a municipal broadband network. Common funding sources include:

- **User Fees**. Revenue is generated by charging the user for service, typically on a voluntary subscription basis.
- Re-purposed Municipal Telecom Expenditures. The municipality redirects funds that would have been incurred for leased circuits to municipal facilities and instead spends them on the amortized cost of the municipality building its own network. This funding model is generally most useful in the early stages of developing a network, but would be insufficient for the full expenditure.
- **Special or Enterprise Funds**. The excess funds from some source other than general tax revenue, such as revenue generated by an existing electric utility, or franchise fees.
- Grants. Municipalities in some cases are able to fund a portion of network development through state or federal grant funding. However, grant funding specifically for general broadband infrastructure development is often not available for areas that do not have large gaps in broadband service availability compared to state or national norms. In some cases, municipalities are able to use grant funds available for a specific purpose to develop communications infrastructure with a dual use at a lower incremental cost than if a general use-network were used.
- Taxes. Municipalities may use general tax revenue from residents and businesses to help build and/or operate a municipal network. This can be a controversial revenue source, especially in some jurisdictions that have existing networks and competitors offering broadband service. There are a number of municipal networks whose construction was funded by revenue-backed bonds. Networks built by revenue bonds are susceptible to financial pressure if these municipalities fail to gain enough subscribers. Failure to make debt payments resulting from undersubscription is a leading cause of failure among municipally owned networks.



Anchor Contract. In this model, the municipality selects a partner to provide a turnkey solution. The municipality's only responsibility is to write a check for a contractually defined period of time. The partner develops, constructs, and owns the network. The partner may also operate the network or, more likely, subcontract out the operations and provision of lit services. In return for its payments, the municipality receives a defined broadband service which in Cambridge's case could include CHA properties. The partner would earn extra revenue from the lease of dark strands on the network. Municipalities operating under this model are exposed to very little operation or execution risk (aside from counterparty risk) but also surrender the bulk of their control to the partner except as allowed for in the negotiated contract.

Since broadband networks are capital-intensive, it is common to pay for their costs over time. Again, there are a variety of options. Common strategies include:

- **General Obligation Borrowing**. The municipality borrows against general tax revenue.
- Revenue Borrowing. The municipality borrows against future revenues of the network, such as
 those generated by user fees. Although this has the advantage of not impacting tax revenues
 directly, it is important to think through the degree to which revenues are assured. If revenues
 from voluntary sources such as user fees do not materialize at forecasted levels, there can be a
 mismatch between funding and financing models
- Pay As You Go. The municipality makes incremental payments out of current revenues or cost savings realized by offsetting existing telecom spending. This approach is best suited for a targeted or incremental approach to building out a network.

Partnering with one or more private parties can be part of the capital cost strategy, as described in the prior section, and part of the operating model, as described in the next section. It can also be part of the financing strategy.

For example, infrastructure funds, like Macquarie Capital, invest in networks and can act as both developer and financier. Macquarie developed a 3,200 mile fiber network in Kentucky to connect schools and government buildings, and raised municipal bonds to finance the network. In return, the state makes availability payments to Macquarie over a 30 year period. The network is operated by Fujitsu. Typically, funds like this seek underserved areas and larger projects of at least \$50 million.



9. Fiber Designs and High-level Cost Estimates

The City of Cambridge engaged Tilson to support a Phase I broadband planning effort undertaken with the Cambridge Broadband Task Force. Part of the work of this phase is to produce a high level cost estimate and network design for a potential expansion of the existing municipal fiber network, with an eye to improving broadband service in underserved areas and population segments. Tilson has estimated the costs of three potential expansion plans, ranging from extending service to all Cambridge Housing Authority sites to a full Fiber to the Home deployment for all premises in the city.

The three designs presented in this section are not intended to be three specific recommended build options from which the City would choose. Rather, these designs are intended to illustrate types of networks that the City might consider building in order to advance the discussion. If Cambridge does choose to build a fiber network based on one of the high level designs presented in this section, Tilson would expect one of the first steps to be a process to further define objectives.

Existing Facilities and Conditions

Prior to creating these designs, Tilson worked to examine the potential to use existing conduit, poles, and the existing city fiber network.

Conduit

An existing City ordinance requires utilities⁸ that utilize the city street to install extra conduit that is reserved for the City's use. The City in fact utilizes such conduit for its existing municipal fiber network. However, a number of factors could limit the City's ability to use this infrastructure for a project to construct a fiber network intended to serve the public more broadly:

- Conduit availability. While utilities are required to provide spare conduit, there is no guarantee
 that this requirement has been consistently followed, or that existing conduit is in good condition.
 Spare conduit may have been utilized and not recorded as such. Records on file with the City may
 be inaccurate or incomplete. While the City could seek redress, this likely would be a timeconsuming process that could delay a project.
- 2. **Physical access.** Existing access points, such as manholes, are not necessarily spaced in a manner to facilitate the access that would be required for a project to serve a large number of premises along a fiber route. Existing City fiber using utility conduit runs between City buildings and isn't intended to be accessed along route.
- 3. Change in use. Very limited use of conduit for municipal purposes with limited need for access is well established in Cambridge. Use of these facilities by the City for serving the general public is not.

 Should Cambridge change its dig-once policies? Reserve more space in conduits? Work to put records of conduits into GIS

Clarifying and resolving these issues will take time and resolving these issues will take time and resolving these issues will take time and resolving on street-by-street conditions, it may or may not make sense to try to use existing conduit. At a minimum, it will be worth investing the resources in a physical inspection of any existing conduit that the City has the right to use along a prospective route prior to detailed design and layout of a network. For these high-level cost estimates, however, we have assumed that new conduit would be required along any underground routes.

⁸ Here companies such as Verizon, Comcast, and Eversource are all lumped under the heading of "utility."



Poles

Conditions on existing utility poles are more readily determined, and aerial construction would in fact provide the more cost-effective method of construction along most City streets. Tilson sampled and field-inspected 100 utility poles across the city. "Make-ready" is the term for the process of readying poles to receive new facilities, moving existing lines on the pole as necessary to make space, and in some cases replacing poles that are too short or would not be sound. Generally, the sampled poles indicate that poles in the City would require a medium to heavy level of make-ready work, which is not surprising for an urban environment like Cambridge, and also not a fundamental barrier to use of existing poles. We assumed for our cost estimate that the City would pay for make-ready using the same rates as a commercial competitive telecommunications provider. The sample has informed the level of make-ready costs included in our estimate.

Data?

City Fiber

The City has an existing fiber optic network across the City connecting dozens of City buildings, and it is reasonable to consider how much this existing network might be used in a project for the City to provide fiber access to residents and businesses generally. The answer, unfortunately, is that this network likely has very limited usefulness for this purpose. The reason is that the existing network is designed with very different objectives in mind. If the City were to seek to provide fiber access to its residents and businesses very broadly, this would require a fiber network with cables containing high numbers of individual strands and frequent access to the fiber cable. This would in many cases require supplementing the existing fiber even where the City has excess strands. An even bigger issue, however, would be that the existing City network has been intentionally designed (as a security measure) to provide essentially no access to the fiber cable outside of the connected buildings. Reaching a large number of premises not already connected to the City fiber would likely involve installing new fiber cable with the appropriate level of access, even routes where the City has existing fiber.

In our high-level network design, therefore, we have not assumed the use of the existing City fiber network except in the Small design, which represents a targeted build-out from existing City buildings to a very limited number of new locations.

General Design Parameters

Tilson has laid out and analyzed three separate alternative fiber designs, termed Small (Partial), Medium (Targeted), and Large (Full). The parameters for each of the designs were chosen in consultation with the Broadband Task Force and City staff. Each of the three designs illustrates one of the Capital Cost Strategies discussed earlier in the report. The estimates in this section assume that any given design is built from scratch, not based on a smaller initial buildout.

The two lit network designs presented, the Small and Large Designs, use a Gigabit Passive Optical Network (GPON) architecture, the most common fiber-to-the-premise network architecture deployed in the United States today. In a passive network, fibers are split so that multiple premises share a single beam of light. While it is possible to split fiber cables so that up to 64 premises share one beam of light, Tilson has designed a 1:32 split ratio as the best balance between cost and performance.

Tilson also used a few assumptions that were common among the treatments of all three network options. We assume that a construction contractor will add an approximately 20% premium to the network's baseline cost as its profit margin. The specific contractor's markup will vary as the bid process unfolds, but the 20% figure is indicative. Furthermore, we assume a 30% contingency as recommended by the City



based on its experience with other construction projects. Finally, we have made conservative assumptions around sales tax, applying the stock Massachusetts 6.25% sales and use tax to the broad project costs. The City may very well be able to reduce the sales tax burden in an actual project.

Small Network: Fiber to Cambridge Housing Authority Locations Key Assumptions

The Small network option is a Targeted Network build-out. This design envisions building fiber into Cambridge Housing Authority locations only, along with other premises along the fiber route. Distributing connectivity via inside wiring or via wireless within multi-tenant buildings is not within the scope of this requirement study, but would be a very important part of delivering service to residents. Depending on the condition and availability of existing wiring, extending connectivity from the demarcation point to residents could bad sentence increase capital costs significantly. This design has the lowest capital cost of the options examined.

Network Design

As can be seen in Figure 28, the proposed small buildout connects Cambridge Housing Authority properties to the existing City of Cambridge fiber network. It also provides connectivity to the 250 premises Tilson has identified that are adjacent to the proposed fiber lines.

What about these premises justifies preferential treatment?

The Small network design totals 4.4 miles of fiber, approximately 2.7 miles of which are routed underground. The aboveground portion is carried on utility poles. This network connects to Cambridge's existing municipal fiber network.



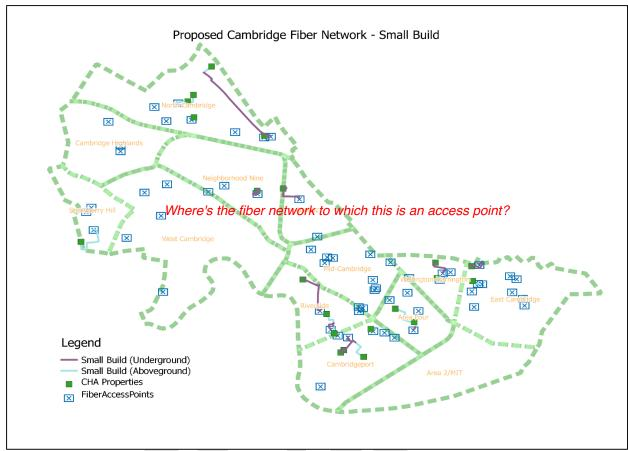


Figure 28: Small Network Buildout

Capital Cost Estimate

The total estimated capital expense for the small buildout is \$5.5 million. This includes connection to CHA-owned multi-unit properties (a total of 22 buildings connected, containing a total of 2,694 housing units) and construction of the additional fiber runs necessary to connect with existing Cambridge municipal fiber. It also assumes this project would be built in a manner consistent with this being an early phase of a larger build-out to reach a broader audience. Therefore, it also assumes that the fiber is built with connections to 250 premises along the routes needed to reach the CHA locations. A breakdown of the major cost categories can be found in Table 15. Connecting the 250 non-CHA premises accounts for approximately \$306,000 of the below costs, including allocations for margin, contingency, and sales tax.

How is it possible for this to be an early phase of a larger build out if it uses the City network as its core?

What's the business model for those 250 connections?



SHOW YOUR WORK

Make Ready	\$119,855
Outside Plant Materials & Labor	\$2,576,700
Police Detail	\$269,655
Network Electronics	\$124,590
Engineering and Drafting	\$309,080
Contractor's Margin	\$618,160
Contingency	\$927,240
Тах	\$1,205,415
Total Project Cost	\$5,474,580
Underground Cost Proportion	68%
Total Underground Distance	2.7 miles (61.6%)

Table 15: Small Build Option Capital Breakdown

Medium Network: Multi-Neighborhood Dark Fiber

Key Assumptions

The Medium design is a partial network build-out intended to provide a dark fiber pass along routes that pass through city neighborhoods. The general approach of the Medium buildout is to provide fiber to multiple key neighborhoods in the city. Private internet service providers would then be invited to connect to the fiber in each neighborhood, run service to individual premises, and provide full Fiber to the Home service.

Network Design

The dark fiber network consists of 17 miles and extends to all city neighborhoods. Aerial construction consists of approximately 14.98 miles, while 2.02 miles of fiber is placed underground. The 88% of fiber running on existing poles aboveground minimizes costs; in fact, routing along roads with poles where possible was a design criterion for this option. Figure 29 displays a map of the proposed network buildout.



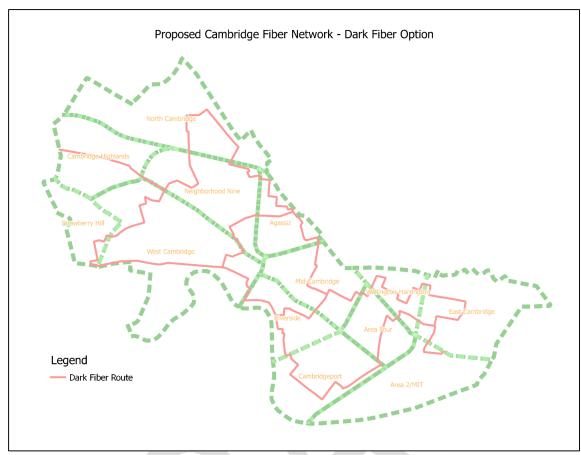


Figure 29: Dark Fiber Network Map

Capital Cost Estimate

Construction of this dark fiber only solution is estimated to cost approximately \$7.0 million. In addition to the cost factors discussed in, this includes materials and construction costs at prevailing wages, as well as installation of a Point of Presence where service providers will connect with other networks. Note that this does not include any network equipment, as service providers will install and maintain the equipment they need in order to provide service. A breakdown of major categories of cost is in Table 16.

Make Ready	\$491,890
Outside Plant Materials & Labor	\$3,115,240
Police Detail	\$335,715
Network Electronics	-
Engineering and Drafting	\$394,285
Contractor's Margin	\$788,570
Contingency	\$1,537,710
Тах	\$320,355
Total Project Cost	\$6,983,765
Underground Cost Proportion	67.5%
Total Underground Distance	2.0 miles (12.0%)

Based on the cost estimates in option 3, this is 4-7% of the total costs. We're hoping that others will invest well over a hundred million dollars based on a city subsidy of \$7 million. Why do we think this will work?

Table 16: Medium Build Ontion Capital Broakdown





Large Network: Fiber to All Premises in Cambridge Key Assumptions

The Large design is a Full Network build-out for fiber to the home at all premises in the city limits—approximately 148 miles of fiber. The model assumes approximately 29% of the cable will be run underground via new trenches dug to minimize impact to existing city facilities. For this design, Tilson has assumed that existing underground conduits will not be available to the project. To the extent that the project can use existing underground facilities, the project's cost will decrease.

Network Design

The network extends to all premises in the city, as shown in Figure 30 below.

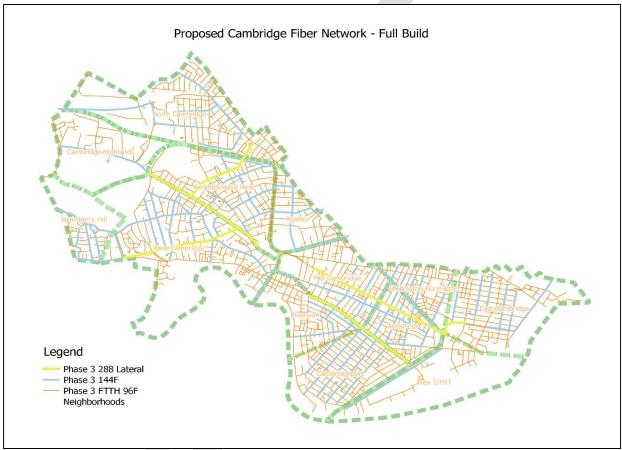


Figure 30: Large Network Buildout Map

Capital Cost Estimate

Capital costs were estimated as both lit and dark networks. That is, Tilson evaluated the network as both a dark network, with other entities providing service on it, and a lit network where network electronics necessary to provide service are included. In addition, the capital cost of a network will vary depending on the proportion of the premises passed are connected. Table 17 below shows capital cost estimates for dark and lit networks at three levels of assumed percent of passed premises connected: 25%, 50%, 75%, and 100%. As can be seen, costs associated with the underground portions of the network, including trenching and manholes, comprise a large amount of the overall cost. Since take rates only affect the



relatively small number of underground fiber drops, the amount of underground work is minimally affected by take rate, increasing by only \$92,000 when adjusting the take rates from 25 to 100%.

What's the It is important to note that the take rates are shown here to illustrate how capital costs vary with take "take" rate. They are not intended as a prediction of what take rates would actually be. Actual take rates for a process? Cambridge network will depend greatly on the competitive landscape for broadband in the City, and on build, the incumbent providers' competitive response to a municipal network. High take rates (i.e., 70% orduring, greater) can reasonably be expected in a location where there is no other broadband option, but are after? highly unlikely in a competitive environment like Cambridge. A baseline assumption for take rates in Cambridge would be more in the 15-25% range. Further market research would be required to arrive at a more accurate figure.

% of Premises Passed Connected 25% 50% 75% 100% Dark Network Subtotal \$60,490,219 \$65,250,358 \$70,010,497 \$74,770,6
Network Electronics \$7,049,532 \$12,528,760 \$18,007,988 \$23,487,2
Engineering/ Drafting \$7,358,877 \$8,430,415 \$9,501,953 \$10,573,4
Contractor's Margin \$14,717,755 \$16,860,831 \$19,003,907 \$21,146,9
Contingency \$28,699,621 \$32,878,620 \$37,057,618 \$41,236,6
Sales Tax \$5,979,088 \$6,849,712 \$7,720,337 \$8,590,9
Police Detail \$6,049,022 \$6,525,036 \$7,001,050 \$7,477,0
Total Cost \$130,344,114 \$149,323,732 \$168,303,350 \$187,282,9
Total Underground Cost \$44,109,479 \$44,140,279 \$44,171,079 \$44,201,6
Underground Cost Proportion 77.4% 71.5% 66.4% 62

Table 17: Full Build-Out Capital Costs

Table 18 shows capital costs per connected premise at the same take rates. Higher take rates yield significant economies of scale.

% of Premises Passed Connected	25%	50%	75%	100%
Dark Network Subtotal	\$4,155	\$2,241	\$1,603	\$1,284
Network Electronics	\$484	\$430	\$412	\$403
Engineering/ Drafting	\$505	\$290	\$218	\$182
Contractor's Margin	\$1,011	\$579	\$435	\$363
Contingency	\$1,971	\$1,129	\$849	\$708
Sales Tax	\$411	\$235	\$177	\$148
Police Detail	\$416	\$224	\$160	\$128
Total Cost	\$8,953	\$5,129	\$3,854	\$3,216

Table 18: Full Build-Out Capital Costs per Premise Connected

The way this analysis is framed suggests a one-time cost of \$130-190 million. Isn't it far more likely that a network will be built over time, in a series of contracts?



10. Operating Expenses

This section provides an overview of operating expenses, including typical categories and likely magnitudes. The broad categories of operating expenses in a fiber network, which are not present in all capital strategy options, are separated into dark network and lit network costs. The types and magnitudes of costs a given network incurs depends largely on the network's size and the operating activities it takes on itself versus outsourcing. Some cost categories will be present on any type of network, and some are specific to certain business models.

The costs presented in this section are indicative only, and are presented in ranges to highlight their variability at this early stage of planning. Whether Cambridge actually needs to incur any of these costs depends on what kind of operating model it chooses. Tilson's base assumption is a municipally owned and operated network, where the City would substantially rely on a private contractor or contractors to provide the actual operating services. The City could also choose to operate a City-owned network in whole or in part, but this contacted service model can serve as a reasonable proxy for the costs the City would incur if it were to operate the network itself at this stage, where the objective is not to develop a detailed operating budget, but to provide a sense of the magnitude of this undertaking.

It is worth highlighting that, should the City choose a public-private partnership model instead of a City owned and operated model, it is possible that the private operating partner would take on the bulk, or possibly even all, of the operating costs. The particulars are subject to negotiation with the operating partner. The essence of those negotiations would be how to share between the City and the partner the costs, risks, and revenues associated with the network.

What skills does the City need to be successful in these

Dark Network Operating Costs

Compared to a lit network, operating costs associated with a dark network are relatively simple and revolve around administering a fixed infrastructure asset. Dark fiber operating costs generally consist of:

scenarios that it doesn't now have?

- Management and overhead costs are relatively small for a dark fiber network. These include billing and collection, inventory and fiber request management, insurance, and legal fees. For a dark fiber network of the general scale envisioned for Cambridge, Tilson would expect management and overhead to require at most one full time equivalent employee (FTE). This would probably be spread among multiple people working part-time, as different skill sets would be required that are unlikely to be found in one person. Billing and collection activities are limited to those relatively few customers who buy space on the network. For the same reason, inventory and fiber request management keeping track of who leases which fibers and of new requests to lease strands would require limited efforts. Insurance and legal costs would be in line with many small to midsize businesses.
- Marketing efforts in a dark network essentially consist of limited outreach to a relatively small set of customers or potential customers. Thus, marketing generally requires less than one full time employee.
- **Pole attachment** fees are paid annually to the pole owner in exchange for leasing space on the pole. Tilson estimates annual pole attachment fees in Cambridge at \$20-30 per pole.
- Maintenance and repair can encompass anything from repairing cut or broken fiber cables to
 moving fiber to accommodate required changes in the route (e.g., replacing an old pole). These
 events are uncommon. A conservative estimate is to expect to spend 1-2% of the network's
 capital cost on maintenance and repair in a given year. Pole transfers the required movement
 of a fiber cable to a new pole, usually because of pole replacement are included in the general
 maintenance and repair costs. Analogous to pole transfers is the need to move a buried fiber



cable, for example if the City needed to dig up the street to replace a water main. This essentially involves burying a new cable, with all its attendant costs, and splicing it at both ends into the network. Then, the old cable can be removed. In Cambridge, a police detail would also be required for this work.

- Connection costs (either to a network or a point) are incurred as new customers (e.g., other networks, businesses, large office buildings, and homes) connect to the network. This work is typically done by a contractor, but the new user can also do the work in some cases. Connection costs are generally passed on to the new customer who wishes to connect, in any case. In a municipal-scale dark fiber network that is designed to provide last-mile services, a well-designed network would include regularly spaced, controlled access points that allow new connections to be made almost modularly.
- Contractor management will require a certain number of FTEs that varies with network size and complexity. For the Small and Medium builds, this is likely to be less than one FTE while the Large build may require a full time employee (or more).

Lit Network Operating Costs

Lit networks, in contrast, have a wider variety of operating cost centers. As with a dark fiber network, the costs of providing lit services depend in large degree on the network's size and complexity. General categories of operating costs for providing lit services are shown below, along with ranges of persubscriber, per-month costs where applicable:

- Management and Overhead costs comprise the typical range of costs any business would incur under the heading of "general, and administrative" including:
 - General management
 - Audit, accounting, and payroll
 - Insurance
 - Legal
 - Electric and utilities
 - Rent

Tilson estimates these management and overhead costs as approximately 1-4% of capital expense.

- Marketing, billing, and customer support provide the means of interfacing with potential and actual customers. A third-party network operator might charge \$20-30 per subscriber per month to recoup these costs:
 - Billing
 - Marketing
 - Customer support

One important component of the above that should be called out is marketing. Marketing of lit services is vital to the success of any proposed network. Other networks have failed to appreciate this to their detriment. This is especially important in a market like Cambridge with incumbent competitors, who will certainly have a competitive response to a new network.

• **Network monitoring and management** costs are incurred in ensuring the network's stable functioning and provision of services. Startup costs for this can be formidable – they include building out and staffing a Network Operations Center (NOC) – but incremental costs once the capital has been spent are in the range of \$3-10 per subscriber per month. It is beyond the scope of this document to price out the building of a NOC.



- Field technicians, billing, vehicle costs, and customer support functions will typically be handled
 by the lit services operator. A good proxy for these costs would be the cost of hiring a contractor
 to perform these functions.
- Bandwidth refers to actual reserved wholesale bandwidth the ISP contracts for from its provider. Over time, bandwidth costs may be subject to variation. At present oversubscription ratios (the amount of nominal Internet capacity promised compared to all the users on a network to the amount of Internet capacity actually provided to support a network) can be quite high without impacting performance. Over time, the level of utilization can be expected to increase, requiring the provision of more Internet bandwidth to support the network. However, the price per unit of the bulk bandwidth used to supply a local fiber network can be expected to drop.
- Transport services provide the connectivity needed to link a prospective municipal network to
 the internet. Cambridge benefits from the presence of an existing large point of presence within
 City limits, at 300 Bent Street, where several carriers have a presence. Transport costs would
 therefore be negligible if the City were to design its network with diverse fiber entrances to this
 facility. Connections to other area points of presence, like 1 Summer St or 70 Inner Belt, can be
 added as the network grows.
- Maintenance and repair costs will generally be for electronics (at both the customer's premise
 and the node) and the drops. As with the underlying dark network, Tilson estimates 1-2% of
 capital costs to be a conservative estimate of these costs.
- **Contractor management** will also require some time ranging from less than one FTE to one or two FTEs, depending on the size of the network. As above, we define an FTE as an all-in cost of \$150,000 per year.

Operating Costs for the Capital Models

Each of the build options Cambridge is exploring will result in incurring some mix of the above lit and dark network operating costs. Since so many of the costs would be present among a variety of the different capital models, it may be more useful to specify which costs would not be incurred in a given model.

Small Build

The small build option would not incur significant costs around marketing or transport. Limited network scope and a targeted user base will obviate the need for more than a very limited marketing expense. Transport will be accomplished via the City's existing network. Whether the City chooses to operate this build as an extension of the existing municipal fiber network or hires a private operator to provide lit services to customers will dictate its exposure to the other types of operating costs. Nonetheless, it is Tilson's understanding is that Cambridge has a strong preference for a third party to operate the network. If a private partner were brought in, it would use the City's network as transport to the internet, but this could be logically separated from other traffic on the network.

Table 19 lists the monthly operating costs indicative of the small build option. In general, Tilson estimates the network services provider, whether the City or a third party, to incur approximately \$45 to \$52 per user per month in operating costs, with take rates ranging from 25-75%. This assumes a total of 2,944 potential subscribers: 250 are non-CHA premises located along the fiber routes, while the remaining 2,694 premises are individual units within the 22 served CHA locations.



Pole attachment	\$125-188
Maintenance and repair	\$4,560-9,125
Management and overhead	\$4,560-18,250
Marketing, billing, and customer support	\$14,720-66,240
Bandwidth	\$5,000-10,000
Network operations and management	\$2,208-22,080
Contractor management	\$6,250
Total operating costs	\$37,430-132,130
Total operating costs per subscriber	\$50-60

Table 19: Small Buildout Indicative Monthly Operating Costs

Medium Build

In the medium build, where the City builds a dark fiber network and brings in one or more partners to provide lit services, the City will not incur any lit services operating costs. Operating expenses for the city will include maintenance and upkeep of the fiber strands and associated buildings, as well as marketing and management costs and annual pole attachment fees.

Table 20 lists the monthly operating costs indicative of the medium build option. Operating expenses for the dark network will consist largely of pole attachment and maintenance, approximately \$13,170 to 19,540 per year. Again, we assume one half of a FTE for contractor management, at \$75,000 per year.

Pole attachment	\$13,180-19,770
Maintenance and repair	\$69,840-139,675
Contractor management	\$6,250
General management and marketing	\$6,250
Total operating costs	\$19,420-25,790

Table 20: Medium Buildout Indicative Monthly Operating Costs

Full Build

A full-build broadband solution presents the greatest financial responsibility of any potential business model. Negotiations between the City and its private partner will establish how risks, revenues, and costs are shared. Indicative costs for the below dimensions are in Table 21, again assuming 25-75% take rates.

Pole attachment	\$7,700-11,550
Maintenance and repair	\$1,872,830-3,745,660
Management and overhead	\$1,872,830-7,491,320
Marketing, billing, and customer support	\$156,070-312,140
Bandwidth	\$7,280-43,670
Contractor management	\$12,500
Network operations and management	\$43,670-436,720
Total operating costs	\$674,435-2,282,800
Total operating costs per subscriber	\$45-50

Table 21: Large Buildout Indicative Monthly Operating Costs



11. Other Municipal Broadband Projects: Case Studies

Several other municipalities in the United States have already built out FTTH networks encompassing a variety of architectures and business models. This section will summarize a selection of FTTH projects and highlight key takeaways for Cambridge.

Mass-Market Broadband Examples Leverett, MA

The town owns a town-wide fiber-to-the-home (FTTH) network using Active Ethernet technology, called LeverettNet. All premises in town are connected, but not all subscribe to the service. The town-created Municipal Light Plant (MLP) entity (with a separate budget) is the custodian of the network. Crocker Communications, a local ISP based in western Massachusetts, provides data and voice services with a single one gigabit internet service tier. Holyoke Gas & Electric Telecom provides network operation services.

The Leverett network's construction was financed by tax-backed municipal bonds. Operational expenses are funded solely via revenue from broadband and telecom services. Users of the network pay a monthly network operations charge to cover the fixed operating costs of the network. The more users on the network, the lower that portion of their bill. The Leverett network relies on subscriber revenue, but only to offset ongoing maintenance costs.

The town-created Master Limited Partnership, which has a separate budget, is responsible for overall network operations (outsourced to HG&E Telecom) and assumes the financial risk of operations.

Operating and Financing Models

Leverett has partnered with one ISP, Crocker Communications, to provide the services to subscribers on the network. The Town owns the underlying network infrastructure. The network is financed by general revenue bonds, so its solvency is not dependent on the number of subscribers.

Key Drivers of Success

- Financing the capital cost of the network via tax-backed bonds instead of revenue-backed bonds
 resulted in guaranteed ability to repay the debt. The town's ability to repay a revenue-backed
 bond issue would depend entirely on getting enough subscriptions for service.
- Leverett connected all premises in town to the network as part of the initial capital outlay and network construction, whether or not those premise owners had signed up for service. This resulted in significant economies of scale and let the town spread the high fixed costs over a wider group of premises.
- Active political leadership in the town convinced residents to approve a property tax increase in order to pay for the network.

Key Takeaways for Cambridge

LeverettNet started with a focused objective to provide excellent internet access to all 1,800 residents given a dearth of acceptable alternatives. While LeverettNet's scope is much smaller than Cambridge's (aside from perhaps the CHA-only option), the town's goal of universal high quality broadband access is identical. Funding the network from general revenue provides an important backstop against lower-than-forecast take rates, and connections to all premises regardless of subscription ensured economies of scale in construction. Leverett outsourced network operations to an experienced provider, as the town had no experience in utility-style service models. Should Cambridge choose a similar model of municipally operated utility, it should carefully consider the feasibility of entering the ISP business with no prior



experience. In addition, it will need to determine whether to connect premises regardless of whether service is used and whether to hire an outside ISP, as Leverett did. A key differentiator between Cambridge and Leverett is the latter's pre-existing municipal utility. This meant that Leverett already had a significant portion of the organizational infrastructure in place to operate as a broadband utility.

Chattanooga, TN

Chattanooga's FTTH broadband fiber network is a model of a successful municipally owned and operated fiber network, with the Chattanooga Electric Power Board (EPB) performing the range of network operations responsibilities, and assuming the financial risk of operations. The citywide FTTH network was originally conceived to provide network connectivity for the EPB's smart meter deployment and is currently operated as a closed network.

The City of Chattanooga, Tennessee undertook the goal of improving broadband access for its citizens through its municipally-owned power utility, the Chattanooga Electric Power Board (EPB). One of the primary advantages of this structure for Chattanooga was that it significantly reduced the cost of constructing the network through lower make ready expenditures. Chattanooga used municipal bonds to provide funding for constructing its 170,000 service location, 8,000 mile network. The service offers tiers of 100Mbps or 1Gbps to residential subscribers and 100Mbps to 10Gbps for businesses.

Operating and Financing Models

The total project cost of the EPB network was approximately \$340 million, with \$111 million funded through a federal American Recovery and Reinvestment Act (ARRA) grant from the Department of Energy. The remaining cost of the network was funded through the City's passing of a \$229 million municipal bond to provide matching funds. The structure of the loan involved EPB's electric division lending EPB's cable/internet division sufficient funds, with the loan being repaid using revenue generated from network subscriptions. Operating cost and risk are assumed by the EPB, as it is the network internet service provider. The network is municipally owned and operated, and closed to third parties.

Key Drivers of Success

- Like LeverettNet, the Chattanooga network was financed via debt whose repayment is not dependent on the number of people subscribing to internet or phone services. In addition, Chattanooga EPB funded a significant portion of the capital cost with grants, which do not need to be repaid.
- Since the EPB network is owned by the local electric utility, it was able to better manage makeready costs on utility poles.

Key Takeaways for Cambridge

Like Leverett, Chattanooga financed its network via general obligation bonds and is not sensitive to subscription rates for repayment. With a population to serve of approximately 170,000, Chattanooga's network buildout serves potentially significantly more people than even the full buildout option would in Cambridge. Chattanooga's network is an excellent example of a municipal utility taking the opportunity to provide a new service offering to existing customers. It is also important to note that, like Leverett, Chattanooga had a pre-existing municipal utility. The utility was also able to use federal grants from the Recovery and Reinvestment Act to build a significant portion of the network – money that was specifically

⁹ Information regarding EPB's network was obtained in a phone interview with Danna Bailey, EPB's Vice President of Corporate Communications (baileydk@epb.net).



allocated to electric utilities, not broadband providers. It is unlikely that federal grants will become available again that Cambridge could use to build this network.

Lafayette, LA

Ownership/Operation

LUSFiber is a closed network and wholly owned subsidiary of the municipal Lafayette Utilities System (LUS), which provides electric and water service to the city of Lafayette. LUSFiber is a FTTH provider of internet, digital TV, and phone service with connectivity to all premises in the city. Internet speed tiers range from 3-2,000Mbps symmetric. Prices vary depending on specific services and bundles. The main network was originally built for electric substation management. In 2002, LUS formed LUSFiber and connected area hospitals and schools to dark fiber strands on the main network. Residential services began in 2009, following several years of legal battles around the city competing with Cox and AT&T/BellSouth.

Operating and Financing Models

The city issued \$110 million in revenue-backed bonds to finance the construction of the network. In the event that LUSFiber does not earn sufficient revenue to cover its debt, payment responsibility falls on LUS. The project became cash flow positive in 2012 on operating revenues and expenses, but still has upwards of \$100 million in debt. Legally, LUSFiber is a nonprofit entity. It recovers its costs via project revenue only. LUSFiber is a municipally owned and operated network, and is closed to third parties.

Key Drivers of Success

- The core network was already built for utility operations. LUSFiber runs on dark fiber strands that
 were put in the original core network, and thus did not incur a significant part of the capital cost
 of the initial buildout.
- LUSFiber received anchor tenancy from local institutions prior to offering residential service. This enabled it to gain ISP experience and an initial revenue stream.
- LUSFiber has achieved a sustainable take rate of approximately 33% of available subscribers.

Key Takeaways for Cambridge

With a population similar to Cambridge's, Lafayette provides an excellent example of a city expanding its municipally-owned utility's service offerings and providing universal fiber to the home. Like Leverett and Chattanooga, Lafayette had a pre-existing municipal utility. In addition, Lafayette undertook a controlled, phased network buildout. It first built a core network with excess capacity, strictly for utility operations. It then used dark fiber strands on that network to begin offering internet service to anchor institutions, and finally began a citywide buildout. Thus, LUS gained experience in fiber network construction, operation, and service provision in stages, building on prior experience with each succeeding stage.

Burlington Telecom

Burlington Telecom is a department of the City of Burlington, Vermont and is 100% municipally owned and operated. However, the City is in a multi-year process to seek a buyer for the system.

Operating and Financing Models

Burlington Telecom financed the capital construction of the network with a capital lease, which it paid off and replaced with two more, larger, leases due to cost overruns. After multiple capital leases, Burlington Telecom was still running an operating deficit, which was paid for out of general city revenues. While the original intent of the City was for network operations to be funded not by general revenue (taxpayer dollars) but instead by project revenue, Burlington Telecom ran out of money and used \$17 million from



the City Treasury department to support network operations. Such use of general revenue is prohibited by both the City Charter and Burlington Telecom's Certificate of Public Convenience & Necessity. The Vermont Public Services Board ordered the city to stop supporting the network with general funds, at which point Burlington Telecom defaulted on its capital lease.

The Burlington Telecom network is nominally an open access network, but the city directly provides most of the services delivered over the network.

Key Causes of Failure

Burlington has a municipal electric utility, but the Burlington Telecom network was operated as an entirely separate entity. Under Vermont law, cross-subsidization is prohibited. Therefore, Burlington Telecom could not use any of the utility's personnel or systems. Thus, Burlington Telecom was required to learn key processes and organizational models from scratch.

Political infighting and operational mismanagement have been the biggest sources of trouble for the BT network. A former mayor prohibited the network from offering service outside Burlington city limits until all premises in the city were connected to it, despite the fact that the network was designed with excess capacity to serve outlying areas and expected the additional revenues from serving outlying areas in its financial plans. In addition, the city experienced significant cost overruns on the project over the course of several years, which that previous mayor's administration hid from the public. Finally, the network was financed based on projected revenues that did not materialize due to substantially lower take rates within Burlington.

Key Takeaways for Cambridge

A successful fiber to the premises network requires sustained political support and accurate revenue projections. Upon or before committing to a plan, the City should get a reasonable understanding of demand levels and locations. This will help either determine performance of a full-build network, or help the City determine key areas for initial buildout focus if it chooses the dark fiber option. Burlington highlights the risk of starting a municipal broadband utility without having an existing utility organization to leverage. It also highlights the risk of relying solely on user fees and voluntary subscription without a thorough understanding of how many people will sign up for service. Still, there is a limit to the effectiveness of research on likely take rates and other business assumptions. Research can reduce risk but not eliminate it, as even well-planned business ventures can fail.

CityNet (Santa Monica, CA)

CityNet is currently a 100Gbps network in the city of Santa Monica, California, spawned by the City's need to reduce its data access costs. With a similar population to that of Cambridge, Santa Monica's story provides an excellent example of one path the city could take. CityNet serves primarily businesses. After forming a task force evaluating several different approaches, Santa Monica decided to pursue a fiber network in 1998. The first step in developing its fiber network was for Santa Monica to lease an institutional fiber network from the local cable TV operator. That network was expanded to connect 43 city buildings as well as school and college facilities.

When it leased the institutional network, the City funded the network expansion but shared the operations and maintenance costs with the local school district and college. The operational cost savings derived from this shared cost approach reduced the combined telecom costs by \$500,000 per year shortly after the network went live in 2002. From here, the City utilized the savings to build its own 10Gbps municipal fiber network, from which it began leasing its excess dark fiber to local large businesses.



Because of low monthly fees, these businesses were willing to fund the cost of building fiber from the backbone to their buildings. In this manner, Santa Monica's network was extended at no cost to the city. In 2009, the city made an additional investment in the network in an effort to provide lower cost bandwidth to small businesses in the area. It did this by leasing a fiber connection to a major colocation center in Los Angeles, 15 miles away, and getting transport from a service provider. CityNet was upgraded to 100Gbps in 2014, a move applauded by Santa Monica's large film industry, which regularly transfers large files.

Of particular interest to Cambridge will be CityNet's pilot Digital Inclusion program. The Digital Inclusion program is designed to provide internet access to residents of Santa Monica's affordable housing buildings. Forty-six percent of households in Los Angeles County with annual income under \$30,000 do not have internet access at home. Digital Inclusion is designed to bridge this gap. In December 2015, the first affordable housing building was connected to CityNet, providing residents a 10Gbps connection. Depending on the outcome of this pilot connection, the city may expand CltyNet to other affordable housing developments as a prelude to general residential FTTH service.

Financing and Operating Models

CityNet is an example of a pay-as-you-go network, where expansions are built to serve demonstrated demand. The network's revenue is \$300,000 per year, which is adequate to fund network operations and maintenance while also supporting a network of 27 Wi-Fi hot spots throughout Santa Monica. The city uses its nearly \$200,000 in remaining capital funds as a revolving capital improvement project account. This account funds construction for network expansion, which is repaid by customers as the network continues to expand to their premises.

CityNet's requirement that customers pay for their own connections slows the growth of the network, but short of receiving a stimulus grant, CityNet will continue a policy of expanding based on demand alone. While the city provides internet access directly, it also makes the network available to third-party providers on an open-access basis.

Key Drivers of Success

- Capital costs were largely paid through telecom savings, allowing the city to fund the initial network backbone at little to no additional cost.
- The city uses excess funds for capital improvement and funds network growth directly via new subscribers.

Key Takeaways for Cambridge

A pay-as-you-go model could be worth considering if the City wants to limit large capital expenditures and is willing to accept more incremental progress. It would ensure that fiber is available in areas where there is demonstrated demand, and that fiber could be expanded to other areas as demand materializes. Of course, the City could choose to fund expansion to these other areas itself if it deems such expansion worthwhile to acieve universal access goals in underserved or lower-income neighborhoods.

UTOPIA - Utah

The Utah Telecommunication Open Infrastructure Agency (UTOPIA) is a consortium of 16 municipalities in the Salt Lake City area that builds and owns a FTTP network using active Ethernet. The network is open access, with multiple ISPs operating on the network. UTOPIA also provides public Wi-Fi service in parks and public buildings within its member cities. Each premises to be connected to the UTOPIA network must pay a \$2,750 installation fee. Available speeds range from 100-1000 Mbps.



The constituent towns have borne all operating risk for the network. According to UTOPIA's website, annual operating costs are approximately \$215,000. Constituent towns have attempted to make up the shortfall by raising property taxes or levying a mandatory utility fee on all homeowners (regardless of whether they are connected to the network). Taxpayers have generally voted down these proposals. UTOPIA is often held as an example of a failed attempt at constructing a viable multi-town broadband network.

At least some of the network's insolvency is due to a far lower take rate than planned: the network currently has only about 11,000 subscribers versus the 50,000 anticipated. FY 2014 revenues totaled \$6.9 million, against expenses of \$26.8 million and outstanding debt of \$241.2 million.

Individual subscribers have a variety of options for funding the \$2,750 installation fee:

- Lump sum payment
- 6% financing: \$300 up front and \$30/month for 10 years
- 7.9% financing: No money down and \$25/month for 20 years

The installation fee is for the physical network connection and hardware, and is in addition to service fees that the ISPs charge.

Financing and Operating Models

UTOPIA conducted its initial financing round with a \$185 million bond issue in 2004. In 2006, UTOPIA received an additional loan of \$66 million from the USDA's Rural Utilities Service to complete the network buildout. After paying only \$21 million of the additional loan, the USDA suspended further payments in 2008, citing materially adverse circumstances in UTOPIA's operations. The network is currently seeking funds to complete the buildout, which was to be completed by 2007. UTOPIA has been in discussion with Macquarie Capital regarding a possible buyout.

The UTOPIA network member cities sought the initial bond funds as a unit, in order to pool their collective bond ratings and tax authority. Cities pledged sales tax revenues as collateral for the bonds. Debt service was to be satisfied by project revenues, with sales taxes making up any shortfall.

UTOPIA is an open access model, and currently has 20 ISPs active on the network. It is worth noting that the incumbent providers (Comcast, CenturyLink, and Frontier) have refused UTOPIA's offer to use the network. In fact, they have actively campaigned against UTOPIA, with considerable success. Many area towns are now prohibited by state law from joining UTOPIA.

Key Causes of Failure

- UTOPIA based its revenue projections on take rate assumptions that, in hindsight, turned out to be wildly optimistic. The network took on debt based on these faulty assumptions that it cannot repay.
- The UTOPIA network intended to cover a very large geographic footprint from the start, thus incurring very large capital expenses up front, and without guaranteed anchor customers.
- Successful lobbying by incumbent providers has prevented other towns from joining UTOPIA, thus
 constraining growth.

Key Takeaways for Cambridge

While UTOPIA's geographic reach is significantly larger than any buildout Cambridge contemplates, it presents a cautionary tale on the risk of building an entire network oneself and incurring all the associated capital cost, especially without first gaining a thorough understanding of likely demand. UTOPIA leapt to



building the most expensive, most demanding buildout option with the expectation of "if you build it, they will come." And not nearly as many people came as the network's owners hoped.

New Hampshire FastRoads: Rindge, NH

The Rindge fiber optic network is part of the larger New Hampshire FastRoads project, an open-access middle and last mile network spanning 22 towns and 220 anchor institutions in western New Hampshire. FastRoads is owned by the New Hampshire Community Development Finance Authority, the Monadnock Economic Development Corporation, WCNH.net, and towns in the Monadnock region.

The towns of Rindge and Enfield are the locations of the initial FTTH pilot project, with initial speed tiers of 10-1,000 Mbps.

Key Issues

- The Rindge network has a variety of anchor customers, thus providing guaranteed revenue for operating expenses
- The project received a grant from the NTIA for the bulk of its construction costs, and thus has no debt to pay off.
- The project has struggled to expand and achieve scale.

Financing and Operating Models

The project has been funded primarily from a NTIA/BroadbandUSA grant of \$44 million under the American Recovery & Reinvestment Act of 2009. FastRoads is a sub-project of the broader Network New Hampshire project. Total construction capital was \$7.6 million.

FastRoads operations are outsourced to a third party network operator. Costs and risks are borne by the participating communities and the Monadnock Economic Development Corporation. Participating ISPs pay FastRoads a percent of their revenue, based on their network utilization. It is worth noting, however, that currently only one service provider offers residential service on the network, while three providers offer small business services.

Key Takeaways for Cambridge

FastRoads is an example of a wide-area dark fiber network that struggled to attract service providers. In addition, the FastRoads network was built before securing agreements with service providers, resulting in service providers having significant negotiating leverage when the network was built. FastRoads illustrates the limits to the ability of a small network to attract significant interest from ISPs to provide residential and small business services.

Vermont Telecommunications Authority

The Vermont Telecommunications Authority (VTA), a state authority tasked with improving the state's communications infrastructure, created three regional dark fiber networks in the state.¹⁰

East Central Vermont

The East-Central Vermont network spans over 100 route miles. Begun in 2012 as the Orange County Fiber Connector, a 36 mile fiber route linking several towns in the area, the network has expanded greatly. It currently consists of approximately 85 miles of 144-strand cable, which was chosen to provide capacity well in excess of any possible forecast need.

¹⁰ In 2015, the VTA and its assets were merged onto the Connectivity Division of the Vermont Department of Public Service.



VTA offered dark fiber to service providers, utilities, and government entities under two alternative subscription models, detailed below. In both cases, customers were responsible for repair costs, either via self-insurance or taking out insurance to cover such costs.

- Customers willing to commit before the start of construction were able to take an "Initial Offer"
 wherein they paid an up-front capital cost proportional to the number of strand-miles they leased,
 and then a share of operating costs proportional to the number of licensed strands. Initial offerees
 were allowed to offset their share of capital costs by committing to expand the network via
 construction of laterals and drops to customers.
- 2. Customers who did not take advantage of the Initial Offer paid a flat monthly rate for a term of 3-20 years. The rate was priced per strand-mile and intended to recover the operating cost of the dark fiber, plus contribute to the original capital cost.

The largest user of the network is ECFiber, a LLC owned by 23 area municipalities whose mission is to provide fiber internet access in member communities. ECFiber has built its own fiber network to branch off the underlying VTA network, of which it leases approximately 25% of capacity. ECFiber, in turn, has hired a local ISP, ValleyNet, to operate the network and provide service, which is sold under the ECFiber name. Service is available in tiers up to 500Mbps. An alternative use case is that of FairPoint, which leases fiber on the network as middle mile infrastructure to connect DSL remote terminals.

It is worth noting that the spur of the original VTA network connecting the towns of Bethel, Hancock, and Rochester was built despite those communities having service levels that, at the time, the VTA deemed above its minimum threshold of service. The VTA justified this buildout under its second mandate to improve cellular connectivity. A significant portion of that route was part of the VTA's cellular target corridor, in which the VTA determined there was a lack of capacity for cellular backhaul. Thus, the VTA was able to satisfy its cellular mandate while providing enhanced broadband connectivity above and beyond its mandate. This is an example of how a dark fiber network allows the developer to "spend the same dollar multiple times" and underscores the flexibility inherent in dark fiber networks.

Putney, Vermont

The VTA built a small dark fiber network of approximately ten miles in the town of Putney. It currently has one customer, Southern Vermont Cable, which bought capacity on the network under the Initial Offer. Southern Vermont Cable delivers services to residents via an all-fiber network, not a hybrid fiber-coax network as is typical of cable operators.

Northeast Kingdom

The Northeast Kingdom, in that remote corner of the state, is home to the 160 mile Northeast Kingdom dark fiber. This network was created in part by VTA construction, and in part by swapping strands on fiber segments built by a local economic development entity. Unlike the other two segments, funding for this network was committed by federal grant and state earmark prior to any commitments from last-mile providers to use the fiber to directly serve homes and businesses. In addition, most of the non-VTA constructed segments were designed and built primarily as middle-mile facilities. For these reasons (and the very low density of end users), the network has not been used as a FTTP network. Customers include:

- Vermont Electric Co-Op, which leases fiber for communication with remote infrastructure
- VTel Wireless, which leases fiber strands for backhaul for an LTE network
- Long-haul connectivity services between Boston and Montreal.



Financing Model

All three VTA networks received their capital via grants from Vermont's capital budget, derived from general obligation bonds on the state's revenues. Thus, there was no obligation for the VTA to repay any of its capital costs. In addition, parts of the Northeast Kingdom fiber network received were built with federal grant funds.

Key Takeaways for Cambridge

The three VTA networks show the inherent flexibility of a dark fiber solution. In East-Central Vermont, the network accomplishes separate goals of improved cellular and broadband connectivity. The three networks collectively support a Fiber-to-the-Premise operator, a DSL solution, a cable, and wireless broadband service. However, if the goal of a fiber network is to spur Fiber-to-the Premise service, the Northeast Kingdom network shows the importance of obtaining commitments from such a provider to use the network up front.

Westminster, MD

Westminster is building an open-access last-mile network using GPON technology, to be completed in 2016. By constructing only the last mile, the town provides within-reach connectivity to all residents without spending the considerable extra sums involved in building drops and providing electronics. Residents interested in connecting to the network work with their selected ISP to build the drop and provide electronics.

The town began with a conservative approach to build its network using the "fiberhoods" strategy: expanding the network in phases to neighborhoods that meet a minimum commitment to service¹¹. After an initial pilot project in 2013 connecting an industrial park and retirement community, the town decided to build a further phase of the network. Interest quickly grew, however, and the town resolved, based on pent-up demand, to skip the planned phasing in favor of a full town-wide last-mile network. The full network is expected to be completed in 2016 and will pass all premises in the town.

The pilot project connecting the industrial park and retirement community was funded by a \$1.2 million appropriation from the city's rainy-day fund. The remainder of the buildout is being funded by a \$6.2 million bond (extensible up to \$21 million) to be paid for by project revenues. If revenues are insufficient to cover the debt, however, the city has also appropriated \$6.2 million from its tax revenue stream to be used to cover any shortfall. The city's self-described "very, very conservative" expectation is that it will be able to cover debt service and maintenance costs within three to five years of project completion¹².

The Westminster-built network is an open access network owned by the town. Virtually all of the network is underground, since other utilities in the area are also underground. A sole ISP, Ting, has been selected to provide service on the network, but other ISPs will be able to participate on the network at a later date. Ting pays the town for leasing its fiber. This reduces the city's exposure to operating risk while guaranteeing a certain revenue profile. Middle-mile connectivity is provided by the existing Carroll County Public Network, a middle-mile network originally built to connect county buildings and schools, but which has recently started leasing fiber strands to private parties.



¹¹ http://goo.gl/Pwa6P5

¹² http://goo.gl/RNcvem

In developing the project, City Council President Robert Wack noted that Comcast and Verizon also offer service in the city, but there is widespread dissatisfaction with their service quality and availability. The city government noted that fiber to the home was the only way to "take this city into the future." ¹³

Key Takeaways for Cambridge

The project's innovative approach regarding minimum demand guarantees and risk sharing with the local ISP showcases the flexibility of a dark fiber platform. In addition, omitting drops and network electronics results in tremendous cost savings to the town by transferring those costs to only the people who wish to pay them.

South Portland, ME

In 2014, the city of South Portland commissioned GWI, a Maine ISP, to build, own, and operate a last mile network serving primarily schools and city buildings. With the city of South Portland as an anchor tenant, GWI self-funded the \$150,000 cost of the initial network phase. Over two ensuing phases, the network has expanded to approximately four miles at \$300,000 in total costs.

As noted above, the South Portland network was designed mainly to provide connectivity to schools and various municipal buildings. Homes and businesses located along the route can connect to the network for a \$300 construction fee. GWI solicits interest from residents throughout South Portland and says it will consider expanding service from the existing backbone into neighborhoods where there is sufficient demand to present an attractive business case.

One interesting aspect of GWI's arrangement with South Portland is that GWI pays 5% of project revenues to the City. GWI and South Portland view this as akin to a franchise fee for a cable operator. In South Portland, GWI specifically agrees to allow other operators access to the network. Nonetheless, Tilson believes this arrangement could expose the City to the risk of allegations of impropriety, since the City is incentivized to maximize GWI's revenues and thus could regulate the market to discourage competition.

Key Takeaways for Cambridge

Third party ownership and operation can provide a route to higher broadband penetration with relatively little risk. But relying on a third party to achieve Cambridge's goals of Equity and Affordability will likely not be satisfactory, as market forces alone will likely not work entirely in the city's interests.

Targeted Population Examples: Low-Income Housing

Should the City of Cambridge elect to build only a small network serving Cambridge Housing Authority properties, the following examples will be pertinent.

Madison, WI

Overview

The city of Madison is in the process of building a pilot FTTH project in four low-income neighborhoods. Its initial RFP, released in mid-2015, received three proposals; two were for wireless solutions. The RFP specified that the city would prefer a wireless or LTE solution, so there was some surprise that it opted for the sole non-wireless proposal. Madison's mayor, Paul Soglin, has long been a vocal proponent of FTTH, so the move was not entirely surprising. The city will own the network, and ResTech, a local ISP, will be the network operator and internet service provider.

ResTech is building the pilot network and connecting it to Madison's existing municipal fiber backbone, the Metropolitan Unified Fiber Network (MUFN), a 132-mile fiber backbone built with a \$5.1 million grant



¹³ http://goo.gl/BRX54H

from the American Recovery and Reinvestment Act of 2009. MUFN currently serves hospitals, municipal buildings, and other community institutions.

Funding and Service Tier

The city passed a budget amendment to its initial \$150,000 allocation allowing it to pay for the entire project, currently estimated at \$512,000. ResTech will provide a single tier of service: 10Mbps symmetric for \$9.99/month.

Risks

The city has not analyzed demand for the service in the four neighborhoods, or what the probable take rate will be. Indeed, in a show on the local community radio station, it was said that this is the single largest unknown in the network's development.¹⁴

Under Wisconsin law, cities that wish to offer municipal broadband must perform a cost-benefit analysis and hold a public hearing, as well as obtain Competitive Local Exchange Carrier (CLEC) certification. Madison states that it will conduct the cost-benefit analysis one year into the network's operation. If the analysis is promising, the city will consider expanding the network to all city premises.

More troublesome for the project, under state law, municipal broadband networks may not offer phone or live broadcast video services; they can only provide Internet service. Being unable to offer additional services cuts off municipal providers in Wisconsin from potentially important alternative revenue streams, making it more difficult to develop a profitable network. The Federal Communications Commission is currently debating new rules that would make it illegal to restrict the types of services municipal broadband networks can offer.

Key Takeaways for Cambridge

Madison is taking a staged approach to a potential wider FTTH buildout. By building a pilot phase first, the city will better understand real-world impacts of the choices it makes, on a smaller scale than a full FTTH deployment. It will also learn more about the suitability for its needs and risk profiles of various ownership/operating models. In addition, by building the pilot phase to serve low income residents, the city can achieve the aims of Equity and Affordability, as well as Local Control, while gaining this greater understanding.

Austin, TX

Overview

The City of Austin has partnered with Google Fiber to receive its symmetric gigabit broadband internet service through a State of Texas franchise. Speeds of 5 mbps download and 1 mbps upload will be free of charge to 100 community anchor institutions, including the Housing Authority of the City of Austin's (HACA's) properties. The initial plan was for Google Fiber to install broadband internet access for residents at the computer labs of these developments. But the HACA looked to Google Fiber and key community partners to help achieve its two year strategic plan: bringing basic broadband internet into each low-income household. By Google responding favorably and entering into a partnership with HACA, along with HACA receiving a grant from the Community Connections Program, the "Unlocking the Connection" program was rolled out to provide free, basic in-home broadband access for 4,300 public housing residents at 18 HACA properties. HACA's nonprofit subsidiary, Austin Pathways, is the entity charged with



¹⁴ http://goo.gl/HyCA4T

seeking funding and implementing the Unlocking the Connection initiatives. The City's project with Google Fiber is divided into three phases, with each phase connecting 6 out of the 18 HACA properties.

Funding

Funding for the initiative is provided in part by the Ford Foundation, the Open Society Foundation, and by key gifts from the following in-kind partners: Austin Community College (ACC), IBM, Freescale, Rackspace, The University of Texas Moody College of Communication, and EveryoneOn.

Capital Costs

The first phase of the Unlocking the Connection initiative is expected to cost \$1.4 million. While Google has not disclosed the total cost of its Austin network, industry analysts estimate the per-premises capital cost for its Kansas City network at approximately \$560.

Operating Costs

As the network operator and internet service provider, the operating costs are borne by Google Fiber. Additionally, Google Fiber has waived the \$300 connection fee per household for all HACA residents. Per the terms of the contract between HACA and Google Fiber, basic internet access will be provided to residents free of charge for ten years.

Risks

HACA and the City of Austin are in a public-private partnership with Google Fiber. In this specific business model, the risks to HACA and the City of Austin are limited, with the primary tradeoff being no control of the network. The other risk — and potential barrier for low-income Austin residents — is the \$10 pre-registration fee that HACA or its residents must pay to Google Fiber in exchange for its services. Otherwise, Google Fiber constructs, operates and maintains 100% of the network at its expense in exchange for access to Austin's municipal assets and existing network infrastructure free of charge.

Key Drivers of Success

- A large amount of political support was received early on, with a strong commitment to improve broadband availability. There was strong collaboration among stakeholders, and a thorough planning process was put in place.
- Citywide fiber access is being rolled out in phases by Google Fiber, an experienced developer.
 Phased development allows for a more orderly project execution, and makes it easier for Google Fiber to scale the network.
- The city allowed Google Fiber to utilize its existing infrastructure in lieu of Google Fiber needing to build its own facilities and pass those costs onto the customers.

Key Takeaways for Cambridge

The Google Fiber case in Austin demonstrates the potential of partnering with a third party ISP who is building a broader network in achieving equity goals. Should Cambridge select a model involving a third party, it should seek opportunities for the third party to support the City's goals. In addition, Cambridge may wish to identify and select private partners who would be willing to subsidize portions of the network for low-income residents for the attendant goodwill.

Fremont, CA

Overview

Eden Housing, an affordable housing developer, opened Cottonwood Place in Fremont, California in 2012. It is a mixed-use development that combines housing and health care services for low-income seniors age



62 and older, and comprises a partnership between Eden Housing, the City of Fremont, and On Lok Lifeways, a senior health services organization. In each of the 98 units at Cottonwood Place, broadband internet access is offered free of charge, with Eden Housing paying the full cost of wired broadband access and providing a free modem to each unit.

Funding

Broadband internet deployment at Cottonwood Place was 100% financed by Eden Housing. However, Eden Housing was able to receive tax credits through California's Qualified Allocation Plan (QAP) application for Low Income Housing Tax Credit (LIHTC), which awards additional points to applicants who offer in-unit broadband access to residents.¹⁵

Operating Costs

The total cost of service incurred by Eden Housing, Inc. is \$190 per month for the entire housing development. Service is provided to all residents free of charge. 16

Risks

Eden Housing's ISP may raise prices or go out of business.

Key Drivers of Success

- The funding for the project was readily available by Eden Housing, Inc., and they seized the opportunity of taking the California Low Income Housing Tax Credit in the process.
- All operating expenses incurred by Eden Housing at Cottonwood Place are accounted for in their general operating budget.

Key Takeaway for Cambridge

There are potential tax benefits for providing service to low-income or otherwise qualified residents.

Other Low-Income Broadband Initiatives

ConnectHome

While not a specific network, an overview of ConnectHome is in order. ConnectHome¹⁷ is a US government program unveiled in July 2015 by President Obama to expand broadband access to low-income households in 28 communities around the country, including one tribal nation. Under the program, the federal Department of Housing and Urban Development has partnered with eight national and local ISPs, including Google Fiber, CenturyLink, and Cox Communications, to provide low-cost broadband service to low-income Americans, with initial focus on households with children. The program also pays for computer literacy training via a partnership with Best Buy and for reduced-cost computers and tablets via grants from private donors, as well as online course materials including SAT prep.

Existing ISP Programs for Low-Income Customers

Several ISPs offer unpublicized tiers of service for low-income customers. In the City of Cambridge, Comcast currently offers their Internet Essentials Program. Details of selected providers' programs are in Table 22 below.



¹⁵ Eden Housing's Cottonwood Place

¹⁶ Ibid.

¹⁷ https://goo.gl/9FGtLM

Provider	Details
CenturyLink	InternetBasics program provides 1.5Mbps service for \$9.95/month with a 12 month contract. Qualifications vary by state, but generally require some kind of participation in benefits.
Comcast	Internet Essentials program provides 10Mbps download speeds for \$9.95/month to families with at least one child in the National School Lunch Program and who have no outstanding debt to Comcast within the last year. The program requires no credit checks or contracts, and includes a free Wi-Fi modem.
Cox	Connect2Compete program provides up to 10Mbps download speeds for \$9.95/month for families with at least one child in the National School Lunch Program and who have no outstanding debt to Cox within the last year. The program requires no credit checks or contracts, and includes a free Wi-Fi modem.
Google Fiber	Basic Internet Plan provides free 5Mbps service but users must pay a \$300 setup fee, which can also be spread into 12 monthly payments of \$25.

Table 22: ISPs' Low-income Broadband Plans





12. Lessons Learned from Other Municipal Projects

In the course of its consulting work, Tilson has seen many municipal FTTH projects at varying levels of planning, completion, and operation. From this broad experience base, Tilson has identified several lessons learned, all of which are reflected in successful projects. Cambridge is early enough in the planning of its potential project to incorporate these lessons. Some of these lessons learned would be applicable to any broadband project, public or private. This section discusses a range of these factors that any new project should consider.

Know Your Objective(s)

A clear, well-defined objective or limited set of key objectives will help any project better navigate its trade-offs and recognize its opportunities. For example, many projects are built out in stages as a way to stretch out their capital costs. Sometimes, a project can face a choice between a network build-out that reaches many but not all of the homes, businesses, and institutions in a targeted area, or a comprehensive build-out that is more expensive in the short run, but perhaps less expensive in the long run—but only if reaching all premises in the area is the project's objective. Clarity will help projects navigate this and other similar trade-offs. With its defined goals, the Cambridge Task Force has a baseline set of objectives in place. In addition, even though the cost of a project isn't captured in a specific goal, cost will always be a constraint to a greater or lesser degree.

Look for Ways to Build Multiple Value Streams from the Same Investment

Many municipalities that have built broadband networks for their entire communities started by leveraging expenditures that they were already making or investments that could be at least partially justified by other city operation. Cities with utility operations are prime examples of this, with opportunities to leverage operational support systems and staff, as well as investments in communications infrastructure for smart grid or other utility system data and control. Other examples include re-directing expenditures already made to purchase telecommunications services for city offices or schools. These can be "anchor tenants" on a network. Unfortunately, in too many public bodies, a siloed approach, where different organizations act independently, is the default.

Traffic lights In building a network, there are opportunities to build in flexibility for multiple use cases (and multiple potential funding streams) that can be squandered unless the project is designed and operated thoughtfully. For example, a fiber network can not only be a means of delivering broadband to homes and businesses—it can also serve wholesale dark fiber applications like connecting wireless towers to base stations. In Cambridge, one potential other use of a dark fiber platform might be to provide cellular and wireless broadband backhaul services as providers continue their build-outs of distributed antenna systems and small cells in urban areas.

Carefully Consider Risks

No broadband project is risk-free. That said, it is possible to mitigate or minimize inevitable risks, and choose the risks that you are best able to tolerate or control. Following are a list of key categories of risks. For each category, it is important to ask each of the following questions:

- (i) Do we understand the risk?
- (ii) What is our level of exposure?
- (iii) Do we have the means to mitigate or avoid it?



- Cost risk. In some cases, projects costs more to build and/or operate than originally forecast.
 Many of the other forms of risk can cause or exacerbate this risk. It is important to understand
 how conservative your cost assumptions are, and the impact of potentially higher costs. It is also
 important to understand who bears the risk of higher costs. Failure to understand cost risks can
 lead to public entities committing to projects that are financially brittle and unravel under
 financial stress.
- **Execution risk.** This risk speaks to the capacity of organizations to manage and perform the tasks they are called upon to do. It can come into play at either the construction phase or the operational phase. Successful public broadband projects often have these organizations doing those parts of the project that are like activities that they already do successfully. For example, many of the cities delivering broadband as a municipal ISP were previously providing another utility service, such as electricity.
- Technology risks. Telecommunications is a field subject to rapid technology change. This represents the risk of making technology choices that turn out to be wrong or just more quickly made obsolete than they can be paid off. Not all types of telecommunications infrastructure, however, is equally subject to technology risk. Electronic equipment in wireless, fiber, and other wired networks tends to become obsolete much more rapidly than some of the "hard" infrastructure, like fiber optic cable, poles, conduit, and towers. In focusing on fiber solutions, Cambridge is mitigating its technology risk since fiber is the most "future-proof" solution for broadband.
- Market risks. Any project that relies on broadband users to voluntarily sign up for service faces market risk, especially if those users have other choices for service. Incumbent providers usually do not sit still, but may lower prices or improve services in an effort to retain market share. While some communities consider these to be good outcomes, if a public project has a business case that depends on market assumptions that are no longer valid, or never were in the first place, the result can be unsustainable. Strategies for mitigating this risk are discussed below. This will be particularly of note to Cambridge, with its major incumbent service providers.
- **Political/regulatory risk.** Public entities exist in a political and legal context. Successful projects have had a supportive (or at least sufficiently supportive) political and regulatory environment, and one with support that is deep enough to endure requests to stop, limit, or otherwise constrain a public organization's involvement in broadband projects.

Understand Demand

The level of demand among users for service on a new network is a key factor in determining the success of a project. This includes its financial success, but obviously a network that has limited users also has in some sense limited benefits.

The ability to achieve sufficient demand is a key predictor of financial success. It isn't just the total number of users that matters. It also means having users who will pay enough for services to offset the operating expenses for providing the services, as well as the cost of required debt service from the construction of the network. Some projects can be caught in a bind between the need to charge rates high enough to cover costs and low enough to meet public policy objectives for price and affordability. It is important to determine if rates that are required of a public project are in fact subsidy rates, and if so, where that subsidy is coming from.

Different projects have approached this question in different ways. Some do careful prior assessments of demand, sign up anchor users in advance and/or use presubscription campaigns among residents and only build to where there is sufficient user demand and revenue to financially support a project.



Others, committed to a citywide build-out, have pledged general tax revenues as necessary to fund their projects, or created other mandatory charges on all residents. In essence, these projects create *de facto* 100% subscription level levels, although at the cost of charging people and organizations regardless of their use of the network.

Target the Negative Outcomes You Most Want to Avoid

With thought and careful planning, it is possible to reduce the likelihood that a public broadband project will fail to meet key objectives. However, sometimes common goals for public projects come into conflict, and having a clear set of priorities will help Cambridge choose. For example, here are three objectives that a municipal or other public project might have:

- Minimize any negative impact on taxes.
- Minimize any impact on credit rating or credit reputation.
- Minimize likelihood that non-monetary objectives are missed (for example, we will use extending improved broadband to all parts of the city).

It is not likely possible to optimize all three. For example, a city borrows using a revenue bond to fund a broadband project and it wants to cover the whole city. Hopefully it has a positive business case, has estimated costs well, understands its market accurately, and executes strongly. But if project revenues aren't sufficient to cover the costs of a project, it has to choose. If the project isn't yet finished, it might be able to limit the project build-out to the most profitable areas, impacting its coverage objective. It could make up the difference in the bond using general revenue, impacting its tax objective. Or it could negotiate with the bondholders or default, impacting its credit objective.

Of course, it may be possible to take other steps to mitigate adverse outcomes for all three objectives, but usually only by giving on some other objective, such as contracting with a private partner to take on the financial exposure for delivering and operating the project within defined financial parameters. That is likely to impact other aspects of the project that the public entity may value more or less than what it is gaining, such as contracted cost or degree of control over the network.

Look for Alignment in Public-Private Partnerships

Increasingly, some companies are willing to form Public-Private Partnerships (PPPs) with public entities on broadband projects. These PPPs can have advantages. They can bring operational expertise into a project. They can help create economies of scale for smaller projects by leveraging an existing business's operation. PPPs also provide a means for sharing risk and reward with a private partner.

In considering a PPP, it is important to look for a strong alignment of interests. PPP agreements are often long-term agreements. It is important to understand why the private partner's long-term interests on important items like coverage, upgrades in service, and pricing are more or less aligned with the outcomes you want to see. PPPs always involve surrendering some amount of control to the private parties. If basic interests, while not necessarily the same, are not generally aligned, the objectives of the project can begin to drift away from the reasons that the project was important to the public partner. Strong contracts, while very important, are not a substitute for alignment of interests. Enforcing contract language on an under-performing party can be time-consuming and expensive, and it can put a cloud over the project that is the subject of the PPP. As with any outsourcing venture, of which a PPP can be considered a specialized case, the more that parties are policing contract compliance, the less likely the venture's success.



Finally, be wary of PPP agreements that are favorable to a fault in the direction of the public entity. A private party that discovers that it cannot make money will be less motivated and cooperative.





13. Regulatory and Public Policy Analysis

Generally, the public policy framework for municipal broadband activities in Massachusetts is strong and supportive. There is an established public policy framework that Cambridge could follow whether it decided to operate a municipal broadband utility, or enter into a public-private partnership. By following this established pathway, Cambridge can benefit from other municipalities' experience.

The Municipal Light Plant

Municipal Light Plants (MLPs) were originally a type of organization created to allow municipalities to provide electric generation and distribution. Today, however, MLPs are also a vehicle that can facilitate municipal entry into the delivery of broadband. In 1996 Massachusetts law changed to allow the state MLPs to go into the telecommunications business¹⁸. Since then, ten (10) electricity-providing MLPs have availed themselves of this option: Braintree, Chicopee, Concord, Holyoke, Norwood, Russell, Shrewsbury, South Hadley, Taunton, and Westfield. Holyoke Gas & Electric (HG&E), one of these MLPs, created Holyoke Gas & Electric Telecom, a fiber optic network to serve community needs, in 1998. It has expanded its offerings beyond that initial project to include the provision of telecom services to local businesses. It also serves as the Internet Service Provider (ISP) for the neighboring city of Chicopee's Electric Light Department (CELD) and for the town of Greenfield, 30 miles away.

The use of the MLP is not limited to municipalities that are delivering electricity services. A number of other Massachusetts towns have established MLPs in order to develop their own fiber networks to connect to the state-owned MassBroadband 123 network, including the Town of Leverett, described in the case study section of this report. (Holyoke Gas & Electric Telecom also provides network operations support to Leverett's MLP.) It is worth noting, as the Leverett example illustrates, that the use of an MLP does not preclude the development of a public-private partnership in combination.

Furthermore, an MLP can join with other public corporations as a cooperative for mutual benefits of all its members. Cooperatives can have a board of at least 3 members, and directors and officers of cooperatives have immunity from liability equivalent to similar for-profit corporations in Massachusetts.¹⁹

In short, MLPs are now established in Massachusetts as a vehicle for municipalities delivering broadband services, and if Cambridge were to advance its interest in the development of a fiber optic network, it should consider establishment of an MLP as a means for doing so.

Considerations for Public/Private Partnership

One potential limitation to a potential public/private partnership for providing expanded broadband access in Cambridge is the "anti-aid amendment" to the Massachusetts Constitution, which states that public funds cannot be given or loaned to private individuals or organizations for their private purposes:

No grant, appropriation, or use of public money or property or loan of credit shall be made or authorized by the Commonwealth or any political subdivision thereof for the purpose of founding, maintaining or aiding any infirmary, hospital, institution, primary or secondary school, or charitable or religious undertaking which is not publicly owned and under the exclusive control, order, and supervision of public officials or public agents.²⁰

²⁰ Massachusetts Constitution, Article 18, Section 2 as amended by Article 23.



¹⁸ Massachusetts General Laws, Chapter 164, Section 47E

¹⁹ Massachusetts General Laws, Chapter 164, Sec 47C

Historically, this amendment has primarily been focused on denying public funding for private schools.²¹ Some related issues that have been identified are:

- 1. While governments can't provide grants to non-profit agencies, they are allowed to purchase services from non-profit organizations in the same way they purchase services from for-profit entities.²²
- 2. State funds can't be used for improvements to private historical residences, though federal grants are available for such purposes.²³
- 3. In some cases, municipalities have eliminated subsiding non-profit programs such as food banks, in response to concerns about violating this amendment.²⁴

Given existing precedent for the establishment of public-private partnerships discussed above, this concern seems less likely to present a fundamental barrier, and more likely to be merely a factor to examine in the City's legal review of the structure of a public-private partnership.

²⁴ http://www.masslive.com/news/index.ssf/2015/05/easthampton mayor invokes 1855.html



²¹ http://paceorg.net/issues-and-advocacy/massachusetts-anti-aid-amendment/

²² http://www.mass.gov/dor/docs/dls/mflb/opinions/2006-75.pdf

²³ http://www.mass.gov/dor/docs/dls/mflb/opinions/2006-230.pdf

14. Conclusion and Recommendations

Cambridge is already comparatively well-served in broadband versus many other parts of the United States. High speed broadband is generally available within City limits, and adoption of home broadband service is very high compared to national averages. Higher speed services are coming; Comcast has announced it will provide gigabit service across all of its national service footprint by 2018. Parts of the City have several incumbent carriers to choose from, at least for certain market segments, such as larger businesses and institutions.

Nonetheless, there is a sense within the City that the current state of broadband connectivity does not reflect Cambridge's ideals of itself as a cutting-edge place that can reliably attract and retain the kinds of businesses, entrepreneurs, and residents who will ensure the City's competitiveness, affordability and attractiveness throughout the 21st century. In particular, Cambridge exhibits a very real digital divide between wealthier residents and institutions who can afford to pay a higher premium for best-in-class connectivity, and other parts of the city that lack affordable yet fast connectivity targeted to ordinary residents and small businesses. In Cambridge, those who want the fastest service can get it – for a price. The cost of these services imposes a hardship on less-affluent Cambridge residents.

A significant source for what Cambridge finds lacking in its broadband choices is the lack of choices. There is very limited competition: 83% of home broadband customers get service through Comcast. A broadband market so heavily dominated by a single national provider offering levels of service similar to many other markets does not advance the Task Force's goals around local control or excellence. This is not to say that the broadband offered in Cambridge currently is necessarily unsatisfactory to everyone, only that it is not especially innovative or exceptional. Cambridge aspires to lead the pack, not be a member of it.

Cambridge also faces significant challenges in developing a best-in-class solution. The City has limited experience providing broadband service or operating a large, distributed fiber network that could provide service to residents. It has limited capacity for taking on such duties under its current organizational structures. Although the level of broadband adoption as well as public outreach and survey data collected for this report suggest that there is a demand for better broadband services and more choices among a significant fraction of Cambridge's population, this conclusions about potential subscription levels for a new market entry from this type of data are necessarily preliminary. Though we would expect no shortage of interest, at this early stage Cambridge has not yet explored who might be willing to partner with the City in building out, running or delivering new services over new network facilities.

The case studies cited in this report provide key lessons for a successful network buildout. Successful vague term. networks have a few things in common. First, they partner with an experienced market participant or Does it exclude develop experience themselves over time. This provides technical and operational know-how. Second a they build only what they can afford. Recognizing that the process to a comprehensive solution is a straightforward marathon, not a sprint, many successful endeavors have used a staged approach to building or expanding contract with a municipal fiber network where they limit financial and operational exposure by expanding methodically, or they partner with an experienced third party. Third, successful networks amass experience and success on a smaller scale and thus achieve crucial buy-in from stakeholders for further expansion. This allows them to solve practical problems and absorb growing pains. Problems are smaller with a smaller network and are therefore more manageable.



?

With all the above in mind, Tilson recommends that Cambridge target building a limited, but expandable, dark fiber network and seek a partner or partners to manage and operate it. The general idea is to work with this partner on the initial project, but keep the City's options open regarding further expansion. We believe that the City should use an initial project to generate Cambridge-specific data on questions such as these, information it can use to make decisions about whether or how it should expand its development of broadband infrastructure and services further:

- If the City were to build a fiber network for use beyond its internal communications, what terms are potential network managers or operators prepared to offer the City to operate or manage the City's fiber?
- What public benefits are potential service providers prepared to offer in exchange for use of Cityfunded fiber, including in areas such as reduced-cost service to residents, businesses, and institutions, co-investment or other investments to expand the network beyond the City's investments?
- What level of City investment is likely to be required to extend gigabit fiber to all Cambridge premises, vs. investment generated by private entities in response to City investments?
- What level of demand is generated by users in areas of Cambridge that gain access to service delivered over a gigabit fiber?
- If the City were to expand access to dark fiber and/or fiber lit services, what additional network expansion or innovative services would be stimulated from private service providers, including from wireless broadband providers?
- What Cambridge institutions and businesses would be willing to share financially in the expansion of City fiber network in return for dedicated capacity on the resulting network?
- What alternative construction methods are vendors prepared to offer to address special construction challenges, such as the cost of underground construction?

It is vital to keep the network as flexible as possible in the early stages so as not to preclude future options, including further expansion of this initial network by the City. For example, the City would probably want to design the network to be capable of serving as a backbone segment for a potential citywide network, but also directly serving some targeted populations as well as premises passed.

This initial network should be thought of as an opportunity for the City to gain key experience and develop key supporting relationships before fully committing to a larger entrance into the broadband space. Cambridge should keep investment in the network small enough so that the project not recouping its costs would be tolerable. If reduced-cost service is not otherwise part of a partnership agreement, the City should examine an aggregated purchase of broadband service on the network that it can then deliver at a discounted rate to disadvantaged citizens. By including private partners, Cambridge will greatly limit its exposure to operating and execution risks.

As Cambridge gains experience in broadband, it should carefully track the market's response. Learning the location and price tolerances of potential customers will provide valuable input into network expansion planning. Also, incumbent operators will likely adjust their pricing structures in an attempt to forestall further development of the municipal network, by taking advantage of their largely sunk capital costs to offer discounts on existing prices.

Finally, underground portions of all three proposed build options comprise a very high amount of the total cost. The City would do well to decrease uncertainty around underground construction costs within City limits. Of particular note would be determining parameters around which the City could use existing



conduit, including legal implications and available conduit paths. Tilson also recommends that Cambridge explore other potentially acceptable construction standards that would lower these costs.

By embarking on a carefully planned, staged approach, Cambridge maximizes the likelihood of success in achieving its broadband goals and positioning itself as a world-class, forward-looking city that offers residents, would-be residents, and entrepreneurs a premier place to live, work, and play.





15. Next Steps

Tilson's analysis assumes that ultimately the City would like to see new City-wide or near City-wide gigabit-capable service from one or more new fiber-based competitors, achieved through some combination of public and private investments. This section provides a roadmap of next steps that the City can take to advance toward this future.

In planning this roadmap, key questions to answer at the outset are:

- Is the City willing to build (or at the very least fund) at least some parts of the network infrastructure required to achieve this objective, and if so,
- Is it important to the City to operate what it builds?

The answers to these questions will determine a significant number of the next steps on the City's roadmap. We assume here that the answer to the first question is "yes": Cambridge is willing to build and/or fund some parts of the required infrastructure. We also assume that operation of City-funded or —constructed fiber infrastructure by the City itself is something the City might consider if it needed to, but that sharing the risks of operating a network by engaging one or more private partners is preferred if terms that help meet the City's goals are achievable.

These assumptions mean that the first key tasks Cambridge must undertake are:

- 1. Developing a more specific scope of the network that the City is willing to build and/or fund
- 2. Seeking private partners

As part of this roadmap, we assume that an initial project would provide dark fiber access, but that dark fiber access alone wouldn't be sufficient to meet the objectives of the City; the City would want to be assured of at least one gigabit fiber-to-the-premise service provider delivering broadband to homes and businesses using the network. Alternatively, Cambridge may elect a more conservative approach if it wanted to reserve the decision about whether to build out or even deliver services itself until after it had gained some experience through the initial construction period. In this mode, the City could get the limited network up and running prior to seeking a private partner to deliver FTTP services over it and expand the network.

If the City were to opt to build a network that it would operate itself, some elements of the resulting roadmap could still be the same. Items 1, 6, and 7 in the below roadmap would be the same even if the City were to develop and operate its own network.

- 1. Develop a specific starting network proposal achieving a limited set of initial objectives, but creating a platform for expansion to meet a broader set of City objectives. A limited network would include either the Targeted or Partial network options described in this report, or might contain elements of either one. We suggest that the scope of the starting network not be larger than can be sustained financially by the City using general tax revenue if necessary, less any firm up-front financial commitments by "anchor users".
 - a. Identify and involve "anchor users" who may be able to make large early commitments and may also at least partially underwrite the costs. These could



include organizations such as the CHA, Leslie University²⁵, other academic institutions, or telecom companies interested extending/deepening their networks in Cambridge. Examples of such telecom companies are dark fiber, oDAS²⁶, or enterprise fiber-based ISPs. This would likely be direct informal outreach supplemented by an RFI.

- b. Develop medium-level cost designs and estimates. Involve potential "anchor users" as partners. Examine the impact of alternative routes parameters/ requirements. Produce scenarios to evaluate the alternatives.
- c. Collect detailed data about conduit availability and the ability to provide mid-segment access along routes where underground facilities are being considered. Reach a legal conclusion about the City's right to utilize third-party conduit for commercial purposes.
- d. Explicitly document City engineering requirements for new underground construction to the extent that existing conduit is not available or feasible. Solicit engineering opinions about alternative methods of underground construction that could meet City needs at a lower cost or provide more flexibility.
- e. If the City chooses to use certain portions of existing City fiber in the new network, it should conduct a detailed inventory of utilization levels of City fiber strands on existing city fiber routes being considered in the starting network scenarios, as well as specific access routes into City buildings that would be required.
- f. Identify a specific acceptable point(s) of interconnection along route for service providers. The point or points would be the location of facilities that can house the network interconnect equipment.
- g. Include in the designs extra capacity to facilitate expansion/extension of the network (e.g. high fiber strand counts and frequent points of access).
- h. Evaluate the estimated total cost against City budget constraints, and re-scope as necessary.
- 2. Prepare for soliciting involvement of private partners in the operation of the starting network and/or developing additional facilities off of it by taking stock of what levels of City involvement are acceptable to the City. These levels can involve either a maximum, driven by the extent to which the City desires to limit its costs or mitigate its risks, or a minimum, driven by the extent to which the City wants to ensure a degree of involvement and control.
 - a. capital spending
 - b. operating expense
 - c. operating involvement
 - d. any minimum revenue requirement that needs to be derived
- 3. Conduct an RFP-type process for the various portions of network operation and management that the City may wish to outsource:
 - a. Network construction
 - b. Dark fiber network operator
 - c. Lit services operator

²⁶ Outdoor Distributed Antenna System, a network of spaced-apart antennae connected to a common transmitter used to enhance cellular coverage in a high-density environment.



²⁵ Leslie University is named in this list due to comments provided by University representatives at the second outreach forum explaining that the University had examined sites within Cambridge for possible expansion, but in some cases limited options for connecting these sites to other Leslie buildings had constrained these expansion options.

- These may be conducted at the same time, and the City may or may not allow or encourage the same company to manage both dark fiber and lit service.
- 4. The City will need to begin the process of finding an operating partner in accordance with the network design and goals identified in step 1 above. It should develop and begin implementing an RFP process to solicit an anchor FTTP provider(s) and ultimately to enter into an agreement with terms including:
 - a. Additional private investment/build-out beyond what the City is providing
 - b. Operational responsibilities
 - c. Cost and revenue sharing arrangement
 - d. Speed and other service quality commitments
 - e. Price parameters for services offered
 - f. Open access requirements, if any
 - g. Upgrade requirements
 - h. Length of the commitment/termination
- 5. Detailed engineering with input from operating partner and FTTP provider, if applicable
- 6. Construction RFP

If the City does not receive responses to its RFP that satisfactorily address its goals for the expansion of infrastructure throughout the City and the delivery of improved services, then the City can re-assess the extent of the network it is planning to build and re-scope and re-issue the RFP, or re-consider delivering service through a city-operated department. It seems unlikely, however that a community like Cambridge would not receive any suitable responses. More likely than no suitable responses would be responses that omit building out to all desired locations or otherwise do not meet all the City's stated goals. Such responses could be addressed by supplementing the City's proposed network build, rather than starting over from scratch.

At the end of these six major steps, each posing its own capital and operational requirements, Cambridge will be poised to begin construction of the first phase of a world-class municipal broadband solution that addresses the Task Force's five goals for improved broadband access. It will likely take the form of a public-private partnership, where the City owns some or all of the infrastructure and its partner or partners operate on that infrastructure. As Cambridge and its partner gain experience and a deeper understanding of the market, the City will have the option to further develop the network. The partnership's experience will prove vital in determining the extent and type of network expansion.



16. Appendix A: Residential Internet Offerings²⁷

Comcast

Xfinity High Speed Internet

Name	Monthly Price/Term	Download/Upload (Mbps)	Other
Economy Plus	\$39.95/None	3/unknown	N/A
Performance Starter	\$49.95/None	6/unknown	N/A
Performance	\$29.99/12 months; \$39.99 thereafter	25/unknown	Includes hotspot access
Performance Pro	\$76.95/None	75/unknown	Includes hotspot access
Internet Plus	\$39.99/12 months; \$49.99 thereafter	25/unknown	Includes hotspots, HBO, and Streampix
Internet Pro Plu w/ X1	\$49.99/12 months; \$59.99 thereafter	75/unknown	Includes hotspots, Streampix, and HBO or Showtime
Blast	\$78.95/None	150/unknown	Includes hotspot access

Bundles

Darraics			
Name	Monthly Price/Term	Download/Upload (Mbps)	Other
X1 Starter Double Play	\$79.99/12 months; \$123.90 thereafter	25/unknown	140 TV channels
X1 Preferred Double Play	\$89.99/12 months; \$123.90 thereafter	75/unknown	220 TV channels incl. Showtime
X1 Starter Triple Play	\$89.99/12 months; \$147.49 thereafter	75/unknown	140 TV channels, unlimited phone, \$100 Visa gift card. Requires 2 year agreement.
HD Preferred Plus Triple Play	\$139.99/12 months; \$190.49 thereafter	150/unknown	230 TV channels, unlimited phone, \$100 Visa gift card, HBO and Starz included. Requires 2 year contract.

Verizon

Internet and Phone

Name	Monthly Price/Term	Download/Upload (Mbps)	Other
High Speed Internet	\$24.99/12 months	Up to 1/0.375	Requires home phone line of additional \$10-20/month
High Speed Internet Advanced	\$34.99/12 months	Up to 7/0.75	Requires home phone line of additional \$10-20/month

Internet, Phone, and TV Bundles

Name	Monthly Price/Term	Download/Upload (Mbps)	Other

 $^{^{27}}$ Pricing across all residential internet service providers were obtained in October 2015 and revisited in February 2016 for accuracy.



Option 1	\$69.99/12 month contract	Up to 1/0.375	Includes 220 DirecTV channels and HD DVR; "Regional Essentials" phone plan
Option 2	\$79.99/12 month contract	Up to 3/0.75	Includes 220 DirecTV channels and HD DVR; "Regional Essentials" phone plan
Option 3	\$94.99/12 month contract	Up to 7/0.75	Includes 240+ DirecTV channels, wifi router, "Freedom Essentials" phone plan

FIOS

1103			
Name	Monthly Price/Term	Upload/Download (Mbps)	Other
Quantum Internet 50	\$44.99/12 months;	50/50	N/A
	\$54.99 thereafter.		
	Requires 2 year contract		
Quantum Internet 100	\$54.99/12 months;	100/100	N/A
	\$64.99 thereafter.		
	Requires 2 year contract		
Quantum Internet 150	\$64.99/12 months;	150/150	N/A
	\$74.99 thereafter.		
	Requires 2 year contract		
Quantum Internet 300	\$164.99/12 months;	300/300	N/A
	\$174.99 thereafter.		
	Requires 2 year contract		

FIOS Bundles

Name	Monthly Price/Term	Upload/Download (Mbps)	Other
FIOS Double Play – 25/25	\$79.99/24 months; \$150 installation	25/25	Includes regional calling
FIOS Double Play – 50/50	\$89.99/24 months; \$150 installation	50/50	Includes regional calling
FIOS Double Play – 75/75	\$99.99/24 months; \$150 installation	75/75	Includes regional calling

netBlazr

Name	Monthly Price/Term	Upload/Download (Mbps)	Other
Standard	\$39.95; \$199 installation	Up to 15/15	N/A
Premium	\$69.95; \$199 installation	Up to 35/35	N/A



17. Appendix B: Residential Voice Offerings²⁸

Comcast

Name	Monthly Price/Term	Activation Fee	Other
Xfinity Voice Unlimited	\$29.99/6 months; \$44.95	\$29.95	Unlimited nationwide
	thereafter		calling
Xfinity Voice Local with	\$34.95/None	N/A	\$0.05/min for long
More			distance

Verizon

Name	Monthly Price/Term	Activation Fee	Other
Freedom Essentials	\$63.99	None	Unlimited nationwide
			calling



²⁸ Pricing across both residential voice providers were obtained in October 2015 and revisited in February 2016 for accuracy.



18. Appendix C: Wireless Voice Offerings (Postpaid Subscribers)²⁹

Verizon Wireless

Name	Monthly Price	Includes	Add'l Lines
Small	\$50	1GB for 1 smartphone; unlimited talk/text	\$20 each
Medium	\$65	3GB for 1 smartphone; unlimited talk/text	\$20 each
Large	\$80	6GB for 1 smartphone; unlimited talk/text	\$20 each
XL	\$100	12GB for 1 smartphone; unlimited talk/text	\$20 each
XXL	\$120	18GB for 1 smartphone; unlimited talk/text	\$20

AT&T Wireless

Name	Monthly Price	Includes
300 MB	\$45 w/ AT&T Next	300 MB; unlimited talk/text
	\$60 w/ 2 year contract	
2 GB	\$55 w/ AT&T Next	2 GB; unlimited talk/text
	\$70 w/ 2 year contract	
5 GB	\$75 w/ AT&T Next	5 GB; unlimited talk/text
	\$90 w/ 2 year contract	
10 GB	\$115 w/ AT&T Next	10 GB; unlimited talk/text
	\$140 w/ 2 year contract	
20 GB	\$155 w/ AT&T Next	20 GB; unlimited talk/text
	\$180 w/ 2 year contract	
25 GB	\$200 w/ AT&T Next	25 GB; unlimited talk/text
	\$215 w/ 2 year contract	
30 GB	\$240 w/ AT&T Next	30 GB; unlimited talk/text
	\$265 w/ 2 year contract	
40 GB	\$315 w/ AT&T Next	40 GB; unlimited talk/text
	\$340 w/ 2 year contract	
50 GB	\$390 w/ AT&T Next	50 GB; unlimited talk/text
	\$415 w/ 2 year contract	

T-Mobile

T-Mobile offers the Simple Choice plan. All variants include unlimited calls and texts to North American numbers and free data roaming in Canada and Mexico. Data usage over the purchased allotment is unlimited but throttled. Additional lines are \$30 for the first and \$10 each after that. All data plans include unlimited free video streaming from HBO and Netflix.

Name	Monthly Price
2 GB	\$50
6 GB	\$65
10 GB	\$80
Unlimited	\$95

²⁹ Pricing across all wireless voice providers were obtained in October 2015 and revisited in February 2016 for accuracy.



Sprint
Sprint requires a 24 month agreement on all plans.

Name	Monthly Price	Includes
XS	\$65 with 2 yr contract;	1 GB; unlimited talk/text
	\$50 with lease	and 2G data
S	\$75 with 2 yr contract;	3 GB; unlimited talk/text
	\$50 with lease	and 2G data
M	\$90 with 2 yr contract;	6 GB; unlimited talk/text
	\$65 with lease	and 2G data
L	\$105 with 2 yr contract;	12 GB; unlimited talk/text
	\$80 with lease	and 2G data
XL	\$125 with 2 yr contract;	24 GB; unlimited talk/text
	\$100 with lease	and 2G data
XXL	\$145 with 2 yr contract;	40 GB; unlimited talk/text
	\$120 with lease	and 2G data
Unlimited	\$100 with 2 yr contract;	Unlimited talk/text and
	\$100 with lease	high speed data.



19. Appendix D: Live Video Broadcast Service Offerings³⁰

Comcast Xfinity

Name	Monthly Price (Promo/After)	Includes
Digital Starter	\$49.99/\$69.95	140 channels
Digital Preferred	\$59.99/\$87.90	220 channels
Digital Premier	\$69.99/\$138.90	260+ channels incl TMC,
		HBO, Cinemax, etc.

DISH Network

Name	Monthly Price	Includes
	(Promo/After)	
Smart Pack	\$19.99/\$34.99	55 channels
America's Top 120	\$29.99/\$59.99	190 channels
America's Top 120+	\$34.99/\$64.99	190 channels plus sports
America's Top 200	\$39.99/\$74.99	240 channels
America's Top 250	\$39.99/\$84.99	290 channels

DISH Network also offers two year contracts for the Top 120, Top 200, and Top 250 plans at \$49.99, \$64.99, and \$74.99 per month, respectively.

DirecTV

Name	Monthly Price	Includes
	(Promo/After)	
Select	\$19.99/\$299	145 channels
Entertainment	\$24.99/\$34.99	150 channels
Choice	\$29.99/\$39.99	175 channels
Xtra	\$34.99/\$44.99	220 channels
Ultimate	\$39.99/\$49.99	240 channels
Premier	\$89.99/\$99.99	315 channels

 $^{^{30}}$ Pricing across all video providers were obtained in October 2015 and revisited in February 2016 for accuracy.



20. Appendix E: Small Business Internet Offerings³¹

Comcast Business

Name	Monthly Price	Download/Upload (Mbps)	Other
Starter	\$69.95; \$89.90 with phone service	16/3	1 yr contract
Deluxe 25	\$99.95; \$99.90 with phone service	25/10	1 yr contract
Deluxe 50	\$109.95; \$119.90 with phone service	50/10	1 yr contract
Deluxe 75	\$149.95; \$139.90 with phone service	75/15	1 yr contract
Deluxe 100	\$199.95; \$179.90 with phone service	100/20	1 yr contract
Deluxe 150	\$249.95; \$209.90 with phone service	150/20	1 yr contract

Verizon DSL

Name	Monthly Price	Download/Upload (Mbps)	Other
Starter	\$29.99; \$64.99 with	1/0.375	2 yr contract; \$49.99
	phone service		installation
Quick	\$37.99; \$74.99 with	3/0.75	2 yr contract; \$49.99
	phone service		installation
Fast	\$54.99; \$74.99 with	5/0.75	2 yr contract; \$49.99
	phone service		installation
Faster	\$74.99 with or without	7/0.75	2 yr contract; \$49.99
	phone service		installation
Fastest	\$84.99; \$74.99 with	15/1	2 yr contract; \$49.99
	phone service		installation

Verizon FIOS

Name	Monthly Price/Term	Download/Upload (Mbps)	Other
FiOS Internet 25	\$64.99/24 months	25/25	2 yr contract
FiOS Internet 50	\$89.99/24 months	50/50	2 yr contract
FiOS Internet 75	\$114.99/24 months	75/75	2 yr contract
FiOS Internet 150	\$184.99/24 months	150/150	2 yr contract
FiOS Internet 300	\$254.99/24 months	300/300	2 yr contract
FiOS Internet 500	\$359.99/24 months	500/500	2 yr contract

In addition, most FiOS plans are available with two bundled phone lines for \$30-35/month extra.

RCN Business

Name	Monthly Price With/Without Contract	Download/Upload (Mbps)	Other
25	\$45/80 \$89.99/139.98 with phone	25/5	1-3 yr contract
50	\$90/100 \$99.99/159.98 with phone	50/10	1-3 yr contract
75	\$115/160	75/15	1-3 yr contract

³¹ Pricing across all small business internet providers were obtained in October 2015 and revisited in February 2016 for accuracy.



	\$109.99/219.98 with phone		
110	\$155/175	150/15	1-3 yr contract
	\$119.99/219.98 with phone		

netBlazr

Name	Monthly Price	Download/Upload (Mbps)	Other
Internet	\$99.95	50/50	No contracts. Wireless
Service			provider. Up to
			1TB/month data transfer.

MegaPath

MegaPath offers many DSL-based plans with download speeds ranging from 1.5-6Mbps and upload speeds ranging from 384-768kbps. Depending on the selected contract term of 12-36 months, monthly prices range from \$59 to \$95 with installation fees of up to \$349.



21. Appendix F: Enterprise and Large Business Offerings³²

Enterprise-class services consist of services provided with a committed throughput rate and are designed to be used at or near that rate most of the time.

netBlazr

Name	Monthly Price	Download/Upload (Mbps)
10	\$299.95	10/10
20	\$599.95	20/20
50	\$1249.95	50/50
100	\$1499.95	100/100
200	\$2199.95	200/200
250	\$2499.95	250/250
300	\$2699.95	300/300
500	\$2999.95	500/500
1000	\$4499.95	1000/1000

Wicked Bandwidth

Name	Monthly Price With/Without Contract	Download/Upload (Mbps)	Other
10	\$450	10/10	3 yr contract; No installation fee
50	\$750	50/50	3 yr contract; \$1000 installation fee
100	\$1050	100/100	3 yr contract; \$1000 installation fee
500	\$1350	500/500	3 yr contract; \$1000 installation fee
1000	\$2000	1000/1000	3 yr contract; \$1000 installation fee

XO Communications

Name	Monthly Price With/Without Contract	Download/Upload (Mbps)	Other
1.5	\$447	1.5/0.375	3 yr contract
10	\$971	10/10	3 yr contract
50	\$1404	50/50	3 yr contract
100	\$2128	100/100	3 yr contract

³² Pricing across all enterprise and large business providers were obtained in October 2015 and revisited in February 2016 for accuracy.



Cambridge, Massachusetts Broadband Study

22. Appendix G: Outreach Session #1 Issues & Recommendations

Affordability

- Providing access for:
 - Low-income students
 - Small investment, big return
 - Low-income residents
 - Low-income senior citizens
 - Public housing residents
- Lower prices, higher speeds
 - Lack of competition and value today
- Free internet structure
 - Public → City provided service
 - Private → Comcast enhances "hot-spots" quality
 - o Indispensable
 - o Internet is necessary to function in today's environment
- Comcast "Internet Essentials" program is not working
 - o There are too many barriers in place

Competition & Choice

- Fiber network needed
- Need a greater choice of internet service providers
- Wi-Fi City-wide
- Include wireless data as competitors
- Municipal system vs. competition
- Public-private partnership
- Internet service is a basic need today

Local Control

- Equity
 - o Broadband is essential to everyone and should be available to all households
- Autonomy
 - Cambridge should not be reliant on "outsiders" whose motivation is profits rather than public good
- Public Policy
 - To address equity and autonomy issues, the City should own and manage its own broadband network
 - The City should exert greater regulatory control over other providers
 - Emergency connectivity
 - Internet access for all

Innovation & Excellence

- Innovation
 - WISP Network
 - City could potentially do what NetBlazr is doing
 - Spectrum availability and the rights for the City to utilize it



• Excellence

- o High Speeds + 100% Reliability + Great Customer Service = Excellence
- o "Go Big"
 - Deploy a fiber network to avoid only marginally improving the issue
 - Aiming for capability that will be good for the long run
 - 1 Gigabyte speeds to homes is now normal
- o 1 Gig to homes and a backbone that can support the traffic





23. Appendix H: Outreach Session #1 Voting Results

Issues consolidated with multi-voting structure. Each participant was given three (3) dots, each representing a vote.

Voter Classifications:

- •live in Cambridge
- manage a business in Cambridge
- deliver public or nonprofit services in Cambridge

Issue Category	Affinity Group Recommendation	Votes
Local Control	The City should own and manage its own broadband network to address equity and autonomy issues	22 (21 Green, 1 Red)
Innovation & Excellence	"Go Big" - High Speeds + 100% Reliability + Great Customer Service = Excellence. Deploy a fiber network to avoid only marginally improving the issue by providing high speeds to residents that will be sustainable in the long-term	16 (14 Green, 1 Red, 1 Blue)
Affordability	Provide access to low-income students, low-income senior citizens, low income residents, and public housing residents	13 (All Green)
Affordability	Providing access and equity, including price, availability, wireless availability, and a free tier of service	12 (11 Green, 1 Red)
Competition & Choice	Need a greater choice of internet service providers	9 (8 Green, 1 Blue)
Competition & Choice	Fiber network needed	4 (All Green)
Affordability	Free Internet structure	2 (Both Green)
Competition & Choice	Wi-Fi City-wide	2 (Both Green)



24. Appendix I: Outreach Session 2

How Better Broadband across Cambridge Supports my Organization (Outreach Session #2)

Group 1

- Faster connection supporting start-ups. Great connections are not a concern in conducting business.
- Expense for Comcast or the like are too expensive
- Poor symmetric service options
- Poor fiber options between campus locations (Lesley University)
 - Limiting Cambridge expansion
- Opportunities to collaborate with K-12 schools
- Training in maker spaces "frictionless"
- City of Cambridge is a technology ideas leader practice what you preach
- Digital divide for students access to online content, bus schedule, etc.
- General affordability issues
- Big issues digging up streets fiber diversity even for big companies
- More marketable properties for landlords
- Really great infrastructure without multiple excavations
- Conduit infrastructure too expensive for individual users
- Redundant connections
 - Route diversity
 - Carrier diversity
- Ability to access cloud-based apps at home, work, and coffee shops
- Ability to be a smart City sensors
- More options for video origination throughout City
- Support student learning
- Better informing of the community
- Economic development selling point
- More alternatives to students
- Supporting innovators
 - Growing local economy
 - Solving global problems
- Remaining competitive as innovation economy
- More opportunity for those currently on the wrong side of the digital divide
- Ability for students to do homework at home

Group 2

- Business model depends on users having high quality, affordable broadband
- Need better service from current providers for multiple locations in Cambridge
- Affordable fiber for small business and non-profits
- The number of ISP's is not the problem, it's cost
- Hi-technology business employers expect quality internet
- Broadband internet helps quality of life
- ALL parts of Cambridge need high quality as businesses grow and expand
- Better price/performance
- Robust networks



What Is/Isn't the Problem Exercise

Group 1

Broadband to my Organization			
Is The Problem	Is not the Problem		
Only copper networks in some areas	Some areas have fiber networks		
Number of devices and diversity of services	Metro A Loop that connects to Summer Street		
Summer Street vulnerability			
Upload ability for creative digital media			

Broadband Across the City		
Is The Problem	Is not the Problem	
Highest residential tiers must buy Comcast TV	Comcast raising speeds without raising prices	
Limited time Comcast discounts	City, Google & M.I.T. collaboration on Kendall Square Wi-Fi project	
Limited access to Verizon FiOS	Harvard Square Wi-Fi project has a supporting coalition	
Lost opportunities when digging up streets	Initial capital cost of new networks	
Distributing broadband inside CHA buildings	High demand for great broadband	
Dedicated support (long-term) for new City		
projects		
Affordable access at housing authority and Wi-Fi		
in the squares		
Poorly executed Central square Wi-Fi		
Public spaces Wi-Fi		

Group 2

Broadband to my Organization		
Is The Problem	Is not the Problem	
New construction	Use of City conduit (if available)	
Building codes and landlords need to require fiber		
into units		

Broadband Across the City			
Is The Problem	Is not the Problem		
Broadband internet not a public utility like electric	Basic access		
and water			
Uneven levels available	Working with the City		
If it's not fiber, it's not sufficient			
Can't always get what's needed			
Lack of dedicated fibers between buildings			

Blog Post from the Future Exercise

Group 1



- City talked to carriers and business partners and found out what they wouldn't do
- Pooling of resources
 - City
 - University
 - Large businesses
- Decided appropriate role for the City
- Broadband internet access regardless of ability to pay
- Students have better, more equal opportunity
- No more snow days
- Higher education opportunities at home
- Access to better tutoring or specialists
- All student content always available
- Better employee recruitment
- "Work anywhere" more possible
- Trained parents as well as students
- Decided this was infrastructure with limited private business case
- Wireless devices have gotten faster
- Better tools
- Better chargers
- No buffering
- Great Wi-Fi ubiquitous
- Gigabyte broadband on municipality not as "Welcome to Cambridge"
 - Local information utility
 - Resource for City
- Kids can do homework at home
- Free internet like free school lunch program
- We made a comprehensive plan
- Plan with multiple services
- Schools, universities, service providers, and businesses were involved
- Started small, but grew
- Hired team of people to cover different services
- Made a compelling business case to carriers/business partners
- Provided a base tier, and additional tiers
- Spent time talking to people on wrong side of digital divide
- City created fiber mandate and vision

Group 2

- Competitive pricing has lowered costs to residents
- Capital costs recouped over decades
- Cambridge becomes an even more attractive place for residents and businesses
- Greater use of "the cloud"
- Students are happier and more productive
- Attracted smaller ISP's
- High quality video streaming
- More reliable
- Public utility City-owned conduit



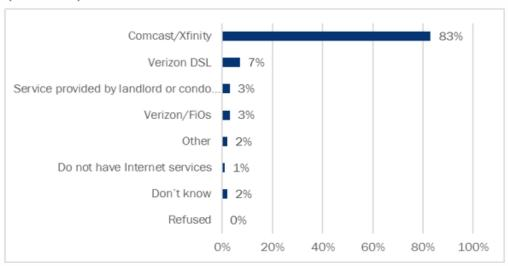
- Large capacity conduits
- Public Wi-Fi across the City
- Leased ONT's
- New developers must connect into City network



25. Appendix J: Opinion Dynamics Survey Results

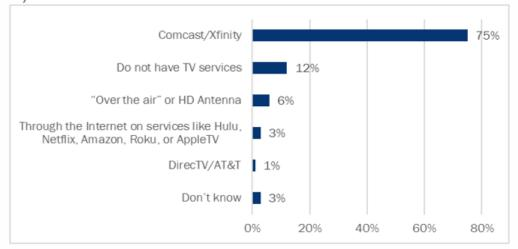
Primary Internet Service Provider

What is the name of the *primary* provider of Internet services for your home? (n = 403)



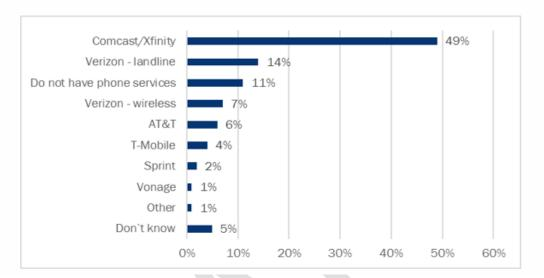
Primary TV Service Provider

What is the name of the *primary* provider of TV services for your home? (n = 403)



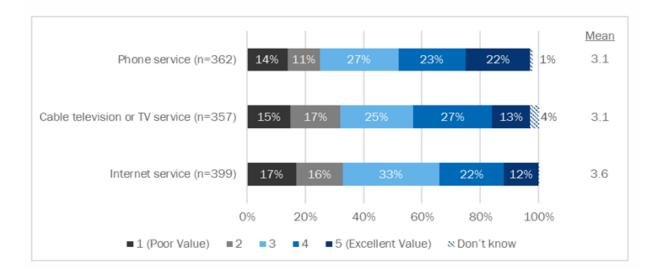
Primary Phone Service Provider

And, what is the name of the *primary* provider of phone services for your home? (n = 403)



Value of Internet, TV and Phone Services

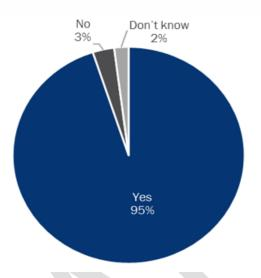
On a scale of 1 to 5, where 1 means a *poor value*, and 5 means an excellent value, how would you rate each of the following services:





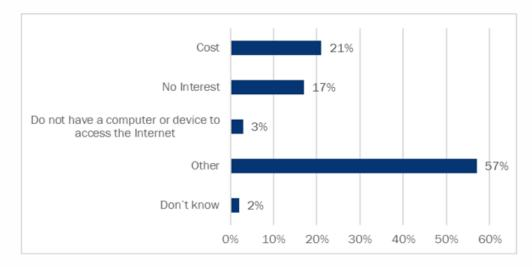
Internet Access At Home

Do you have access to the Internet at home—excluding access through a mobile cellular device? (n = 403)



Reasons Participant Does Not Have Internet Access

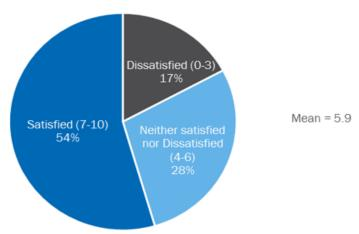
What is the primary reason you don't have Internet access at home excluding access through a mobile cellular device? (n=11)





Satisfaction with Quality of Internet Service

On a scale of 0 to 10, where 0 means totally dissatisfied, 5 means neither satisfied nor dissatisfied and 10 means totally satisfied, how would you rate your level of satisfaction with the overall quality of your Internet service at home? (n=382)

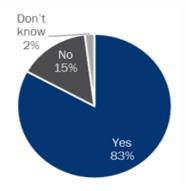


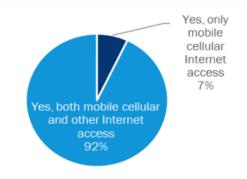
Internet Access Through a Mobile Cellular Device

Do you, or any member of your household, have access to the Internet through a mobile cellular device? (n=390)



[Of 323 "Yes" responses] Do you or a household member have only mobile cellular access to the Internet, or are there also *other* ways to access the Internet at home?

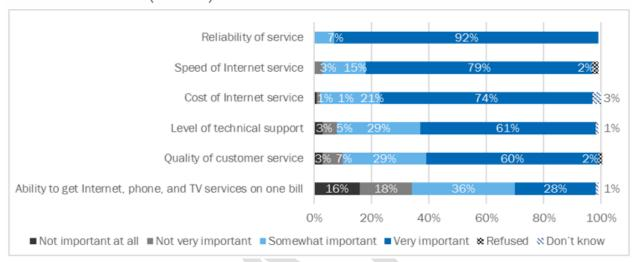






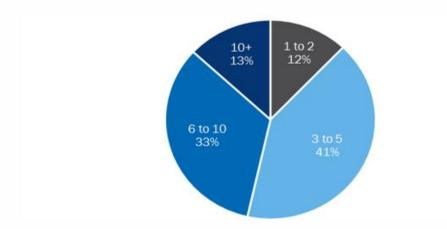
Important Attributes of Internet Service

Tell me whether you consider an attribute to be very important, somewhat important, not very important or not important at all in your evaluation of Internet service. (n=403)



Number of Devices on Home Internet Network

All together, about how many devices do you use in your home that can connect to your home's Internet network? (n=382)



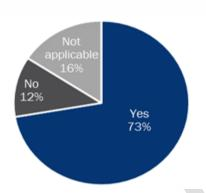


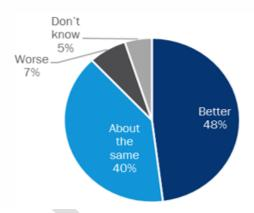
Internet Access at Work

Do you also have access to the Internet at work? (n=382)



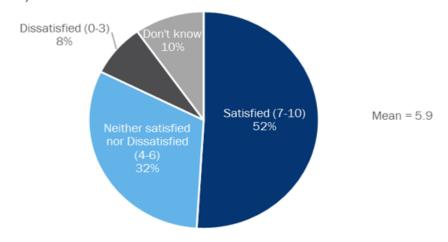
[Of 277 "Yes" responses] In general, would you say the quality of your Internet service at work is better, worse or about the same as your home Internet service?





Satisfaction with City of Cambridge Public Wi-Fi

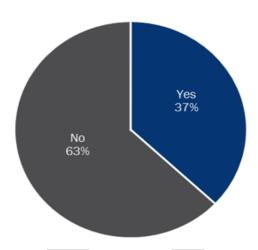
On a scale of 0 to 10, where 0 means totally dissatisfied, 5 means neither satisfied nor dissatisfied and 10 means totally satisfied, how would you rate your level of satisfaction with the overall quality of the City's public Wi-Fi system? (n=174)





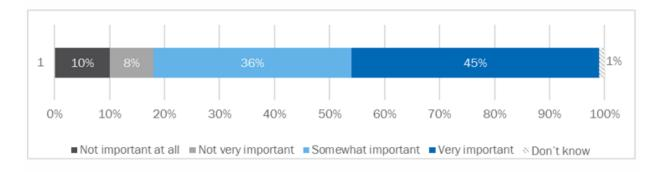
Public Internet Service Use

Have you ever used public Internet services—like computers at the Cambridge Public Library? (n=403)



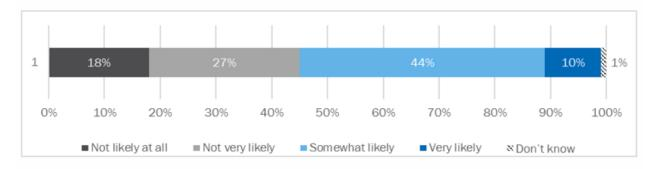
Importance of Quality Home Internet When Moving

If you were moving, how important would the quality of home Internet service be in your decision of which house, apartment or condominium to live in—very important, somewhat important, not very important or not important at all? (n=403)



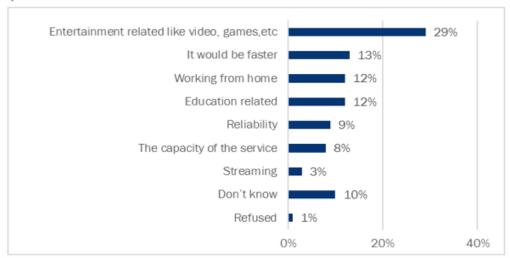
Likelihood to Pay More for Faster Internet

How likely would you be to pay more to get much faster Internet service than is currently available to Cambridge homes: very likely, somewhat likely, not very likely, or not likely at all? (n=403)



Biggest Benefit for Faster Internet Service

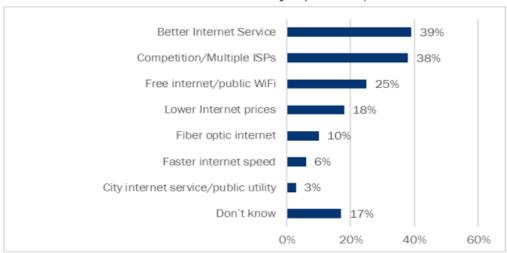
Assuming you had access to much faster Internet service in your home, what do you think would be the single biggest benefit of that faster service? (n=403)





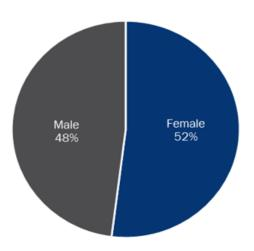
Most Important Improvements to Cambridge Internet Services

If you were speaking directly to the leaders of city government here in Cambridge, what are the two or three issues you would recommend to improve overall Internet services in the city? (n=403)



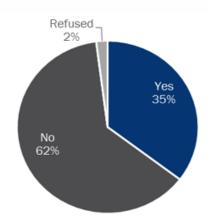
Gender of Survey Participants

(n=403)



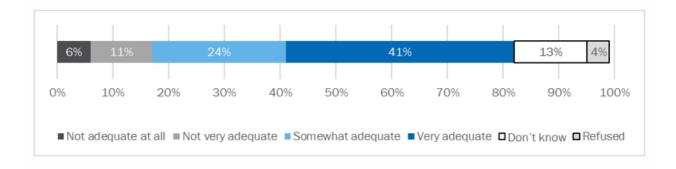
Children Under the Age of 18

Are there any children under the age of 18 living in your household? (n=403)



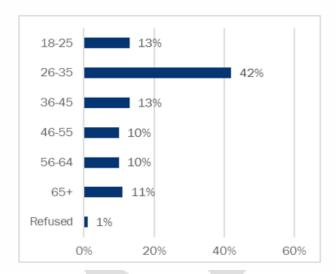
Adequacy of Home-Based Internet for Children's Homework

How adequate is your home-based Internet service in meeting your children's homework requirements: very adequate, somewhat adequate, not very adequate or not adequate at all? (n=142)



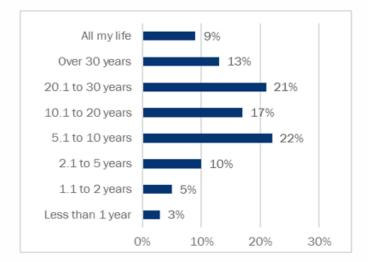
Age of Survey Participant

In which of the following categories is your age? (n=403)



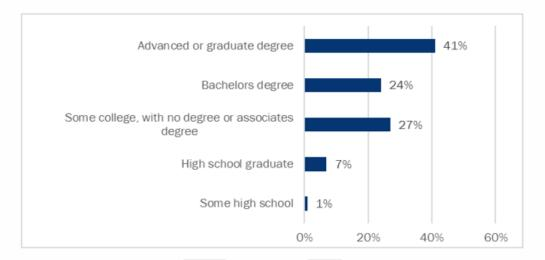
Years Living in Cambridge

How many years have you lived in Cambridge? (n=403)



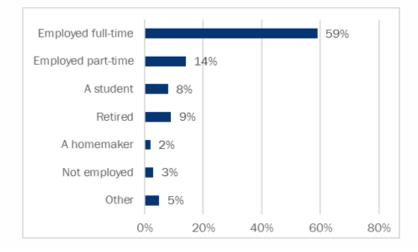
Educational Attainment

Please tell me which best describes the level of education you have completed. (n=403)



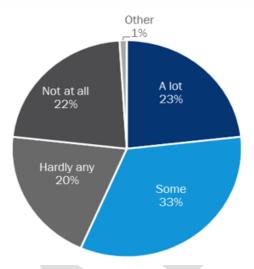
Employment Status

Please tell me which of the following best describes your current employment status. (n=403)



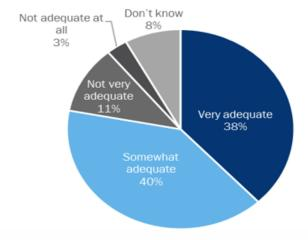
Frequency of Working from Home

How frequently would you say you work from home: A lot, some, hardly any, not at all? (n=292)



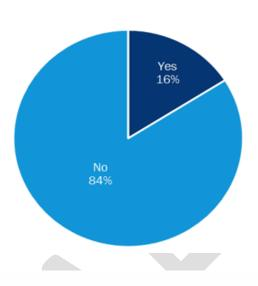
Adequacy of Home-Based Internet for Working from Home

How adequate is your home-based Internet service to meet the needs of the work you do at home: very adequate, somewhat adequate, not very adequate or not adequate at all? (n=292)



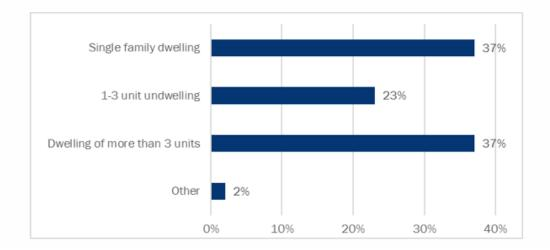
Operate a Business from Home

Do you operate a business from your home? (n=292)



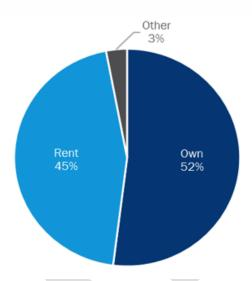
Home Type

Which of the following best describes your home? (n=403)



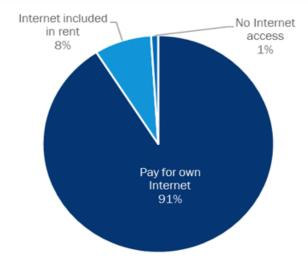
Rent or Own

Do you own or rent your home? (n=403)



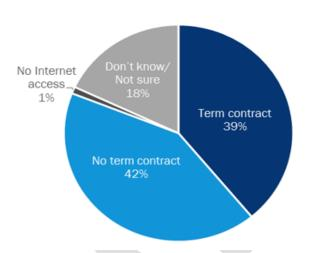
Internet Services Included In Rent

Do you pay for your own Internet services, or are they included in your rent? (n=180)



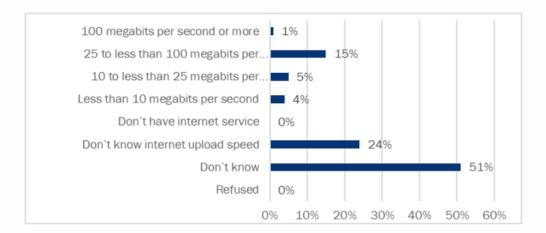
Term Contract With Service Provider

Are you currently in a term contract with your Internet service provider? (n=403)



Speed of Home-based Internet

If you know, please estimate for me the download speed of your homebased Internet? (n=400)





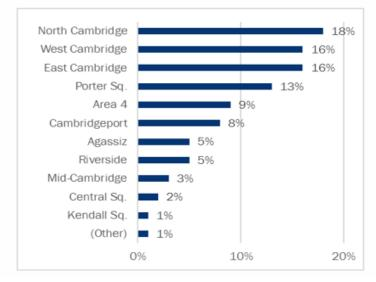
Monthly Payment for Internet, TV and Home Phone

If you know, please estimate about how much you pay each month on TV, Internet and primary home phone service combined. (n=327)



Neighborhood of Residence

Which one of the following best describes the neighborhood of Cambridge you live in? (n=403)



Household Income

Would you please tell me in which of the following categories I read is your total household income—that is, of everyone living in your household?

(n=403)

